COMPONENTS THE FUTURE OF FRAMING

April 2008

www.sbcmag.info

Industry Research & Testing





SBCRI Steering Committee Priorities SBCRI: A Whole New Bag of Tricks Understanding the Flow of Loads ...and much more!

CHANGE SERVICE REQUESTED

PRSRT STD U.S. Postage **PAID** Madison, WI Permit No. 2223

SBC Magazine • 6300 Enterprise Lane • Suite 200 • Madison, WI 53719

READY TO HEAR SOME GOOD NEWS AT LAST? LISTEN TO OUR CUSTOMERS.



us to gain market share and increase productivity in a shrinking market, and we believe that it will make us stronger when the market returns."

Tom Hollinshed ComTech

Let us show you how the Federal Stimulus Package can help you defray the costs of upgrading your equipment: www.mii.com/automationcells



with Greg Griggs (left) Stock Building Supply



No cost and online training makes MiTek software an even more powerful, cost-effective tool for your business: www.mii.com/plantsoftware



It's no secret that market conditions are tough, but that doesn't mean your only option is to wait for the storm to blow over. Instead, put to work what so many MiTek customers already know: Whether it's automated component fabrication equipment, integrated software, professional engineering services, or connector and bracing products, MiTek makes the tools you can trust to help you move from surviving - to thriving — in this challenging economic climate. **1-800-325-8075 www.mii.com**



"On The engineering side, MiTek has improved our business. It's definitely a partnership. Whenever we've needed MiTek's involvement, they have been there 100%."

Truss Tech, Inc.

What can MiTek Engineering do to help build your business success? Find out: www.mii.com/engineeringservices



HOLTEC CROSSCUT SYSTEMS

SPEED or ACCURACY?

A HOLTEC DOESN'T COMPROMISE EITHER

Selecut[®]

Transcut[®] II Station

\$21,999

INLINE PACKAGE

Transcut[®] II Portable

SYSTEM

\$6.90

With other package crosscut systems, cut speed has to be significantly slower to achieve nominal accuracy. Only HOLTEC systems* offer a 55-second cut with a precision of +/- 1mm (.040").

> To have a successful crosscutting operation you need both. And only HOLTEC delivers both in one system.

Others can take up to two minutes per cut to achieve their nominal accuracy; HOLTEC systems deliver a precision of +/- 1mm (.040") in less than 55 seconds.*

So when your goal is to increase your production, maximize your profits and minimize your costs, depend on HOLTEC. Our systems are up to 100% faster than others and the choice of more than 6,000 companies worldwide, including 1,400 in the U.S. and Canada.

Companies that don't compromise their production depend on a supplier that doesn't compromise its performance.

- With a precision of ±1mm (.040")*, the Autocut[®] system processes the entire unit of lumber and automatically brings it to a
- discharge position. The Autocut® is also available with our hydraulically operated Inline Package
- Squeezing System. Using a fixed-frame assembly with a moveable cutting platform, the flexible
- Selecut[®] meets your production needs in a limited space. The affordable HOLTEC Transcut® II
- Station will cleanly cut through a package of hard or softwood lumber in about a minute.
 - The versatile Transcut® II Portable saw is designed to lower your cutting costs in light production environments

If you're ready to invest in a Package Crosscut Saw that increases your production, maximizes your profits and minimizes your costs, call us. We'll send you an information package that includes a DVD of our systems in operation. Or visit our website at www.holtecusa.com and download your information package directly.



For reader service, go to www.sbcmag.info/holtec.htm



30

SBCRI: A Whole New Bag of Tricks by Molly E. Butz & Kirk Grundahl

The vast resources of SBCRI have the ability to give us more answers than ever before about the nature of structural performance.

38

Reduce Risk and Increase Revenue: Wall Panel Plant Personnel Hiring & Training (Part 3 of 6) by Jim Boyle

Part 3 in this series discusses best practices to help ensure you are effective throughout the hiring and training process.

by Emily Patterson Why plant tours are a great way to get your market-

Columns

Editor's Message • SBCRI: The Possibilities Are Limitless Publisher's Message • On the Right Side of Change Technical Q&A • Installation of Insulation in Wood & Steel Truss Fire Endurance Assemblies Safety Scene • Handle with Care: HazCom & Material Safety Data She

BCMC & Your Business Plan • The Industry's Launch Pad for New Pro WTCA Update • Benefit from Questioning the Value of Your Association The Big Picture • SBCRI Steering Committee Priorities: Going with the Flow of Loads



contents

Truss Plant Tour TTWs: The Power of the Plant Tour Field Trip (Part 2 of 3)

place excited to learn more about components.

48

So You Want Your Lumber Green? (Part 2)

by Sean D. Shields

What CMs supplying commercial and residential jobs need to know before going green.

54

11 Questions with Jim James

bv Libbv Maurer Get to know the new leader of ITW Building Components Group.



2008 WTCA Membership Directory

	7
	10
	12
eets	14
oducts	18
n	20
	26

De	partments
Calendar of Events	72
Chapter Corner	74
Industry News & Data	76
Classified Ads	78
Advertiser Index	80
Parting Shots	82

LOOK BEFORE YOU LEAP

For more information about our 2008 Program

Advertisers or advertising in general, visit the

SBC website at www.sbcmag.info or

call 608/310-6706.

These companies provide significant sponsorship of the structural building components industry. Many thanks for their ongoing support!



SBCRI breathes new life into the industry.

hen I entered this industry many years ago, I never imagined that we would be faced with such a revolutionary opportunity. Of course, I'm speaking of the Structural Building Components Research Institute (SBCRI), built in Madison, WI. Though it is not even one year old, the unique capabilities our industry now has because it exists are boundless. It is no doubt a tough time for many component manufacturers (my company included!), but it's also an exciting time for the industry because we're standing on the cusp of learning some critical information about the products we supply every day. I would like to extend a heartfelt thank you to all SBCRI donors who have helped take SBCRI from concept to creation in the last few years.



The unique capabilities our industry now has because SBCRI exists are boundless.

Selfishly, I have some things I hope are tested in SBCRI. This facility exists to benefit the industry, and I encourage all of you to think of the things in your own businesses that would be helpful to have more test data and analysis on. The only limits on the possibilities of SBCRI are our own imaginations.

The industry testing done at SBCRI will be shared with the memberships of WTCA and TPI. The funding of this testing will be jointly provided by these organizations per the Joint Testing Venture Agreement finalized just a few months ago. Over the course of the next several years, TPI and WTCA will invest almost \$2 million in targeted industry testing projects that will benefit our businesses and our products. The financial commitments made by these organizations to SBCRI will provide the industry with the unique opportunity to learn a tremendous amount about building components that has not been an option in the products' sixty years of existence.

If you haven't already, check out more about the facility at www.sbcri.info, and keep checking SBC for continual updates about the testing happening at SBCRI.

On a different topic, our industry has been challenged with record-low housing starts for many months now. As we head into the building season, I hope you find that there is some recovery happening in your market. If this is the case, remember that WTCA is your #1 resource for educational training tools and technical resources. The article on page 20 provides an example of just how many options are avail-Continued on page 8

(Appearing in all 9 issues) A-NU-Prospect* BCMC* **Clark Industries* Commercial Machinery Fabricators*** Eagle Metal Products* Holtec (USA) Corporation* Hundegger USA LC* ITW Building Components Group Inc. - Alpine Engineered Products* ITW Building Components Group Inc. - Intelligent Building Systems* ITW Building Components Group Inc. - Truswal Systems* Klaisler Manufacturing Corp.* The Koskovich Company* Lakeside Trailer Manufacturing* MiTek Industries. Inc.* Monet DeSauw* MSR Lumber Producers Council* Open Joist 2000 Inc.* Panels Plus* Pratt Industries* Qualtim. Inc.* Simpson Strong-Tie Co.* Southern Pine Council* Stiles Machinery, Inc.* Viking - Wall Panel Systems* Wood Truss Systems, Inc.* WTCA*

2008 Silver Advertisers

(Appearing in at least 5 issues)

Eide Machinery Sales, Inc. Pennsylvania Lumbermens Mutual Insurance Co.

2008 Bronze Advertisers

(Appearing in at least 3 issues)

JR Herring Enterprises Manitou North America, Inc. **PFP** Technologies Trim Fit LLC Wasserman & Associates, Inc.

*Indicates Charter Advertiser Status • Listing based on contracts received as of 3/03/08.



2008 Gold Advertisers

Finnforest USA* Nuconsteel Princeton Delivery Systems SL Laser Systems LP TCT Manufacturing, Inc. Triad/Merrick Machine Co.*

at a glance

- SBCRI is a one of a kind world-class testing lab located in Madison, WI dedicated to testing building components.
- □ TPI and WTCA have committed to investing almost \$2 million in the next several years for industry testing projects.
- Take advantage of your WTCA membership by using the products and services developed for component manufacturers.

SBCRI: The Possibilities Are Limitless

by Bob Becht

RESEARCH™ INSTITUTE

www.sbcri.com



The industry celebrated the completion of SBCRI in late June of last year with a ribboncutting and open house in Madison, WI. Since that time, a number of tests have been completed as staff continues to hone testing and reporting processes. In February, the SBCRI Steering Committee set priorities for future tests. The article on page 26 outlines these projects. The article on page 30 explores a specific testing project that serves as a great example of what is possible through testing. If you are interested in touring the facility, contact Megan at mdahl@qualtim.com.

Editor's Message

Continued from page 7

able to you...all just a phone call away. Each one of these products and services developed by WTCA were created to serve members' needs, and many of them can be customized or used in ways that best suit your business needs. You don't have to reinvent the wheel; call WTCA first! SBC

SBC Magazine encourages the participation of its readers in developing content for future issues. Do you have an article idea for a future issue or a topic that you would like to see covered? Email your thoughts and ideas to editor@sbcmag.info or call 608/310-6706.

Welcome to our newest SBC Program Advertiser...

Nuconsteel (Silver Advertiser)

JR Herring Enterprises Inc. (Bronze Advertiser)

Many thanks for your support!

COMPONENTS

Publisher

Truss Publications, Inc. 6300 Enterprise Lane • Suite 200 • Madison, WI 53719 Phone: 608/310-6706 • Fax: 608/271-7006 trusspubs@sbcmag.info • www.sbcmag.info

> Editor Robert Becht Chambers Truss, Inc. • rbecht@sbcmag.info

Art Director Melinda Caldwell 608/310-6729 • mcaldwell@sbcmag.info

Managing Editor & Circulation Director Libby Maurer 608/310-6724 • Imaurer@sbcmag.info

Editorial Assistant & Staff Writer Emmy Thorson-Hanson 608/310-6702 • ethorson-hanson@sbcmag.info

Editorial Review Suzi Grundahl 608/310-6710 • sgrundahl@sbcmag.info

Advertising Sales & Marketing Peggy Pichette 608/310-6723 • ppichette@sbcmag.info

Jan Pauli 608/310-6746 • jpauli@sbcmag.info

Kirk Grundahl 608/274-2345 • kgrundahl@sbcmag.info

Staff Writers for April Molly E. Butz • Ryan Dexter • Emily Patterson Marisa Hirsch • Sean Shields • Anna L. Stamm

Accountant Mike Younglove 608/310-6714 • myounglove@sbcmag.info

Computer Systems Administrator Rick Saindon 608/310-6717 • rsaindon@sbcmaq.info

Send all ad materials, insertion orders, contracts & payments to: Truss Publications, Inc. 6300 Enterprise Lane • Suite 200 Madison, WI 53719 Phone: 608/310-6706 • Fax: 608/271-7006 trusspubs@sbcmaq.info • www.sbcmaq.info

The mission of *Structural Building Components Magazine (SBC)* is to increase the knowledge of and to promote the common interests of those engaged in manufacturing and distributing structural building components. Further, *SBC* strives to ensure growth, continuity and increased professionalism in our industry, and to be the information conduit by staying abreast of leading-edge issues. *SBC's* editorial focus is geared toward the entire structural building component industry, which includes the membership of WTCA – Representing the Structural Building Components Industry. The opinions expressed in *SBC* are those of the authors and those quoted, and are not necessarily the opinions of Truss Publications or WTCA.

Copyright ©2008 by Truss Publications, Inc. All rights reserved.

The Reality of Working Smarter, Not Harder is Here

Increasing production and quality on your wall panel line isn't a matter of adding labor; it's adding the right automation and using your valuable labor dollars elsewhere.

Viking's Wall Panel Assembly equipment, whether you choose our manual or our powered conveyors, offers walk through design, Panel-Pro event driven software, installation and training, unparalleled service and support, and our 30-year commitment to quality and customer satisfaction. Please contact us today to find out how we can help you **WORK SMARTER, NOT harder,**

to achieve your business goals.



"No automation manufacturer drives more nails. VIKING. The Powerhouse of Automation."

For more information, call us toll-free today at: 1-800-328-2403 or visit www.wallpanelassembly.com



©2007 Viking Engineering & Development, Inc. The Viking ship logo, is a registered trademark of Viking Engineering & Development, Inc. For reader service, go to www.sbcmag.info/viking.htm









Sheathing Bridge





5750 Main Street N.E. • Minneapolis, Minnesota 55432-5437 U.S.A. 763-571-2400 • Fax: 763-571-7379 e-mail: sales@vikingeng.com **Employee owned since 1981**



Publisher's Message

On the Right Side of Change

by Libby Maurer

Enjoy a new editorial focus for this issue!

ack in May 2007 when the SBC team set our 2008 editorial calendar (and simultaneously groaned about how early things have to be planned at a publication), slating this issue as our very first edition focused on Research & Testing seemed ambitious. At the time, the world class component testing lab known as the SBC Research Institute (SBCRI) was just beginning to take shape, and the construction of the facility was, well, getting tiresome. It was nearly impossible to predict what would happen between then and now.

On page 26, read what is in the works for SBCRI testing in the near future in The Big Picture. Kirk Grundahl reports that the SBCRI Steering Committee has outlined a series of testing projects with the goal of discovering how loads flow through the elements of a structure. In addition to this industry testing, the SBCRI facility is available for companies with a need for proprietary testing projects. Grundahl explains how the management company, Qualtim, Inc., will ensure that the results of these tests remain confidential. Whether for proprietary or industry testing, it's certain that SBCRI will house many interesting tests that will tell us a lot about our products.

Long about December, this issue's cover story fell from the sky (as did the trusses that supported a rather large commercial building). The article "SBCRI: A Whole New Bags of Tricks" on page 30 couldn't be a more appropriate example of why SBCRI is essential to our industry's advancement in residential and commercial building construction marketplaces. The story involves buckled long-span trusses, a commercial building with doors wide open to the public, and a building owner not willing to close it. The question to ask while you're reading is what would have been done before SBCRI existed.

For every member who is sick of this green building buzz, there are two wondering what they have to do to be deemed "green" in their customers' eyes. If you've found yourself wondering lately, check out Sean Shields' "So You Want Your Lumber Green?" on page 48—the second article in a series about component manufacturers supplying jobs shooting for one green building certification or another. Bottom line: it should be simple, but it's not. There should be a straightforward protocol to follow, but there's not. We hope this article will help you determine understand what is required of you to meet the standards set forth in your specs!

at a glance

- □ The stories on pages 26 and 30 illustrate why SBCRI is vital to the advancement of the industry.
- Decide whether you should go green with the article on page 48.
- Turn to page 54 to get the inside scoop on ITW's acquisitions and the new president of its Building Components Group.

When consolidation happens as aggressively as it has in our industry lately, it's difficult to keep tabs on the changes. Of course, one of the biggest changes on the supply side occurred in 2006 when Truswal Systems Corporation and Alpine Engineered Products, Inc. were acquired by ITW. While both companies have maintained separate identities, software and customer bases, they now share the parent company known as ITW Building Components Group, with group president Jim James at the helm. We caught up with James to talk about what has changed as a result of these acquisitions, what remains the same, and why the industry is positioned to alter the face of building construction.

Change really is all around us. Will we allow it to energize and motivate us, or will we watch as it leaves us in the dust? Let's plan for the former. With tools like SBCRI on our side, there's no reason our industry can't be on the right side of change for building construction. Enjoy the issue! SBC

Two New PiggyBacks'....



New PB80 Precisely Spot Delivers... Up to Four Tons at a Time!

Princeton's new 8000 lb. capacity PiggyBack® PB80 is the most powerful truck-mounted, rough-terrain forklift on the market. On site, this sure-footed giant spot-delivers up to four tons at a time... to wherever it is needed...with unmatched power and stability. Ideal for delivering prefabricated lumber, structural beams, pre-cast concrete, brick & stone siding, and other manufactured components.





For reader service, go to www.sbcmag.info/princeton.htm



New Compact, Low-Profile Design... and Exceptional Power!

The highly compact PiggyBack PB45 is a new, multipurpose, truck-mounted forklift for general, onsite construction deliveries. Its dynamic, new design provides significant advantages in size and weight with all-wheel drive power that rivals larger units.

Exceptional field agility and a 4,500 lb capacity, make the PB45 a favorite for onsite building material

deliveries...especially where unit weight or site congestion are factors. Optional "Low-Profile" allows deliveries inside garages and other securable structures.





Installation of Insulation in Wood & Steel **Truss Fire Endurance Assemblies**

Fire endurance is a hot topic, especially when it comes to insulation.

A&L

by WTCA Technical Staff

t least once a week, WTCA receives a question about trusses and fire endurance assemblies. One of our goals is to provide the construction industry and fire service with accurate information regarding the fire performance of metal plate connected wood trusses. We have created a website (www.sbcindustry. com/fire.php) that contains a lot of useful information. Two of the most popular resources are the Fire Resistance Rated Truss Assemblies TTB and Fire Rated Cold-Formed Steel Truss Assemblies SSC, which include tables summarizing the fire rated assembly reports that were tested with trusses.

Truss Technology IN BUILDING	STEEL COMPONENTS
<section-header><text><text><image/><section-header><section-header><section-header><section-header><text></text></section-header></section-header></section-header></section-header></text></text></section-header>	<section-header><section-header><text><text><text></text></text></text></section-header></section-header>
<text><list-item><list-item><list-item><list-item><list-item><list-item><list-item><list-item><list-item></list-item></list-item></list-item></list-item></list-item></list-item></list-item></list-item></list-item></text>	A realized with the first integration. For adjust this target of and larget in which is the problem in a constraint of the state is the

What is plenum space? Plenum space is the space that exists in the middle of the actual ceiling and the dropped ceiling, which is frequently made use of as an air duct for heating and cooling purposes.

The truss assemblies listed in these documents were tested with and without insulation. There are occasions when thermal and/or acoustical considerations require insulation in a floor-ceiling or roof-ceiling assembly that have been tested without insulation. To make a rational assessment of this modification, it is necessary to look at the properties of the insulation and the impact that its placement inside the assembly will have on the fire endurance performance of the assembly.

As is well known, the effect of insulation is to reduce the flow of cold air into heated spaces and the entry of hot air into air conditioned spaces. Since insulation restricts the flow of heat, its addition to a fire endurance assembly can facilitate heat build-up, which impacts the data produced from the test. Here's why.

The insulation will retard heat movement, and may also reduce the plenum

space that was available for heat dissipation during the test. Because of this, it is likely that the protective gypsum layer will heat up more quickly resulting in an increased rate of hydration. This can lead to an earlier failure of the gypsum and consequent failure of the fire endurance assembly.

Does this mean that the installation of insulation should not be allowed in assemblies tested without it? Certainly not

The logic path to adding insulation is:

• Since insulation will retard the flow of heat through it, incorporation of insulation in a rated assembly must be kept as far away from the gypsum surface as possible. This will minimize the heat build-up problem that causes premature hydration.

• Since the plenum cavity helps to dissipate the heat as it passes through the gypsum membrane, maintaining a plenum space that is greater than or equal to that of the tested assembly is critical to the field assembly's performance in a fire.

Therefore, to incorporate insulation into a tested assembly, an equivalent or greater plenum space should be maintained and the insulation must be held up and away from the gypsum surface.

As an example: A 12" deep truss assembly was tested and passes the 1-hour fire endurance requirement, with 5/8" Type X gypsum directly attached to the bottom chord and 5/8" plywood directly attached to the top chord. The resulting plenum space for this assembly is still 12". The actual truss application calls for an 18" deep truss to be used so this assembly with the added gypsum and plywood will still provide the tested fire endurance even though it is deeper.

If insulation is to be added to this hypothetical assembly without diminishing its fire endurance, consideration must be given to the following points:

- Pursuant to the UL Fire Resistance Directory Design Information section, increasing the depth of an assembly does not adversely affect its fire endurance rating. In fact, increasing the depth may actually enhance performance through better heat dissipation properties, and through reduced chord stresses resulting from a larger moment of inertia for the truss section.
- The addition of insulation must be kept up away from the surface of the gypsum as previously explained and additionally there should be no additional weight on top of the gypsum that may contribute to a premature failure of the protective membrane.

Therefore, insulation can be added to this fire endurance

Ready to go Green? More power to you.



For reader service, go to www.sbcmag.info/jrherring.htm

at a glance

□ To add insulation into a tested assembly,

an equivalent or greater plenum space should be maintained and the insula-

tion held up and away from the gypsum

□ Increasing the depth of an assembly does

not adversely affect its fire endurance

surface.

rating.

assembly in the following manner:

• Per the example above, since the depth of the assembly has increased to 18", the "extra 6" of space" can be filled in with insulation.

• The insulation would need to be attached 12" above the gypsum membrane.

• The type of insulation could be:

- Batt insulation attached with stay wires 12" above the surface of the gypsum membrane.
- Rigid insulation attached to the trusses 12" above the surface of the gypsum membrane.
- Rigid insulation attached to the plywood or OSB sheathing so that it maintains a 12" plenum area.
- "Blown-in" insulation onto any type of membrane that will hold the insulation 12" away from the surface of the gypsum membrane.

 This is a conservative approach and will maintain the original test plenum depth.

An argument could be made for the allowance of insulation within the 12" free plenum space, but this should be dealt with on a case-by-case basis, since the final performance of the assembly is dependent on the insulation density, the type of gypsum used, the stresses developed in the chords of the trusses, etc. Obtain professional engineering assistance in situations like this.

Experience indicates that it is allowable to add insulation to an assembly provided that the depth of the truss is increased above what was tested to accommodate the depth of the insulation and that the tested plenum depth is maintained between the surface of the gypsum membrane and the beginning of the application of insulation. SBC

To pose a question for this column, email technicalqa@sbcmag.info. For information geared specifically to fire service professionals visit www.sbcindustry.com/firepro.php.

On-site Biomass-fueled Power Plants

- · Convert wood waste to energy, eliminating costs for electricity & heat
- Have the power company pay you for excess generation
- Receive government tax credits & incentives for renewable energy production Reduce disposal costs
- Generate clean, consistent, reliable power & avoid outages

www.phoenixenergy.net



To learn more about turning biomass into power, contact John Herring at 561.436.3454 or jherring@jrherringenterprises.com.

Safety Scene

Handle with Care: HazCom & Material Safety Data Sheets

Wood and steel aren't the only dangers at your plant...make sure you protect employees from chemical hazards too.



at a glance

□ A written HazCom plan is the first step

□ Each hazardous material in the plant

must have a current Material Safety

Data Sheet (MSDS) accessible to all

□ Educating employees and contractors

about dangerous substances will prevent

chemical related injuries and illnesses.

to creating a safeguard against chemical

more information regarding applicable requirements.

eyond the sharp metal connector plates, heavy loads and other potentially dangerous items a component manufacturing facility can present is an entirely different species of hazards: chemicals. While necessary, it's important to remember that chemicals come with a wide variety of physical and health concerns, causing everything from explosions to cancer. OSHA's Hazard Communication Standard (HCS) 1910.1200 requires employers to protect their employees from these dangerous chemicals by providing and maintaining accurate information and thorough training for anyone at risk for exposure.

Check this: hazardous chemical products number more than 650,000! And with even more being created every year, it's estimated that more than 30 million workers are at risk for exposure to one or more of these dangerous substances. Even component manufacturing facilities contain hazardous products that can cause chemical injury or illness. These products include, but are not limited to: industrial cleaning agents, degreasers, greases, paints, pesticides, aerosols and compressed gases. However, potential exposures can be avoided by developing and implementing a written hazard communication (HazCom) plan.

The Written Plan

State Plan States: If you are operating in an During an inspection, OSHA will ask to see the written HazCom plan developed specifically for the location OSHA-approved State Plan state, you must comply with they're inspecting and will use it as a basis for evaluatthe state's requirements, which may be different than ing compliance with the HCS. The purpose of a written those of the Federal rule. Many of the State Plan states HazCom plan is to describe how the HCS will be implehad hazard communication or "right-to-know" laws prior mented in the facility. Several concepts must be included to promulgation of the federal rule. Employers in State in a written plan, they are: Plan states should contact their State OSHA Offices for

- A list of the chemicals present in the facility
- Information regarding who is responsible for each part of the program
- The location where written materials will be stored and their availability to emplovees
- The requirements for labels and other forms of warning
- A library of material safety data sheets (MSDSs)
- A strategy for employee training
- A method for informing contractors on the premises

Hazardous Chemicals List

To start developing (or revising) a written plan, compile an inventory of the chemicals found in the facility. The easiest way to collect a thorough list is to survey the plant via walk-through. It's important to note all hazardous products including liquids, solids, gases and fumes. Don't forget about chemicals stored in containers, running through piping, generated through processes like operating a forklift and used during manufacturing, such as treated lumber. One method of documenting chemicals is to mark the location where each hazard is used and/or stored on a copy of your operation's floor plan. After the list is created, schedule an annual review to make sure the list is complete and up to date.

Continued on page 16

by Molly E. Butz

THE TAX BREAKS ARE RIGHT. THE FINANCING IS RIGHT. THE RIGHT DECISION IS CRUCIAL.

THE

Component manufacturers face a one-time opportunity to use powerful new financial tools to advance their automated futures. But choosing the right automation manufacturer is crucial.

The 2008 Economic Stimulus Act (HR 5140) allows businesses to fully write-off up to \$250,000 of qualifying equipment in 2008. In addition businesses will be able to take an accelerated first-year depreciation of up to 50% of the cost of qualifying business machinery and equipment placed in service in 2008. See your accountant for full details as they apply to your situation.*

ACT OF 2008 NOW EXTENDED TO MORE EQUIP PLUS A LOWER MINIMUM PURCHAS

MiTek 0% Plus Financing offers interest rates ranging from 0% to 7.9% and terms from 12 to 84 months. The list of eligible equipment has expanded. The minimum purchase threshold is just \$60,000, and the down payments are reduced. It lasts to the end of 2008.

Deciding how to use these financial advantages is

a crucial decision. A fundamental change is taking place in the industry. As more CM's turn to automation,

April 2008

hazards.

employees.

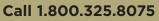


they are reducing labor costs and boosting production. This shift permanently widens their product margins, giving them a crucial advantage over their non-automated competition.

In the midst of this massive industry shift. only MiTek offers a comprehensive, step-by-step roadmap to the future. All of the equipment offerings from MiTek and its subsidiaries are integrated to work together to achieve even greater efficiencies than standalone pieces. Yet they are still available in affordable steps. So CM's can preserve their long-term goals of plant-wide automation, while buying one

affordable piece at a time. This approach is markedly different than other manufacturers' stand-alone pieces, or expensive multi-million dollar automation packages.

The right time to install automated equipment is in the midst of a downturn, while business is slow and there's time for new training and new processes. For CM's who take advantage of the 2008 Economic Stimulus Act, only MiTek offers an integrated, step-bystep roadmap to the automated future.



www.mii.com/zeropercentplus



Safety Scene

Continued from page 14

Assigning Responsibility

Keeping a HazCom program functioning efficiently requires designation of specific tasks. Here are several basic recommendations for assigning these responsibilities in your facility.

The CEO/Owner simply needs to ensure a HazCom program is developed and implemented. He or she is also responsible for holding the other manager(s) accountable for the implementation and annual review of the program.

The manager-production manager, safety coordinator or other supervisor in the facility-directly in charge of the HazCom program has a much broader list of tasks to execute. In addition to conducting the initial and ongoing inspections to locate all hazardous products, the HazCom program manager needs to make sure each substance is properly labeled, handled and stored. He will also be in charge of keeping all program materials up to date and available for the employees, including the master hazardous chemicals list, written program and MSDS library. Lastly, he will organize and present new hire and annual employee training and conduct an annual program review/update.

It's important to note here that even though the program will be audited and edited annually, the master chemical list and MSDS information should be updated each time a new hazardous product is added to the facility. This may also require additional training for one or more employees.

As is the case with all safety issues, your employees will also need to be held accountable for their part in the HazCom program. All employees at risk for exposure to hazardous chemicals in the plant need to know where the MSDS library is located. They also need to be able to read and understand the labels, warnings and MSDSs. It is critical that all employees handling hazardous substances follows all safe work practices and safety rules defined in their training, such as:

- Wearing the proper personal protective equipment (PPE)
- Using natural or mechanical ventilation when necessary
- Keeping chemical areas clean
- Cleaning up all chemical spills immediately
- Refraining from smoking, eating or drinking near hazardous products
- Notifying the HazCom manager if any labels, warnings or MSDSs are missing
- Asking questions if there is **anything** they don't understand

Labels & Warnings

Each container of hazardous chemicals stored in the plant must be labeled or marked in a clear manner with the identity of the material and all necessary hazard warnings. The "identity" may be a common name (bleach), trade name (Magic Surface Cleaner) or chemical name (1, 1, 1 trichloroethane). The hazard warning should be a short description

of the effects of the chemical, for instance "flammable" or "causes lung damage." Although there are no specific size or color requirements, the labels need to be in English, "legible and prominently displayed." Offering the information in other languages is not required, but is a good idea if you have non-English speaking employees.

Material Safety Data Sheets (MSDS)

A significant part of the written program will be acquiring and maintaining an MSDS for each hazardous substance in the facility. An MSDS should come with each product the first time it is ordered/delivered to the plant. (Note that OSHA does not require an MSDS for products that are considered "household consumer products" such as Windex® or Wite-Out[®] when used under normal conditions.) The company supplying the product is required under the HCS to "obtain or develop a material safety data sheet for each hazardous chemical" they produce or import. And, although they can be formatted in a number of ways, each MSDS needs to be in English and contain specific, detailed information, including:

- Potential hazardous effects
- Physical characteristics
- Chemical characteristics
- Recommendations for protective measures such as PPE/ ventilation

The library of current MSDSs must be easily accessible to employees within their work areas during their shifts. Keeping MSDSs in a binder is a simple solution; another option is to keep the information stored on a computer located in an area the employees can readily access. The only requirement regarding MSDS storage is that the employees have immediate access "themselves."

Employee Training

Employees exposed to hazardous chemicals must receive training and information on the HCS prior to working with them. The training must emphasize items beyond a simple summary of the HCS and written program. You can use this checklist as the foundation for a comprehensive employee training curriculum.

- Location of the written HazCom program
- Location of the MSDS library
- Physical hazards of each chemical (e.g., potential for fire or explosion)
- Health hazards of each chemical (e.g., severe skin irritation, lung damage) including signs/symptoms of exposure and medical condition that can be aggravated by exposure
- Controls, work practices and PPE available for protection against possible exposure
- Procedures to follow when cleaning up dangerous spills or leaks
- Direction on how to read and understand labels, warnings and MSDSs (see Support Docs at www.sbcmag.info for a pdf on how to read MSDSs)

- Location of each hazardous substance in the work area
- Emergency and first aid procedures to follow if employees are exposed
- Verification that all employees understand the information given
- An acknowledgment statement to be completed by each employee receiving this information and training and kept on file in the human resources department
- Refresher training conducted annually or as hazardous substances in the facility change

Informing Contractors

The final requirement for the written plan is a method for ensuring that outside contractors, like a forklift or equipment maintenance person, work safely in the component manufacturing plant. Any outside contractor will need to be provided with a list of hazardous substances they may be exposed to while working in the plant. This should also include any precautions the contractor should take to reduce the chances of exposure and all of the rules and regulations regarding the physical and health hazards associated with each substance. And although not required by the HCS, you may also want to ask your outside contractors to sign a simple form for your records stating they've received and understand the materials you've presented. (Visit Support Docs at www.sbcmag. info to download a form you can use for this purpose.)

An effective written HazCom program will not only satisfy OSHA's HCS requirements, it will also provide a safer workplace. Communicating with employees about hazardous chemicals gives them the information they need to properly handle dangerous products, allowing them to take all of the necessary steps to reduce exposures and help prevent the occurrence of chemical injury or illness. Safety first! SBC

To pose a question for this column, email wtca@sbcindustry.com.

SAFETY ISN'T EXPENSIVE, **IT'S PRICELESS.**



For reader service, go to www.sbcmag.info/wtca.htm

April 2008



Security:

In today's uncertain world, vou need the security of machine stress rated (MSR and MEL) lumber. It's the only lumber that is machine rated prior to being visually graded. The strength and stiffness ratings (Fb, Ft, E, etc.) are stamped on each piece for your protection.

Join the other building professionals who will specify over a billion board feet of MSR/MEL lumber this year. Contact us for more information.



P.O. Box 6402, Helena, MT 59604 Phone: (888) 848-5339 Fax: (888) 212-5110 e-mail: msrlpc@msrlumber.org web page: msrlumber.org

For reader service, go to www.sbcmag.info/msrlpc.htm



Bcmc & Your Business Plan

The Industry's Launch Pad for New Products

BCMC is the premier stage for your new product's debut performance.

Exhibitors: If you are planning to introduce new equipment or services in Denver let us know! BCMC offers additional exposure and marketing opportunities for exhibitors debuting new products at the show. Contact Stephanie at swatrud@ qualtim.com or 608/310-6721 for more information.

at a glance

- □ Many exhibitors choose to reveal new products at BCMC because it is the best place to reach component manufacturers.
- □ Over three-guarters of BCMC attendees list seeing "new equipment" as the primary reason for attending the show.
- □ The steady flow of attendees on the show floor gives each product maximum exposure to its target market.

by Emmy Thorson-Hanson

ach year exhibitors display the latest in products and equipment at BCMC. You can count on the show floor being filled with the most recent technology and up-to-date products. Often exhibitors choose BCMC as the stage to unveil their newest machine or updated software. Last year in Columbus, there was a lot of buzz on the show floor about one new product in particular: a robotic truss assembly system from TCT Manufacturing of Mount Dora, FL.

Doug Johnson, Sales Manager for TCT, a company that specializes in automation and robotics, explained why they chose to display their revolutionary technology at BCMC. "[Robotics] was a totally new concept in truss manufacturing, so we wanted to show the marketplace what we were doing and kick-start our product." He added, "BCMC was the natural place to do this since component manufacturers attend BCMC more than any other show."

TCT was confident that the show offered the best marketplace exposure in the industry. According to a poll of 145 attendees in 2007, the company is dead on. 78.6 percent listed new equipment as one of their primary reasons for coming to BCMC, and over half also listed new software technology as a draw.

Where else do exhibitors get the chance to establish their new products with essentially their entire market present? Not only is it convenient to have everything in one location, but it also helps that attendees are able to witness the new product's operation first-hand, leaving a very impressive and lasting image, as well as generating questions that can be addressed immediately.

Attendee interest in the exhibitors is why most attendees spend the majority of their time on the show floor. Over 90 percent spent more than four hours on the show floor, which means there is almost always a steady stream throughout the hall. TCT can attest to the flow of component manufacturers stopping by its booth. "We had excellent traffic at the booth, and the interest level in the robotics exceeded our expectations," said Johnson. "We were flooded with responses afterwards, people wanted more info."

The success that so many find at BCMC is due to the fact that a large majority of attendees play a major role in purchasing new equipment. At the 2007 show for instance, 89.6 percent of BCMC attendees either make recommendations for purchasing or are the decision maker.

And you can bet the decisions will be a little tougher to make this year. "As turbulent as the market has been, it has shaken up the industry," Johnson commented. "Companies are coming out with more ways to set themselves apart and take more market share."

In order to compete in this market, companies are stepping up their game, and one way of doing it is to offer a unique service or innovative new product. "The show is the place to reveal innovative products that can create new dynamics in the market," he said.

And these new products and services will in turn act as a tool for the component manufacturers to improve their business and gain market share. Component manufacturers can look forward to Denver being a great demonstration of just how everyone is responding to this rough patch, and how they can evolve to stay on board. We look forward to seeing you in Denver! SBC

PERFORMANCE BCMC 2008 • DENVER, CO. • OCTOBER 1-3 For additional information about BCMC 2008

608/268-1161 www.bcmcshow.com

Register online today!

150

"BCMC has been a great way for us to connect with the players in one of our key focus markets. Each year. the show floor is filled with true Truss and Panel professionals. We have been able to reach out to these parties at the show and see them again at all the outside functions. It has always been a great experience!"

Erik Farmer ITW Industrial Fastening



Individuals

Corporation

Company Locations

or more information on Denver, Colorado go to www.visitdenver.com



Call today for your exhibitor registration kit!

Wtca Update Benefit from Questioning the Value of Your Association

WTCA members who become WTCA staff wish they knew then what they know now.

n the 25 years since WTCA was first established, a large number of member requests for products and services have been filled. While this is what WTCA aims to do, it means that there are now so many available resources that members sometimes may not even know a particularly useful one exists. On the other hand, WTCA staff encounters these products and services on a daily basis—leading many to have an in-depth understanding of several and an awareness of almost all

This contrast becomes especially apparent when WTCA members become part of WTCA staff. After getting more intimately acquainted with the products and services offered, they begin to realize the amount of valuable time, effort and money they could have saved at their previous jobs.

WTCA staff currently includes two people who, once joining staff, vocalized their regret at not having known about or taken advantage of some of these resources: Keith Hershey, formerly operations manager at Alliance TruTrus in Tolleson, AZ, and Larry Wainright, formerly design manager at Trussway, Ltd. in Sparta, MI. Hershey has been with WTCA since February 2006 as director of research and development and industry projects. Wainright has been a WTCA staff member since October 2007, working in technical education and as codes manager.

Tackling Technical Difficulties

Hershey said that before he came on staff, he didn't understand the value of being involved in WTCA. He was completely focused on the production operations at TruTrus, and thought that implementing programs or products would cost too much money and time and wouldn't make a difference to the bottom line.

"I did some minor things, but never really got involved with WTCA past going to BCMC shows," he said. "I had all kinds of excuses: I'm too busy, I don't need to spend the money, I'm not looking for machinery."

Wainright said that while his plant did use many of WTCA's programs (such as Truss Technician Training, ORisk and In-Plant WTCA QC) and he knew there were Professional Engineers on staff, he didn't realize they would be willing and able to assist with some of the issues he was struggling with.

"I didn't really know [WTCA engineers] were a resource for me," he said. "I knew they did training, but just the idea of calling them up and asking a technical question-I never would have thought of that. We'd called in the past and asked guestions, but there are a lot of questions that I didn't know anyone here would know or care about."

□ Some former component manufacturers that have joined WTCA staff now see that there are many more programs and services available than they realized.

at a glance

□ The engineering, technical and code assistance offered by staff for WTCA members are among the most valuable and time-saving for CMs.

For example, Wainright said it wouldn't have ever occurred to him to call WTCA for help on code issues relating specifically to Michigan. Instead, he spent significant time researching and interpreting these issues whenever Trussway salesmen contacted him with a code question. He did the research, interpreted the codes and came up with the answers—usually on his own.

"I could have called [WTCA] and talked to people who...had more research than I could have gotten on my own, especially dealing with code officials," Wainright

Technical Assistance: To view and read WTCA Tech Notes, please visit www.sbcindustry.com/technotes.php. To request help with a technical question or issue not addressed in a current Tech Note, please contact Ryan Dexter (rdexter@gualtim.com or 608/310-6744) or Jim Vogt (jvogt@qualtim.com or 608/310-6703).

said. "[Staff] talks to code officials all the time, and they have relationships with many of them. They can get in contact with [officials] and get information quickly and take care of any problems before they become issues."

Hershey also mentioned WTCA engineers as a resource he didn't know he had during his time at TruTrus. He and several others at the company spent serious time battling code issues and individual inspectors about things that are addressed within WTCA's Tech Notes. "We have policies, notes and documents in place at WTCA that address [those issues], or previous emails and statements that have been made that were consistent for the industry," he said.

Hershey also said that not being aware of WTCA resources led TruTrus to do work they didn't need to do. It took employees a long time to work through some of the code battles. "As a company, I felt we were alone battling these things because of my lack of involvement [in WTCA]," said Hershey.

Both Wainright and Hershey said that taking advantage of WTCA's engineers' expertise was the number one thing they wish they'd done at their plants.

"We didn't even think to ask guestions that WTCA engineers would probably have known the answers to and had answered 100 times before," said Wainright. "We were thinking that the issues were just related to us, or Michigan, and that they were not national issues. We just assumed that."

Both of them also said they encourage current WTCA member companies to take advantage of what they didn't. "The long and short of it is, do you want to be an individual or do you want to fight [codes] with an industry stance?" Hershey said

High Quality & Specific Programs

There were some WTCA resources that Hershey said he was aware of, but was unsure of their value and the time and money trade-off. In-Plant WTCA QC was one of these. His plant had its own QC program in place, so they stuck with it and always found an excuse not to use WTCA's. Hershey said that even though they knew there were things they really liked about the program, they talked themselves out of participating.

"I thought, why should I spend time on this QC program when it just slows me down?" Hershey said. "We were trying to maintain a program by ourselves, but run it guickly, and had not done as thorough of a job as we thought."

Once Hershey began working at WTCA and got to know the QC program better, he started urging Alliance TruTrus to seriously consider using it. The plant became WTCA QC-certified in December 2007. Don Hershey, director of Alliance TruTrus, said that he originally doubted that the WTCA QC program was superior to the plant's in-house program, and was surprised to see an increase in quality post-certification.

"When we did go with [WTCA's program], I was surprised when we improved the guality amongst our employees and did a better job monitoring plate placement," Continued on page 22

by Marisa Hirsch

WTCA Board of Directors

Officers & Executive Committee Reps.

- President: Robert J. Becht Chambers Truss, Inc. 772/465-2012 · bob@chamberstruss.com
- President Elect/Treasurer: Ben Hershey Alliance TruTrus, LLC • 602/252-1772 • bhershey@trutrus.com
- Secretary: Steven Spradlin Capital Structures Inc. 479/725-2112 • sspradlin@capstructures.com
- Past President: Barry E. Dixon True House, Inc. dba True Truss • 904/757-7500 • barry@truehouse.com
- Kenneth M. Cloyd California Truss Co. 951/657-7491 kenc@caltruss.com
- Dwight Hikel Shelter Systems Limited 410/876-3900 dwight@sheltersystems.com
- Frank B. Klinger Mid-Valley Truss & Door Co. 956/428-7090 • lftcfbk@aol.com
- Joe Odgers Builders FirstSource/Bama Truss & Components, Inc. • 205/669-4188 • joe.odgers@bldr.com

At-Large Representatives

- Dean DeHoog UBC Timber Roots 616/677-3743
- Allen Erickson Cal-Asia Truss 925/680-7701
- David Horne Universal Forest Products, Inc. 336/226-9356
- John A. Smith Foxworth-Galbraith Lumber Co. 972/437-6100
- Mike Walsh Stock Components 919/431-1000
- Dave Walstad U.S. Components, LLC A Pro Build Company • 856/380-3600

Directors Representing Chapters

- Phil Adams Northwest Building Components, Inc. 208/687-9490
- Keith Azlin U.S. Components, LLC 520/882-3709
- Bruce J. Bain Richco Structures 920/336-9400
- Clyde R. Bartlett Bluegrass Truss Company 859/255-2481
- Rick Cashman Florida Forest Products 727/585-2067
- Mark A. Casp Casmin Inc. 352/343-0680
- David A. Denoncourt Beau-Trusses 603/796-2974
- Jack Dermer American Truss Systems, Inc. 281/442-4584
- Simon Evans Bay Truss Inc. 510/232-0937
- James C. Finkenhoefer Truss Systems, Inc. 770/787-8715
- Joseph D. Hikel Shelter Systems Limited 410/876-3900
- John Hogan Vivco Components 816/449-2161
- David W. Hughes Oregon Truss 503/581-8787
- Michael Karceski Atlas Components, Inc. 815/332-4904
- Ted Kolanko, P.E. 84 Components 615/287-0184
- Chris Lambert Southeastern Materials Inc 704/983-1144
- Glenn McClendon Sun State Components of Nevada, Inc. 702/657-1889
- David Motter, P.E. Tri-County Truss, Inc. 360/757-8500
- Richard P. Parrino Plum Building Systems 515/327-0698
- Michael Redmon Atlantic Building Components & Services, Inc. • 864/859-9425
- Mark H. Rose Manning Building Supplies 904/268-8225
- Timothy Rouch Gang-Nail Truss Co., Inc. 559/651-2121
- Gary Sartor Stone Truss Company, Inc. 760/967-6171
- Jim Scheible Automated Building Components, Inc. 763/675-7376
- Steven L. Stroder Carter-Lee Building Components Inc. (A Pro-Build Company) • 317/834-5380
- Terry Tontarski Fabco Tontarski, Inc. 315/782-5283
- Scott Ward Southern Components, Inc. 318/687-3330
- Stephen Yoder Stark Truss Co., Inc. 330/477-6676

Associate Member Directors

- Steve Cabler, P.E. MiTek Industries, Inc. 314/434-1200
- Keith Lindemulder Nuconsteel Corporation 940/891-3077
- Gary O'Malley Weyerhaeuser Company 253/924-2700
- Tawn A. Simons Simpson Strong-Tie. Co. 925/560-9000
- Chad Ward Temple-Inland Forest Products 936/829-5511

WTCA Update

Continued from page 21

said Hershey. "Frankly, we ended up doing a better job. Our quality today is better than it's ever been as far as plates."

Another resource Keith Hershey said he wishes he'd taken advantage of is Operation Safety. He said that although insurance companies frequently offer their own programs, they are often geared toward the construction industry in general and are not specifically for component manufacturing plants-as WTCA's Operation Safety program is.

"The program, if used correctly, will walk you right into setting up a very personal safety program for your plant, and you have ongoing materials that you can work with," said Hershey.

With Operation Safety, plants can get support and guidance through WTCA and end up with a well-developed and specific program for their own operations. "It still requires follow through and doing the work, but it's more geared toward the company and isn't just a document sitting on the shelf," he added.

Taking the Time

Hershey said he recommends that people who are interested in learning more about the resources available to them should start by getting involved in their local chapters and attending those meetings. And not just attending-but participating. The link between local chapters and WTCA is what makes it possible to approach issues with a united front.

"[Attending local meetings] will bring out some of those coderelated things that everybody's battling," he said. "That could help WTCA focus, and focus for your needs."

Wainright said that before joining WTCA staff, he simply didn't know what was being accomplished. "The gist of it is that, when I came here, I didn't realize the volume of work that gets done, the number of people that were here-but also the volume of things that get done and the resources that are available."

He said his main recommendation is that members take the time to find out if WTCA can help them tackle any issues they're facing. "If you've got any questions of the technical nature, absolutely call or email," Wainright said.

Hershey said that once he joined WTCA's staff, he realized he could have benefited from being a more involved member. "I always came up with that time excuse, but what I didn't realize was the time I was wasting in the plant trying to do the same stuff," he said. "To me, it wasn't worth my time or effort. But when I came to this side of the fence, all of a sudden I realized how I missed the ball there. I could have been a much better tool for my company and WTCA by being more involved." SBC

Additional WTCA Resources:

WTCA can help with many of your questions, problems and/or business-related issues. Please feel free to use the list below to determine who can best help you regarding many topics.

ANSI/TPI standard: Ryan Dexter (rdexter@qualtim.com)

Building Codes/Technical: Ryan Dexter (rdexter@qualtim.com) Agron Gjinolli (agjinolli@gualtim.com) Jim Vogt (jvogt@gualtim.com) Larry Wainright (Iwainright@gualtim.com)

Chapters & Member support, Truss Technology Workshops and plant tours:

Melanie Birkeland (mbirkeland@qualtim.com) Dani Bothun (dbothun@qualtim.com) Cindy Kotajarvi (ckotajarvi@qualtim.com) Trish Kutz (tkutz@gualtim.com) Anna Stamm (astamm@gualtim.com)

Financial Performance Survey and Wage & Benefit Survey: Melanie Birkeland (mbirkeland@gualtim.com)

Fire-related questions and Carbeck: Melanie Birkeland (mbirkeland@qualtim.com)

In-Plant WTCA QC: Tony Piek (tpiek@qualtim.com)

JOBSITE PACKAGES and other WTCA publications:

Brooke Kutz (bkutz@gualtim.com) Eric Monson (emonson@qualtim.com) Mike Younglove (myounglove@gualtim.com)

Legislative: Sean Shields (sshields@qualtim.com)

Operation Safety: Brooke Kutz (bkutz@qualtim.com)

ORisk Program: Libby Maurer (Imaurer@qualtim.com)

Plant Operations and Management: Keith Hershey (khershey@qualtim.com)

SBC Research Institute & Testing: Keith Hershey (khershey@qualtim.com) Michael Oftedahl (moftedahl@gualtim.com) Dan Hawk (dhawk@gualtim.com)

SCORE: Marisa Hirsch (mhirsch@qualtim.com)

Truss Technician Training and In-Plant Basic Training: Dani Bothun (dbothun@qualtim.com) Cindy Kotajarvi (ckotajarvi@qualtim.com)

TRUCK Program (driver training): Sean Shields (sshields@qualtim.com) Molly Butz (mbutz@qualtim.com)

WorkForce Development: Sean Shields (sshields@qualtim.com)

WTCA website: Emily Patterson (epatterson@qualtim.com)

New WTCA Members

REGULAR MEMBERS

Inter Mountain Truss Co., Inc. 596 Armstrong Way Oakdale, CA 95361-9367 209/847-9184 Mr. Lance Lester

Schilling Truss Incorporated

PO Box 187 Beverly, OH 45715-0187 740/984-2396 Mr. Jeff Schilling

Select Truss

1645 Brown Ave Riverside, CA 92509 951/275-8890 Mr. Norman Sayeg

Trussco, Ltd.

PO Box CB-11533 Nassau, 242/361-7764 Mr. Gilbert Gongora Sponsor: Mr. Joe Lawson

ASSOCIATE MEMBERS

JR Herring Enterprises Inc

11924 Forest Hill Blvd Ste 22-204 Wellington, FL 33414 561/784-7979 Mr. John R. Herring

Lindemann Bentzon &

Bojack Engineering Inc PO Box 121550 Clermont, FL 34712-1550

352/242-0100 Mr. Hans Bentzon

McClancy Engineers

102 Murdoch Creek Ct Cary, NC 27519 919/387-7776 Mr. John McClancy

Listing as of 3/13/08

For more information about WTCA membership, contact Anna (608/310-6719 or astamm@qualtim.com) or visit www.sbcindustry.com



For reader service, go to www.sbcmag.info/finnforest.htm

Think Opportunity. Think Steel.

With its strength, non-combustibility, termite resistance, flexibility, and green benefits, steel framing presents the biggest opportunity in the building industry. Now your company can take part in turning this vast potential into reality. Join forces with NUCONSTEEL®, the world's most innovative steel framing company. We have brought a wide range of market-enabled technologies, systems and products to market. And today, we continue to expand these opportunities with the launch of our NUPRODUCTS line of pre-engineered homes, garages, sheds and building packages sold with our NUFRAME Automated Steel Panel System, and our NUTRUSS 2.0 Automated Steel Truss System.

Become part of our Nuconsteel Automated Framing Systems Network.

Call 1.886.873.4832 or visit nuconsteel.com today.

What we offer: A total Business Package

- Software
- Roll Forming Equipment
- Training
- Slit Coils
- Plant Layout
- NUPRODUCTS
- Marketing Support





Is Your Business Ready For A New Frame Of Reference?



Join our Automated Framing Systems network for a "Total Solution" business package, from design to finish products.

- NUPRODUCTS a line of Innovative Lifestyle Designs!

NUSHELTER

and designs

meets the warmth of home in this elegant residential of the south finds expression in these homes product line. Available in a wide range of floorplans that are strong enough to withstand unstable Gulf coast weathe

Nushelter Classic Series: The strength of steel NuShelter Gulf Coast Series: The timeless heritage NuShelter Weekender Series: Whether it's a riverside cottage or a rustic lodge, this series has the beauty and flexibility to make any weekend getaway memorable.



NUBUILDING

NUGARAGE

NuBuilding: A line of mixed use structures for NuGarage: Smart and functional, these garage commercial, agricultural and residential applications. solutions are available in 1-car, 2-car or 3-car plans Protect your farm equipment or build a shop and all plans include the strength of steel. behind your house.





For reader service, go to www.sbcmag.info/nuconsteel.htm

nuconsteel.com





NuShed: A worthy shelter for lawn mowers and tools, this full panel solution comes with the strength of steel and the benefits of simple and fast installation





The Big Picture

SBCRI Steering Committee Priorities: Going with the Flow of Loads

"All knowledge comes from experimentation" - Richard Feynman, Nobel Prize winning physicist



by Kirk Grundahl, P.E.

his is our industry's first ever issue of SBC devoted to structural component research and testing. As many of you know, the Structural Building Components Research Institute (SBCRI) was created to give some serious thought to the engineering behind many of the critical decisions affecting our industry. The performance of our finished products has generally been based on small-scale and full scale "single element" testing. This data is then used to create computer models that produce all manner of structural building component designs through solid engineering judgments and extrapolation, deriving safe but conservative engineering design. Yet the reality is that the real answers are far from known quantities.

Several years ago, we did some QC testing that taught us much more than we expected about truss performance in the context of QC criteria. The WTCA Executive Committee believes that this is generally the case with testing; far greater industry benefit comes out of it than is expected.

The knowledge developed by WTCA, TPI and anyone else who desires to be involved in the testing that we do, will add great value to our industry and yield solid returns on investment through improvements made in:

- A much better understanding of flow of loads and internal truss flow of forces.
- Optimizing the resistance to the applied loads by our manufactured components and their related structural connectors.
- Optimizing how the system of components, as they are applied in the field, resist loads that are applied onto them.
- Integrated mechanics of materials performance data that can be used in whole house software, currently under development, to provide accurate resistance models. If we don't know how loads actually flow through a structure, it is hard to develop software that accurately designs the lateral and gravity load resisting system.

The knowledge gained by WTCA staff will have lasting industry value to critical issue problem solving, the code change process, legislative activities and SBC Magazine. Our membership (component manufacturers and suppliers) needs an outlet to be able to find solutions to key industry issues with which they struggle.

The article on page 30 describes a superb example of the value SBCRI brings to component manufacturers and the building construction industry in general. As you'll read in that article, SBCRI staff developed a solution to an engineering problem that traditional analysis techniques would suggest is unsolvable because a buckled truss is a failed truss from the standpoint of its ability to carry its design load. Yet through testing we devised a way for the truss to carry its design loads similarly to the way this set of trusses was expected to perform in the field from a capacity and deformation perspective.

at a glance

- □ Single element component testing does not accurately portray the way components resist forces and transfer loads.
- □ SBCRI was built to test and analyze the flow of loads through an entire structure, not just through a single component.

In February, the SBCRI Steering Committee met and began to develop a plan for industry testing. What follows is a brief overview of our industry testing concepts being put into a formal test plan with estimated timelines and costs. TPI and WTCA have committed funding for this work and intend to accomplish as much as we can inside the constraints of time and our industry testing budgets.

Project #1

Our goal is to determine how to accurately measure axial forces in both tension and compression truss webs and chords. There are several ideas regarding how best to do this and we have also developed a new fixture (see figure 1) that has good potential.

If we can accurately measure axial flow of forces internal to the truss, engineering model development will be far more robust.

Project #2

Once we have the ability to accurately assess flow of loads internal to our test trusses, we will assess how the flow of loads changes as we integrate the test trusses into a system

LOAD CELL

F.

through this series of test steps:

Step 1: Use ten trusses (see figure 2) and test all of them to get precise load-deflection and lateral deformation load data.

Step 2: Systematically place each of the ten trusses into an assembly setup. We will test each truss individually using the same reference deformation (i.e., center of the bottom chord deformation) with typical OSB roof sheathing attached to the top chords and determine the applied load that it takes to achieve identical deformations.

Step 3: Test each truss using the same reference deformation with typical OSB roof sheathing attached to the top chords and a typical gypsum wallboard ceiling. Again, we will determine the applied load that it takes to achieve identical deformations.

Step 4: In Step 1 above we'll load each single truss shown in figure 2 in a series of load increments and


measure the lateral forces in each web member under a series of prescribed web member lateral deformations.

Step 5: Integrate the single trusses into the system and proceed with Steps 2 and 3 and develop identical deformation load data to see what change there is in the flow of forces in the web member when it is placed in a roof system.

Step 6: Repeat Step 1 and modify the trusses by placing our axial force measuring devices in the top chord and bottom chord and one web.

Step 7: Proceed again with Steps 2 and 3 with measuring the axial forces generated in the trusses.

Figure 2. Design drawing for trusses to be tested.



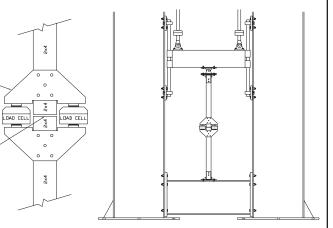
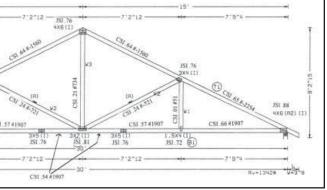


Figure 1. Design drawings for new fixture to be used in project #1. Photo above depicts the completed fixture



Step 8: Finally we will use the trusses on our roof and wall assembly to evaluate the diaphragm performance of the roof trusses with an OSB and gypsum diaphragm. Our goal is to:

- A. Determine how the load transfers from the truss to the diaphragm and provide design data that the engineers that are designing diaphragms can benefit from.
- B. Evaluate the flow of loads through blocking at the heels. We'll load the end wall of the structure that the truss is bearing which is the shear collector. We'll use our assembly and load the wall perpendicular to the trusses under various load and deformation combinations. We'll evaluate the connection of the truss to the wall and the flow of forces in a standard truss and also a series of Continued on page 28

The Big Picture

Continued from page 27

raised heel trusses. The testing conditions will account for forces in three axes.

- a. Wind parallel to the truss.
- b. Wind perpendicular to the truss.
- c. Uplift and gravity forces with wind parallel and perpendicular to the trusses.
- C. We'll also evaluate the lateral load transfer at the truss peak where there is a pitch change. The question is: How much load can the truss plate transfer in shear from one truss to the next through the sheathing? When is blocking required?



- A. laterally without sheathing
- B. laterally with sheathing on one slope
- C. laterally with sheathing to the second slope
- D. laterally with sheathing on both slopes and the gypsum ceilina
- E. laterally with sheathing on both slopes and the gypsum ceiling and we'll also evaluate various wall assembly bracing configurations.

Project #3

Next we will use ten parallel chord trusses (see Figure 3) and repeat Steps 1 through 7 above.

This will provide us with data on any differences between pitched chord and parallel chord truss system performance as a baseline.

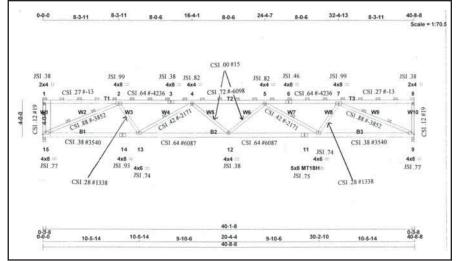


Figure 3. Design drawing of parallel chord trusses to be tested

Since we opened in June, we have been working on getting all our systems in place to undertake single element and system testing as efficiently and affordably as possible. We are making systematic progress toward that end. Four proprietary testing projects have allowed us to test elements in unexpected and beneficial ways, which have all proven the value of SBCRI and the testing procedures that we use, particularly our ability to precisely know all the applied loads into the test structure, the flow of loads through the structure and all the loads flowing to reaction load cells. For any testing facility, accuracy of applied loads in and out is a key testing guality control standard and at SBCRI, using our total flow of loads system, we are confident that our testing QC is precise. SBC

For more information about SBCRI projects or proprietary testing, visit www.sbcri.info or call 608/274-4849.



For reader service, go to www.sbcmag.info/lakeside.htm

Since we opened in June...four proprietary testing projects have allowed us to test elements in unexpected and beneficial ways, which have all proven the value of SBCRI and the testing procedures that we use....

Proprietary & Industry Testing:

SBCRI is a for profit corporation that is wholly owned by WTCA, which is itself a non-profit corporation. SBCRI leases its own facility and all the testing equipment is owned by SBCRI. As is the case with WTCA, Qualtim, Inc. under a written contract manages and provides services, in terms of manpower, to SBCRI. As a point of similarity, many other organizations are managed by management companies, like the National Lumber & Building Material Dealers Association (NLBMDA), Metal Building Manufacturers Association (MBMA), WoodWorks and Wood Promotion Network. Structural components industry testing that is undertaken by SBCRI is funded jointly by WTCA and TPI under the terms of a written Testing Joint Venture Agreement. All of the test data and results from such testing is available to WTCA members. Given this organization, many have inquired about whether or not SBCRI can undertake for hire or proprietary testing, whether requested by a WTCA member or non-member. The answer is: Yes.

For those for hire or proprietary tests that are to be conducted at SBCRI, the person or entity requesting the testing will enter into a written contract with Qualtim that among other things clearly establishes that the testing and the test data and results shall be confidential and shall not be disclosed or used for the benefit of others. Qualtim will in fact contract to use efforts not to disclose such information. Qualtim will also provide and report test data and results only to the person or entity requesting the testing and such test data and results shall become the property of such person or entity and they may use the test data and results in any way they see fit in the conduct of their business.

SBCRI Testing Reports:

SBCRI, in cooperation with Qualtim, Inc., has developed what is being called our Testing and Engineering Report. Our goal in developing this report is to allow all of our SBCRI testing customers to have documentation that they can immediately use to provide product performance credibility in the markets they intend to serve. Since we have control over the contents of this analysis and reporting



process, our goal is to have this Testing and Engineering Report completed within 36 hours of the successful completion of testing.

Finally, SBCRI is also working closely with IAPMO and its Evaluation Service program. SBCRI is accredited by IAPMO for performing testing of all types of structural building components for typical structural applications.

In the near future, SBCRI will also be accredited as a testing facility by A2LA, which has been a testing facility accreditation service for over 30 years. For many years they were the only accreditation organization in the U.S. A2LA is the name in accreditation. When completed, SBCRI will be a recognized testing facility for those that recognize the Asia Pacific Laboratory Accreditation Cooperation (APLAC), the European Cooperation for Accreditation (EA), the Inter-American Accreditation Cooperation (IAAC), and the International Laboratory Accreditation Cooperation (ILAC).

Our hope over time is to develop close working relationships with customers and all of the various certification and evaluation organizations around the world. We have a very unique facility that can easily serve a wide variety of needs world-wide.

NEED CA\$H?


We can help by selling your excess machinery. Your excess machinery is posted on our website, is featured in many mailings and emails, and has great exposure at the BCMC Show. Wasserman & Associates provides financing and installation services to your buyers, pays you (the Seller) before shipping, and coordinates transportation...it is easy!

As your Equipment Broker, Wasserman & Associates adds 10% to 15% to your asking price as our fee. We charge nothing if you sell the equipment direct or through another broker. If you have excess machinery to sell, please contact Wasserman & Associates with the details.



Call Toll Free 800/382-0329, email to RodWass@aol.com or visit our website at www.wasserman-associates.com.

For reader service, go to www.sbcmag.info/wasserman.htm



For reader service, go to www.sbcmag.info/openjoist.htm

A Whole New Bag of Tricks

by Molly E. Butz & Kirk Grundahl, P.E.

s time progresses, building codes, engineering and design programs and construction materials are becoming more complicated and more sophisticated. And although structural building components have more than 50 years of tried and true performance behind them, they are still very new in the grand scheme of construction materials and there is still much for us to understand about their performance.

This is one of the reasons that the June 2007 opening of the SBC Research Institute (SBCRI), a 5,730 sq. ft. testing facility, was a monumental event. Developed to facilitate critical testing projects, SBCRI is helping our industry acquire more comprehensive knowledge about many complicated structure-related concepts, from how systems of building materials work together in a structure to how loads flow through these structures.

SBCRI is helping us simplify many of these concepts. For instance, Figure 1 illustrates a concept that has never been thoroughly understood by the construction community. That's right-for almost 60 years now, we have been engaged in what you might call a flow of loads guessing game.

> In the past, engineers have tested smaller elements to understand structural performance: one lumber member, one nailed joint, one truss plate, one truss joint, one steel member, one wall or one header. This information was then combined into an engineering model that applied the data derived from this small scale testing performance into a much broader array of engineering design capabilities. This led to standardized tables developed from theoretical equations that were intended to make

selecting the appropriately designed member a 30-second procedure for building professionals. A good example of these "tables" are the catalog truss design drawings of the 1960s and '70s, I-joist-sized selection tables, the IRC joist and rafter tables and the AISI steel beam tables. Soon the equations making up these tables made their way into Excel spreadsheets, making them easier to use and provide for greater accuracy. However, this new portable technology still relied on the same, previously established, simplified assumptions.

at a glance

RESEARCH

INSTITUTE

"One test is worth 1000 expert opinions."

-Tinius Olsen

- □ The vast resources of SBCRI have the ability to give us more answers than ever before about the nature of structural performance.
- □ In one case, SBCRI helped provide a timely and cost-effective solution to a structural problem that benefited everyone.
- □ In this situation, the analysis done at SBCRI allowed the building to remain open to the public while a structurally sound solution was executed.

SBCRI provides a way for our industry to go beyond the simplified assumptions based primarily on single element testing information. Full-scale, whole system testing will provide a far better understanding of the real flow of loads through any structural system, with less guessing. Until we understand exactly how loads flow through an entire structure, it will be impossible to precisely provide the optimal resistance to the real flow of loads. (See sidebar on page 36 for more details about flow of loads.)

Putting SBCRI to the Test

On December 21, 2007, an interesting "flow of loads" situation presented itself to SBCRI, just in time for the holidays. Until SBCRI opened, this sort of dilemma left industry professionals with limited alternatives, often followed by costly and risk averse engineering solutions. Continued on page 32

Figure 1





Photo 1. Buckled top chords of supporting trusses in piggyback system resulting from a failure to install diagonal bracing in top chord plane.



Photo 2. Bottom chords of "cap" trusses are deformed to same general shape as the top chords of the supporting trusses.



Photo 3. Broken top chord joint in one of the trusses. The diagonal brace attached to the web at this joint kept the webs from moving laterally with the top chord.

SBCRI: A Whole New Bag of Tricks Continued from page 30

This brings to mind a critical concern: What happens when a structural situation presents itself for which there are no previously defined prescriptive methods for solving the problem, or worse, the prescriptive methods of the past aren't an option? Let's take a look at how SBCRI is providing our industry with better information and a whole new supply of engineering options; truly accurate solutions that go beyond the old tricks of the trade.

Early last December, the staff at a ten-year-old commercial building contacted the building's contractor stating that the room dividing partitions in one area of their facility were stuck in their tracks and couldn't be moved into position. While attempting to correct the facility's issues by adjusting the upper tracks from inside the roof, the contractor realized that the cause of the partitions' performance problems likely stemmed from a much bigger issue.

After a brief inspection by the contractor, it was clear that numerous long-span piggyback trusses had been improperly installed in the large, middle section of the building. The portion of the supporting trusses directly beneath the cap trusses, essentially 12' tall x 40' long parallel chord trusses, had been installed without any permanent diagonal bracing in the top chord plane and insufficient continuous lateral restraint and diagonal bracing in the web member plane. In turn, this lack of diagonal bracing had allowed the top chords of the supporting trusses to buckle in the classic "S" shape. The top chords had buckled 7" out of plane on one side of the "S" and 5" out of plane on the other. (See photos 1-3.)

On December 19, the contractor, original component manufacturer and the building designer met at the site to assess the damage. Later in the week the component manufacturer called in a structural engineer to investigate the facility and analyze its structural integrity. It was uncertain what should happen next, but the outlook was grim.

The engineer's immediate recommendation was to close off the affected areas of the facility and begin working on a plan to straighten and properly restrain and brace the compromised trusses. This plan, as explained to the general contractor, would involve supporting the trusses from below and taking off of them as much load as possible. Then each buckled truss would need to be straightened back into plane, while replacing or repairing any truss that was, or would be, damaged through this process. All of the engineer's calculations indicated that the current trusses' S-curved top chords jeopardized the facility's safety and needed to be restored.

Both the contractor and the component manufacturer felt there had to be another way. In this case, at least, asking the owners of the commercial building to close down this critical area of their facility was going to be a huge financial liability. They pushed for alternatives to remedy the situation; could



Photos 4 & 5. In order to make this testing possible, once the foundation was set, each truss was manually distorted into an "S" shape to imitate the trusses installed in the building, and then braced to retain that shape.

anything be done with the original buckled trusses? Enter SBCRI.

On Christmas Eve Day, just three days after the engineer's inspection, the decision was made to use SBCRI to test a series of six trusses, constructed to simulate the trusses in the field, in order to find a better solution. In the meantime, an interim bracing plan was executed in the commercial building to keep the trusses from further deforming. With the cooperation of the original component manufacturer, the trusses were built and delivered to SBCRI by Thursday of Christmas week.

In the week following the New Year, the truss set-up, test fixturing, load cells, string pots and data acquisition were put in place and tested before the structure testing began. This can be a more difficult task than you might imagine and, for this project, was further complicated by the fact that the testing involved "S" buckled trusses. In order to make this testing possible, once the foundation was set, each truss was manually distorted into an "S" shape to imitate the trusses installed in the building, and then braced to retain that shape. (See photos 4 and 5.)

It's important to point out that there were differences between the actual components installed in the field and the trusses tested at SBCRI. However, the staff felt that they could replicate the field conditions adequately and conservatively using only the 40' truss length that was buckled, rather than reproducing the entire roof structure.

Once set up, manually-buckled and braced in the facility, the same "interim bracing plan" was implemented to mimic the field installation and testing began. SBCRI staff worked to determine the locations within the system that were most compromised by the buckled, out-of-plane configuration. Forces were applied through pneumatic actuators onto wiffle trees to evenly distribute the load; next, the loads coming into and going out of the structure were measured to ensure accuracy. Key deformations and lateral loads were evaluated along the way so the staff could fully understand how to best stabilize the six-truss test assembly. Essentially, the goal was to create a load-carrying system that would only deform vertically like a normal truss system deforms.

Practically limitless options meant that a large variety of tests could be run, from light 100-lb loads to a full design load of 18,315 lbs. Twenty-seven tests were performed in all, some 20- and 40-minute tests, others three- or six-hour shifts. Some Continued on page 34



For pricing & ordering information feel free to contact us at: **PRATT Industries**, Inc. 2979 W. Bay Drive, Belleair Bluffs, FL 33770 Phone: (727) 584-1414 • Fax: (727) 584-2323

E-mail: sales@prattinc.com www.prattinc.com

For reader service, go to www.sbcmag.info/pratt.htm

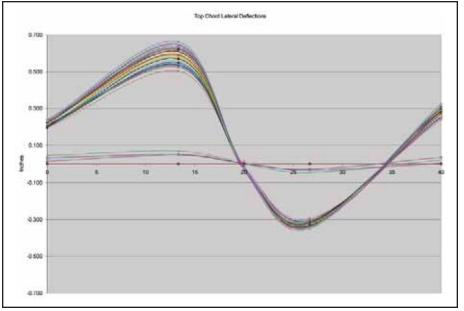


Figure 2. This chart shows the monitoring that was done of the deformations of the top chord of the truss at the deformation acquisition points of 0', 13.5', 20', 26.5' and 40'. This deformation was recorded multiple times during full design load applications over a total of more than 25 hours of load application when accumulated. The width of the series of lines is the range of deformation that this assembly experienced during the series of loading events over the 25 hours of load.

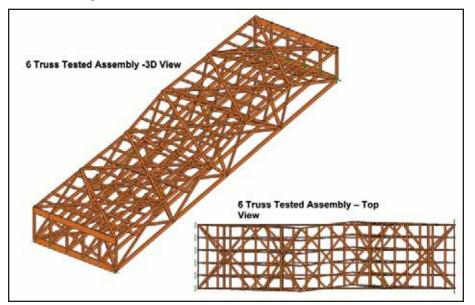


Figure 3. Top chord and web member plane bracing.

SBCRI: A Whole New Bag of Tricks

Continued from page 33

tests added small increments of weight every few minutes, while others held large amounts of load on the trusses over time.

It became clear, after the first series of testing, that the interim bracing plan was not going to be sufficient for maintaining longterm, sound, structural performance. The first in a series of new lateral restraint and diagonal bracing concepts was developed based on the load and deformation data gathered, and then another and so forth, each time refining the resistance to the loads and deformations that were being seen. The ultimate goal was to provide lateral restraint and diagonal bracing that

would stabilize the truss system in its current state while being easy to implement inside the roof. To accomplish this, over the next three weeks the lateral restraint and diagonal bracing thought process was revised, re-installed and tested twelve times. Once the final bracing plan was decided upon, the remainder of the testing focused on long-term hold tests to validate the final plan.

On January 28, 2008, the component manufacturer, along with the building contractor, made the trip to SBCRI to meet with staff and go over the results. Per the outcome of the numerous tests, the new plan would meet the goals, yet require significant diagonal bracing of the top chord and web member plane in groups of six truss sets similar to the test set-up in the facility. (See Figure 3.)

For all parties involved, SBCRI provided some eye-opening results, and as the reports were finalized in mid-February, less than two months after the initial discovery, it became clear how valuable our industry testing facility will be in the future. This isn't the first time a realworld situation like this has presented itself, but in this case the tools available in SBCRI helped to present a long-term solution that would not have been an easy or optimal option in the past. Before we had the ability to perform the evaluation needed through real-life testing, our industry professionals were limited to equations with simplified assumptions. For this unique scenario, SBCRI provided a recommendation that wrapped an accommodating and economically reasonable engineering solution around a potentially expensive and time-consuming repair.

Had these trusses been discovered a year ago without the advantage of SBCRI's testing, the most likely, best case scenario would have involved the engineer's major roof overhaul. In comparison, salvaging the original trusses saved time and money in a number of areas. SBCRI's flexible facility and staff's fast response time reduced what could have cost a small fortune to a minimum. When presented with a real life situation that raised numerous questions and concerns about how to fix an installation error in the field, SBCRI gave our industry the opportunity to put together a much better plan with a whole new bag of tricks. SBC

Supporting the Structural Building Component Industry's **Next Generation of Testing and Growth**

Thank you, SBC Research Institute sponsors. Your support helps advance the body of knowledge that will improve the structural integrity and cost efficiency of buildings, and ultimately increase the presence of building components in the marketplace.



Thank you to our SBC Research Institute sponsors for helping foster this new age for the industry


Alliance TruTrus, LLC - Tolleson, AZ Automated Building Components, Inc. - Chetek, WI Automated Building Components, Inc. - Sharon, WI Automated Building Components, Inc. - Montrose, MN Best Homes, Inc. & the Arquilla Family - Hazel Crest, IL Blenker Building Systems, Inc. - Amherst, WI Bluegrass Truss Company – Lexington, KY **California Engineered Structural Components Association** California Truss - Perris, CA Capital Structures Inc. - Fort Smith, AR Carpenter Contractors of America, Inc. - Belvidere, IL CompuTrus **Dansco Engineering, LLC Distribution Open Joist 2000 Canada** The Dow Chemical Company **Eagle Metal Products Finnforest USA-Engineered Wood Division** Hilti Inc.







iLevel-Trus Joist Commercial **International Paper Minnesota Truss Manufacturers Association** Nelson Truss, Inc. - Edgerton, WI Shelter Systems Limited - Westminster, MD Stan & Kelly Sias Simpson Strong-Tie Company Inc. Southern Nevada Component Manufacturers Association Stock Building Supply, Inc. Sun State Components, Inc. - North Las Vegas, NV Tri-County Truss - Burlington, WA Tri-County Truss - Longview, WA True House, Inc. - Jacksonville, FL **Truss Manufacturers Association of Texas** Truss Systems, Inc. - Oxford, GA **USP Structural Connectors** Wisconsin Truss Manufacturers Association WTCA - Kentucky



RESEARCH

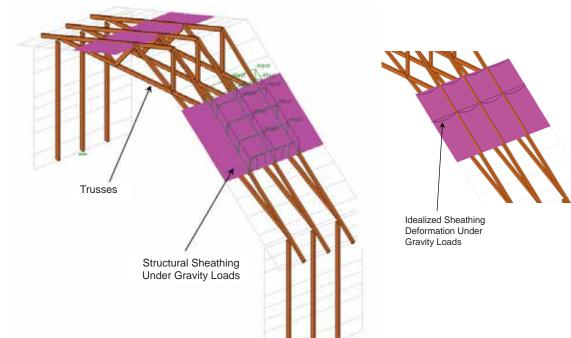


Understanding Flow of Loads

By Kirk Grundahl, P.E.

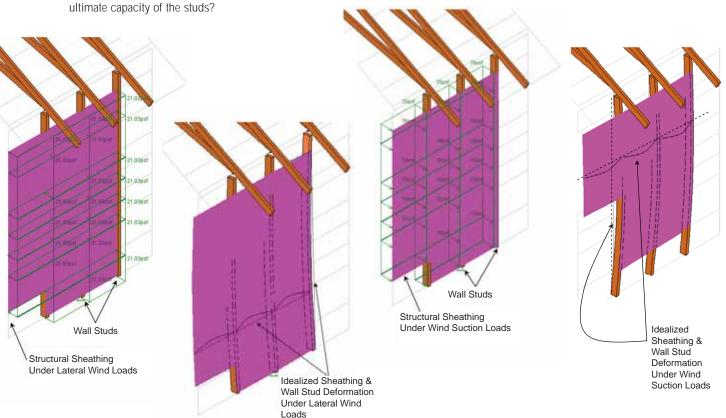
For those of us close to the SBCRI testing, there has been a metamorphosis in the way we think about engineering, especially as it relates to how loads flow through structures. The best way to understand this change is for each of you to consider the following questions:

Do you believe that 7/16" OSB roof sheathing is strong enough to adequately transfer environmental loads (e.g. snow) so that the trusses A. will reach and exceed their ultimate load carrying capacity? In other words, will the load carrying capacity of the OSB sheathing be able to transfer enough load to define the ultimate capacity of the trusses?



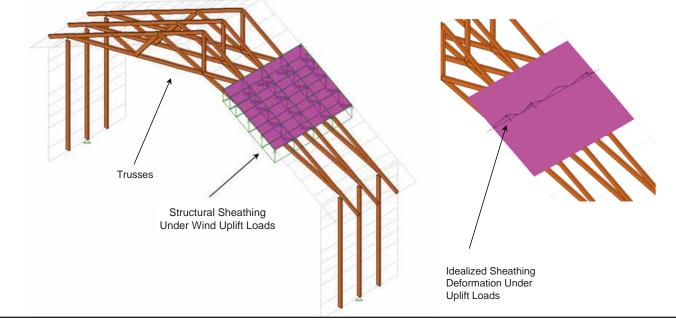
Do you believe that typical wall sheathing/siding is strong enough to fully transfer the wind loads so that the wall studs can be loaded to their ultimate capacity? In other words, will the load carrying capacity of the OSB sheathing be able to transfer enough load to define the

ultimate capacity of the studs?



Finally, do you believe that roof trusses placed on top of the walls will have no bearing on the ability of those walls and related connection • hardware to resist the lateral loads that are applied to those walls by wind?

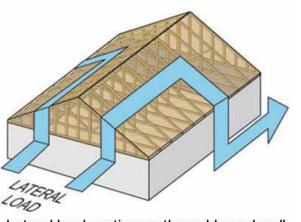
Do you believe that 7/16" OSB roof sheathing and its attachment is strong enough to fully transfer the uplift loads that are needed to be B. opplied to it to load trusses to their uplift capacity? In other words, will the wind suction that is applied to the sheathing be able to transfer enough uplift load to fail the trusses in an uplift-related failure mode?



ATERAL Oho

Lateral loads acting on the side wall

As you can imagine, this is just the beginning of a long list of questions that can be asked with respect to the flow of loads through the real-life building system. The answers generally make good common sense, yet the engineering we perform today does not generally look at the flow of loads in a global and comprehensive manner. At SBCRI we are excited about the future because we have learned so much in such a short period of time. Stay tuned and visit us often. SBC



Lateral loads acting on the gable end wall



When staffing a new plant, it's important to retain the employees you hire.

ast month in part 2 of our series we discussed several elements that should be considered during the layout and design of a new wall panel plant, and production assembly line. In part 3 of this series we will cover personnel hiring and training; and will look at the techniques that can be used to hire, train and keep the very best production, staff, and management personnel

An employee has the potential to become either your greatest or worst business asset! Hiring the best people available is one of the most difficult aspects of any business venture. Because the success and growth of your business is dependent on the people who surround you, this difficult task should be a top priority.

Hiring the best people should be a defined process; just like any guality control process you would set up when assembling components on the production line. As a new business owner, you will quickly find that labor costs are a significant expense to your business. After tracking the costs of interviewing, hiring, training, and providing wages and benefits, your goal should be to retain employees.

As with most things, your hiring process will require a delicate balance between securing the right amount of labor and finding the right worker for a particular job. This can be very challenging! However, there are a number of hiring best practices to guide you. There are common factors to consider when recruiting your staff. Make sure you are clear on your requirements before you start, then make sure you know enough about the person you've chosen before offering them a job!

Here is a "best hiring practices" checklist:

- 1. Prepare a written job description-before you do anything else. This should include the following:
- a. Function: What do you want to achieve at that workstation?
- b. Process: What are the steps required for completing the workstation task?
- c. Responsibilities: What additional duties will an employee be accountable for when at their workstation?
- d. Qualification Standards: What are the necessary skills to perform the workstation task?
- 2. Choose how and where to advertise. Choices include:
- a. Websites, in your shop window, recommendations from current employees, local newspapers, trade magazines/journals, staffing agencies, job fairs
- 3. Screen your applicants thoroughly. Have a short standard set of questions for each type of applicant (i.e., production, administrative, design, and management, etc.). Depending on the position, consider screening your applicants yourself on the telephone.
- 4 Once you have a list, arrange a face-to-face interview. It helps to have a colleague present at the interview so that two people can gather impressions of the interviewee, and compare them afterwards.
- 5. Make sure you are prepared for the face-to-face interviews with a set of questions to establish everything you need to know about the candidate. I have between 30 and 40 standard questions that I ask an interviewee covering four categories:

- a. General questions
- b. Behavior guestions
- c. Customer service questions
- d. End of interview questions
- 6. Check their references. It's amazing how many employers fail to do this!
- 7. Once you have chosen a candidate, make them an offer. Ensure that all the legally binding administrative formalities are completed.

Now that you have hired your new employee, what's next? Put them on the production floor to train with a veteran employee? That's one way...but what about trying something that gives new employees greater confidence, superior beginning production skills, and a genuine feeling of belonging within your organization?

In the wall panel shops I've managed, have required all new employees to attend classroom training before being allowed to work on the production floor. Management and design personnel are also required to complete this training. A good practice is to have a training program for each employee that covers both production methods and quality control procedures. The production portion should outline step-by-step processes and procedures required to cut, detail and assemble exterior, interior, and "specials" wall panels to +/-1/16"! It should be simple to understand, and clearly define each individual cutting, detailing, and assembly process.


Once the classroom training is completed, each new employee (including management and design personnel) spends one full day observing production at each work station. At this point in the training, new employees should have a solid plant-wide understand-

ing of the process flow; and the fundamental requirements and quality control standards expected when manufacturing wall panels! Next the new employee is positioned on his/her permanent workstation for on-the-job training with a gualified production worker.

There are many ways to approach training your new workforce. Don't hesitate to experiment with different training methods and involve supervisors and other managers to share their feedback on what works and what doesn't.

Tracking Performance

You may find that appraising the performance of new hires is helpful as a way to track progress and whether that person



EAGLE

Developed with a powerful design engine and created with a simplified user interface, TrueBuild® structural component software is setting a high standard in component design.

www.eaglemetal.com • 1-800-521-3245

- □ Appraising the performance of new hires is helpful in determining whether that person is a good fit for your operation.
- □ Your hiring process should balance securing the right amount of labor and finding the right worker for a particular job.

Engineered. Tested. True.

For reader service, go to www.sbcmag.info/eagle.htm

is a good fit for your operation. I hire new employees with the understanding that they are on probation for the first 90 days. During that 90 day probation period, a new employee will have three performance reviews; the first is at ten days (you should have a very good impression of an employee's performance after the first ten days), the second is at 60 days, and the third is at 90 days. The performance characteristics I evaluate are:

• Quality/quantity of work

- Safety/housekeeping
- Motivation/attitude
- Knowledge of work

Continued on page 40

Reduce Risk & Increase Revenue

Continued from page 39

- Problem solving/communication
- Attendance

If an employee is marginal at the end of their first ten days...let him/her go; don't prolong the agony and expense! The same holds true for 60 or 90 days. Remember, it costs a company too much money to keep marginal performers! Incidentally, I recommend having more detailed performance evaluation criteria for the 6- and 12-month personnel evaluations. Also, the hourly and staff employees should be evaluated on different subjects than management. Try not to miss a scheduled personnel evaluation period; the employee is generally looking forward to it, and you want to leave them with the impression that they are important to the company's success.

Compensation

Wall panel start-ups often ask about compensation for hourly employees. Realistically, there will be times when keeping your best hourly production workers may come down to wages. What can be done that is fair for everyone? Again, have a defined process for achieving higher levels of compensation! For example:

- Start everyone at the same hourly wage during the probation period.
- Set a minimum and maximum hourly wage schedule; with the maximum amount achievable based on performance.
- Eligibility for the first pay raise after the 90-day probation period
- Subsequent raises are reviewed every 6-12 months.
- Raises are based on performance appraisals...not longevity (time on the job).
- Consider an incentive program that is linked to production volume, quality, and/or safety record.

Having a hiring, training, and compensation process that can be replicated will give you less exposure to employee attrition, less product rework in the plant, and less warranty issues once the products have been delivered to the jobsite. You will also develop a reputation in your community of being a very fair and desirable place to work.

Next month we will discuss guality control and guality assurance throughout the manufacturing plant. SBC

Jim Boyle is a wall panel business startup and process improvement consultant. He has worked as a wall panel plant operations manager, sales manager and general manager, and has started facilities for two separate investment groups. Boyle can be reached at 541/771-7075 or imb@imb-panelman.com.

In God we trust, all others bring data.

-W. Edwards Deming, American Statistician

New product? Improvements to a current product?



Proprietary Confidential Testing





Call us today to develop your product's testing plan! Contact Peggy at (608) 310-6723.

www.gualtim.com/testing.htm

For reader service, go to www.sbcmag.info/gualtim.htm

IMMEDIATE SAVINGS. RAPID PAYBACK.

(FOLLOWED BY THE SLOW DEMISE OF YOUR COMPETITION)

PLANX[™] automated jigging saves you serious money right **now.** even if business is slow. But it also positions you for greater productivity even market dominance - once the housing sector goes up again.

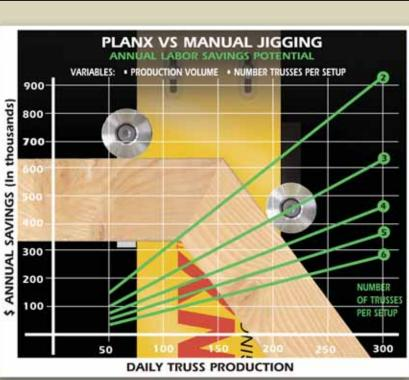
Here's why. When you install PLANX, good things happen right away. Like a 50% cut in labor costs. Like doubled truss production. And a typical payback of ten months for a single setup, two-shift operation.

But some of the benefits take a bit longer. Such as grinding down your competition.

Month after month, you'll increase output and maintain prices that your competitors can't match. In the long run, you'll prosper while they'll struggle.

PLANX jigs even the most complicated truss in less

than 30 seconds, so build time per truss is reduced to 3 - 5 minutes. (When combined with a Virtek laser system, build time is as low as 2.7 minutes per truss.) Most existing tables can be modified to accept PLANX, which also installs on new MiTek PLANX Ready Tables as well as new tables from other manufacturers.



PLANX vs. Manual Jigging

To get an idea of what your plant's approximate savings might be: 1. Apply your plant's Daily Truss Production numbers using the lower horizontal line. 2. Apply your average Number of Trusses Per Set-up in the right hand vertical column. 3. View your potential Annual Savings on the left hand vertical column using the intersect of 1 & 2.

A host of exclusive engineering details separate PLANX from its imitators. Side-byside puck design lets you position more pucks where you need them most (pitch breaks, inside or outside chords) for complicated trusses. PLANX software automatically optimizes the position of the pucks on the truss design for maximum advantage from each puck.

"Our PLANX system will pay for itself in less than a year."

Chris Moon, COO, Harbin Lumber, South Carolina

And PLANX adjusts for table inaccuracies - automatically and completely. In fact, with all these exclusives, your competition could have already installed PLANX in their plant.

Now you can finance your PLANX through MiTek with new interest rates from 0% to 7.9%, and periods from 12 to 84 months. Minimum qualifying purchase is now only \$60,000. With PLANX you'll save money now - and when the market turns around. But don't wait too long. After all, your competitors can read, too.

> Call 1.866.340.0392 www.mii.com/MatchPoint





Build Something Strong. Build Something Great.

Great companies are built on solid foundations. They develop insight. They choose strategies.

Great companies find business partners that understand their needs. The Alpine Truswal marks are a guarantee that your trusses are the best in the industry backed by comprehensive testing and visionary software. You can rely on our engineering integrity and unsurpassed customer service to handle all of the details so you can focus on what's really important growing your business.

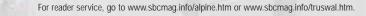


Call us.



Alpine Truswal 800-521-9790 www.itwbcg.com

ITW Building Components Group Inc.



Together, let's build something strong.

Let's build something great.

NEW! from your Equipment Team.



Better than ever!

The legendary ALS is famous for its speed, reliability and efficiency, turning a two-man job into a solo performance. And with its optional automated in-feed and out-feed queue system, the improvements are even more dramatic and so are your labor savings!

Take advantage of the NEW H.R. 5140 Tax Break for 2008!

Now, the ALS takes a quantum leap into the future

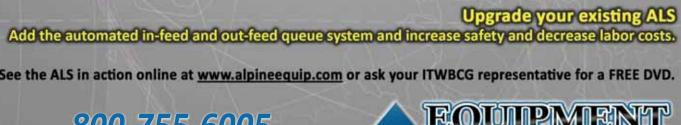
- Feed speed is nearly doubled
- Waste material is fed to the back of the saw; small parts delivered to the front

See the ALS in action online at www.alpineequip.com or ask your ITWBCG representative for a FREE DVD.

800-755-6005



Inkjet piece identification printing is now on the in-feed side, eliminating manual labeling and printing





The Power of the **Plant Tour Field Trip** Part 2 of 3

by Emily Patterson

Plant tours are one of the most effective and fun ways to educate your marketplace.



at a glance

- Going to see and learn something first hand from an expert is an effective way to learn about a topic.
- Plant tour attendees at an Illinois manufacturer's TTW event were awed by the custom engineering and code compliance involved in component design and manufacturing.
- □ A plant tour in New Hampshire led to an invitation for one manufacturer to present further component education for a local fire department.
- UWTCA staff can assist manufacturers setting up a plant tour in many ways: compiling targeted handouts, providing signage or qualifying the event for CEUs.

field trip is the highlight of just about any kid's school day. Even once we're adults, travelling to see and learn something first hand from an expert isn't just a fun change of pace, it's one of the best ways to learn about a topic. In the spirit of field trips, component manufacturers (CMs) are using plant tours to educate construction industry professionals about the structural building components industry. The second in a series on WTCA's Truss Technology Workshops (TTWs), this article looks at how CMs are bringing this TTW format to professionals and educating them about component construction by opening up their plants.

Educating Professionals

Plant tours stand out from other educational formats because tours can foster an environment to show the structural building components industry on a personal level. "They have a whole new appreciation for the level of engineering and guality that goes into trusses," said Tracy Roe of Stock Components in Hampshire, IL, about the way attendees reacted to tours that his plant has hosted.

In October 2007, on behalf of the WTCA-Illinois Chapter, Stock hosted a tour for members of the Arlington Heights Illinois Fire Academy, as the result of a Carbeck Structural Components Institute (CSCI) initiative to increase the number of tours offered to this audience. Last year, CSCI began contacting fire academies across the country to see if their members would be interested in attending a plant tour. The feedback was positive, so CSCI and WTCA worked with the local WTCA Chapters to pair interested groups with CMs.

During the tour, managers of the engineering, manufacturing, delivery/distribution and scheduling departments explained each area of the plant and addressed attendees' questions about the business. Roe said the group was particularly interested in the manufacturing process, and that the tour proved to be the perfect opportunity for attendees to see components in a new light. "They honestly came in thinking that trusses are like a commodity. They thought that someone calls up and says, 'I want some trusses' and we pull them off a shelf," said Roe, commenting that this is a common misconception about trusses.

Roe said attendees were impressed with the tour and the level of custom engineering and code compliance involved in designing and manufacturing components. It was eye-opening for the tour group. "[The firefighters] were surprised at the customization involved. Just as big a surprise was the level of guality control," he noted. Roe explained to the group that his plant is In-Plant WTCA QC certified. The Illinois Chapter also provided the group with binders of information about components created specifically for firefighters, which included a host of industry resources such as a Carbeck CD, fire service resources flyer, WTCA member listing and SBC articles.

Stock's tour also included a plant tour favorite—a plate pulling contest. This activity is a good way to get attendees involved so they can literally see and feel the strength of a truss joint. Not only is it fun, it is important to demonstrate the strength of the product to audiences who, like firefighters, tend to be skeptical toward the industry. "We took two 2x4s and spliced them together with a plate and had a hammer handy for them to try to pull them apart. That's a huge hands-on thing where they can see

What Are Component Plant Tour TTWs?

A component plant tour is a live walking tour through a component manufacturing facility led by the person most familiar with the facility-you! This makes the process easy because the person most knowledgeable, proud of and able to talk about the facility is involved. With stations situated throughout the tour, participants gain a first-hand understanding of the industry. Plant tours are appropriate for all groups because they illustrate that this is a hightech and creative industry with a commitment to quality that fosters built construction to be what it is today.

WTCA can help your facility plan, organize and put on a successful plant tour. WTCA staff is here to help in areas such as:

- Assisting with invitations
- Recommending and compiling handout packages
- Providing ideas and resources of stations at a tour, such as WTCA's barrel burn protocol

And just like any other live TTW, truss plant tour TTWs can qualify for continuing education (CEU) or professional development hour (PDH) credit for the group you are educating. WTCA staff can help qualify a tour for the specific CEU/PDH requirements of your audience. Be sure to contact WTCA in advance to allow time to research and complete the steps to qualify your tour.

To start planning your next plant tour, contact Trish Kutz at WTCA at 608/310-6768 or tkutz@gualtim.com.

how strong the plates are," said Roe.

At the end of the tour, attendees said they saw the value in other firefighters receiving the same training. "They were very appreciative," said Roe. And reaching out to this group also proved fruitful with a request to set up permanent training for the academy. Two of the attendees, who are in charge of training for the department, raised the idea of arranging additional tours. "In a follow up conversation, they said they would be interested in making this a regularly scheduled event as part of their yearly curriculum," said Roe.

TIP: Inviting groups into your plant often opens the door for ongoing educational opportunities that put a positive human face on our industry.

Changing Minds

Component manufacturers often credit plant tours with clearing up any misunderstandings that attendees may have about components. In September 2007, the WTCA-Northeast chapter hosted a plant tour for a half dozen instructors and administrators of the New Hampshire Fire Academy. Hosted at LaValley Building Supply in Newport, NH, the tour proved to be the perfect venue to help attendees take another look at components.

"A lot of them had never been to a plant where trusses were manufactured," said Chris Smith of LaValley. The tour followed a truss's progression from a stick of lumber all the way through the shop to a finished product and then followed up





with a live barrel burn demonstration based on protocol developed by WTCA. The chapter sponsored lunch for the group and handed out TTW folders that included a sample JOBSITE PACKAGE, along with BCSI B-Series Summary Sheets B5 through B11.

Smith said the tour changed some attendees' perceptions of trusses, noting, "A lot were amazed at how much goes into manufacturing them." He recounted how one attendee changed his mind about trusses as a result of the tour. Early in the day, Smith approached the attendee to see how he thought the tour was going. At that point, the attendee wasn't impressed. "He said, 'This isn't anything I haven't heard or knew already," explained Smith. During the course of the tour, that same attendee did hear and see things that were new to him. "By the end of the day, he was one of the gentlemen who asked if we could come to his department [for additional training] because he realized that there was a lot more to manufacturing components," said Smith.

A member of his local fire department, Smith knows first hand that the information firefighters receive about trusses is often cast in a negative light due to a lack of knowledge about our industry. He credits the plant tour format for giving firefighters exposure to new and accurate information. "A lot of times you give a presentation to the group and they say, 'That's just something you staged or set up,' but when you show it in front of them, they really see it," he said.

TIP: Having an employee in your operation who is also a volunteer firefighter host a plant tour for the fire service provides even greater industry credibility.

Educating the Next Generation

While tours often focus on educating today's construction industry professionals, they can also help educate the next generation. In December 2007, Florida Forest Products in Largo, FL hosted a tour for a class of CAD students from the Pinellas Technical Education Center (PTEC), a local trade school. The class instructor, a former contractor, had worked with Florida Forest Products previously, and approached the company to Continued on page 46



Truss Plant Tour TTWs... Continued from page 46

help supplement the class's course work on roofs.

"We showed what trusses are and how they relate to what they're learning in school," said Rick Cashman of Florida Forest Products. Since the attendees were CAD students, Florida Forest Products focused its tour on design. Cashman pointed out that this tour was structured a bit differently than tours they've traditionally done for audiences like firefighters because the technical school students already had a good understanding of CAD. "Normally we don't spend a lot of time in the design area. We skip to the fun stuff," joked Cashman. "I think many had some experience coming in but maybe didn't know all the details," he said, noting that one student had worked in a truss plant but hadn't been involved in design.

Highlighting how the company uses truss design software and AutoCAD, Steve Chesley, a senior truss technician and former PTEC student, showed a truss's development from design to manufactured component on the shop floor. Students were able to see how AutoCAD and the trade they are learning can be used in the business world. "We worked with our software and showed how we actually use AutoCAD," said Cashman. "We printed some shop drawings and cut sheets for jobs being built in the shop, so they could compare the sheets to the trusses being assembled." Florida Forest Products also worked with WTCA to customize a handout package for the students which included BCSI-B1, the Encyclopedia of Trusses, the How to Read a Truss Design Drawing TTB, Engineering Components for Efficient Framing and a Florida Forest Products brochure.

TIP: Introducing students to component manufacturing operations promotes careers in our industry and encourages industry knowledge so that wherever they work they will view our industry positively.

Addressing Industry Issues

While many tours aim to educate professionals about the industry and dispel any misconceptions they may have, plant tours are also a great way to address a specific issue. The Northeast Chapter and Reliable Truss & Components, Inc. in New Bedford, MA used a tour in March to open the lines of communication with a building labeling advocate. As anyone who has been involved with discriminatory truss building labeling initiatives can testify to, this is a topic that merits the attention of component manufacturers.

The idea for the tour came about last year when Chief Gallagher of the Acushnet, MA Fire/Rescue Department wrote an article in a local newspaper expressing his belief that trusses with long spans posed a greater safety risk to firefight-

ers than other types of building construction. In the article, Chief Gallagher also called on citizens to support a proposed building labeling bylaw that would require commercial and industrial buildings in the city with trusses to be designated with a specific label. The WTCA-Northeast Chapter rallied on this issue and had chapter member Doug Jeffers attend the hearing. The building labeling ordinance later passed, but the chapter pressed on, setting up the tour with Chief Gallagher to open the lines of communication and work toward building a relationship. Reaching out to the fire service is also a good way to expand the building labeling concept into one similar to the International Fire Code proposal that could enhance fire ground safety.

David Thomas of Reliable Truss says that a plant tour is just the venue for tackling a critical issue such as building labeling and giving an honest portrayal of the industry. "I'm hoping it's going to educate them about what actually goes into the whole process of making a truss that they encounter in the field." he said.

Bringing together attendees' experience with components along with manufacturers' background and expertise, plant tours give participants a much broader view of the industry. "I think the best thing, with any party, is to bring them in and physically show them what you do and what the industry does. It's not just me as a manufacturer; it's a whole industry behind what actually goes into manufacturing and the whole process of building trusses and shipping them," said Thomas.

TIP: Hosting a plant tour is the perfect opportunity to enhance dialogue and find common ground for current and future collaboration.

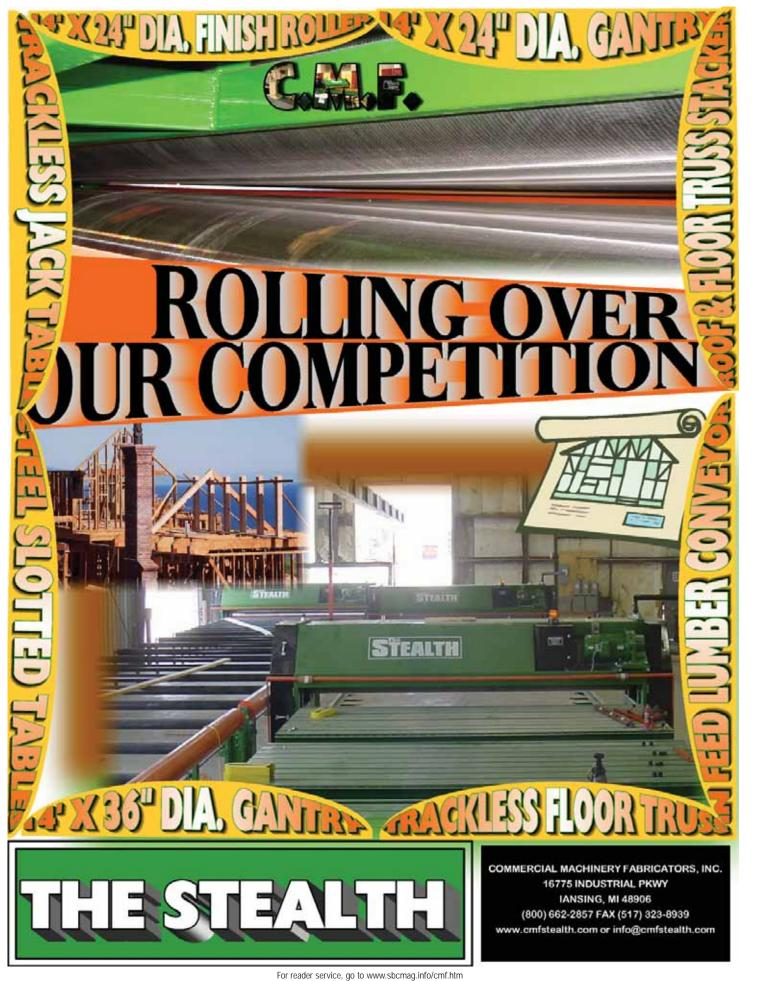
Resources for Hosting a Plant Tour

To help component manufacturers make the most of their plant tours, WTCA has developed a new section of the WTCA website-www.sbcindustry.com/planttour-offering information on how to host a successful tour. Presented as a how-to guide, this online tool walks members through the steps necessary to plan, coordinate and present a successful plant tour based on a tour's target audience.

"WTCA had some good ideas on the work stations and information and things other people had done," said Cashman. In preparation for his tour, Cashman reviewed a draft of the tour guide before it was added to the WTCA site.

Smith credits WTCA materials with helping his tour go so well. "There are resources out there so you don't have to do it all by yourself," he said. SBC

To view WTCA's truss plant tour guide, visit www.sbcindustry.com/ planttour. If you have questions about plant tours, contact Melanie Birkeland at 608/310-6720 (mbirkeland@qualtim.com) or Trish Kutz at 608/310-6768 (tkutz@qualtim.com).





So You Want Your Lumber Green?

What component manufacturers supplying commercial and residential jobs need to know before going green.

Above: The photo above is lumber certified through the Forest Stewardship Council (FSC). These boards are left over from a job recently done by Shep Campbell at Glaize Components in Winchester, VA.

at a glance

- □ There are two major green standards for commercial building, and two for residential construction are in the works.
- Before you can decide whether green is good for you, it's important to understand the standards and the system.
- □ To become authorized to handle certified lumber, evaluate proper identification of certified material, segregation of certified material, processing of certified material and thorough record keeping.
- UWTCA has a new webpage dedicated to the topic of green building: www.sbc industry.com/greenbuild.

by Sean D. Shields

Part 2

o build green, or not to build green? That is the question facing many commercial and residential builders today. Public awareness of the effects of environmental degradation, coupled with rising energy and electricity costs and less available open land, is beginning to create a viable market for "green" buildings. The first article in this series briefly introduced some of the major green building initiatives and the various forest certification programs available in the North America. With that background, this segment will discuss what you, the component manufacturer, will have to consider doing if you want to get in on the green building market.

You've undoubtedly heard the term "Chain of Custody" (CoC). It's used extensively in association with lumber certification systems specified in green building standards. It is the reason you will need to take steps to become gualified to handle the certified lumber required by a standard. True, CoC is simple in concept, but as you'll see below, the green building standards that employ CoC are not so simple.

Commercial vs. Residential

Previously, we touched upon the three major green building standards: the U.S. Green Building Council's (USGBC) Leadership in Energy and Environmental Design (LEED) Green Building Rating System, the Green Building Initiative's (GBI) Green Globes System and the National Association of Homebuilders' (NAHB) National Green Building Standard (NGBS).

For almost a decade, LEED and Green Globes have had viable point-based rating systems for new commercial projects. However, no equivalent rating systems for residential construction existed—until now. It appears residential green building standards are not far off, which makes this topic all the more timely for component manufacturers.

Just how timely is it? Since the first article in this series was sent to print-in early February-a residential LEED standard has been issued for public comment. Further, GBI announced in January that they are partnering with NAHB and making their proposed National Green Building Standard the residential standard for Green Globes. What does this mean? There are now two major standards for commercial buildings (LEED and Green Globes) and two being developed for residential (LEED and Green Globes/NGBS).

These new residential standards are apparently well timed. Ben Hershey, TruTrus, echoed the comments of other component manufacturers interviewed when he said, "during the current slowdown one national builder we work with is reviewing the products they offer, and they are considering the idea of offering homes certified by a green building standard once the market improves." However, they will need an approved residential standard to do it.

This article is not intended to be an evaluation or endorsement of these green building standards, but it's vital to explore these standards in greater depth so you can better evaluate whether you want to get involved in green building projects.

LEED Commercial & Residential Standards

LEED is a point-based rating system. For new commercial construction, there are 69 total points available. LEED certification designations are assigned using the chart provided in the margin. (Note: some specific commercial projects, public schools for example, use a slightly different scale.)

LEED Rating System for Commercial Construction:

26 to 32 points is LEED Certified 33 to 38 points is LEED Silver 39 to 51 points is LEED Gold 52 to 69 points is LEED Platinum

First, in order to gualify for LEED designation, builders have to fulfill seven mandates, which range from preventing pollution on the construction site to providing a space for storage and collection of recyclables.

It's a long list, and none of those mandates earn them a single point toward their designation. There are only two mandatory points, which relate to improving energy efficiency beyond an established baseline. The remaining 24 points can then be earned through a wide variety of methods or materials that range from installing ultra-efficient HVAC systems to using renewable or sustainable materials in their building framework.

For new residential construction, the proposed LEED standard is very similar. Again, it is point based with 136 total points available. The various LEED certification designations are assigned using the second chart in the margin.

LEED Rating System for Residential Construction:

45-59 points is LEED Certified 60-74 points is LEED Silver 75-89 points is LEED Gold 90-136 points is LEED Platinum

The standard is supposed to measure the overall performance of a home in eight categories: Innovation & Design, Location & Linkages, Sustainable Sites, Water Efficiency, Energy & Atmosphere, Materials & Resources, Indoor Environmental

Create straight & true fully-treated columns 3, 4, & 5 ply clamping capacity up to 40' long

Uses 2 x 6, 2 x 8, & 2 x 10's

Easy to load & run with a single operator

PLC controlled nailing

10-Ton hydraulic rams straighten columns before & during nailing sequence

Ejection & Stacking systems available, please inquire

Green Globes is also a point-based rating system. It is also quite progressive in that the entire certification process for builders can be accomplished using their online questionnaire-based software. For commercial projects, the points are based on seven areas of assessment: Energy, Indoor Environment, Site, Water, Resources, Emissions and Project Management. If you're supplying one of these jobs, you will likely play a role in just the Resources category.

The Resources portion of the Green Globes assessment is worth up to 100 points, and like LEED, is focused on renewable or sustainable materials. However, one substantial difference is that Green Globes considers the life cycle of materials while LEED does not.



For reader service, go to www.sbcmag.info/clark.htm. See additional ad on page 75.

Quality, and Awareness & Education.

While homebuilders will be concerned with all these categories, component manufacturers will likely only be involved in one area: Materials & Resources. In this regard, you have the potential to provide components that will qualify for points towards their certification designation.

Green Globes Commercial & Residential Standards

Their commercial standard is based on 1000 total points and certification designations are based on the percentage of points attained.

Green Globes Rating System for Commercial Construction: 85-100% is 4 Globes 70-84% is 3 Globes 55-69% is 2 Globes 35-54% is 1 Globe

As mentioned earlier, the Green Globes residential standard is Continued on page 50



Wall Panels... A great opportunity for growth.



Wall Panel Equipment and Accessories

Building Technology into your Craftsmanship sales@panplus.com • www.panplus.com • Toll Free 866.726.7587

For reader service, go to www.sbcmag.info/panelsplus.htm

So You Want Your Lumber Green?

Continued from page 49

now the NAHB's proposed National Green Building Standard. Powered by the same online questionnaire-based software, this standard uses criteria established through a collaborative process sponsored by the NAHB's Research Center.

This residential standard is not based on overall points, but rather point levels attained in each of seven areas: Lot Design, Preparation & Development, Resource Efficiency, Energy, Water, Indoor Environmental Quality, Operation, Maintenance and Homeowner Education, and Global Impact. For example, as the chart to the right shows, in order to obtain a Silver des-

ignation, you would have to earn ten points in Lot Design, 60 in Resource Efficiency, 62 in Energy Efficiency, etc, in each Guiding Principal. In addition, you would have to earn 100 additional points from any of the categories.

Due to NAHB's close involvement in the development of this standard, it is tied to the local green building initiatives sponsored by regional Home Builder Associations (HBAs). In cases where there is a local HBA green building standard, the HBA acts as an independent verifier or third-party agency.

Scoring Points

Assume your company has made the decision to proceed with supplying components built with certified lumber for either residential or commercial jobs. Your job is to help your customer score points. While at first glance there appears to be many ways to obtain a large number of points, in reality most builders are scraping points together to achieve their targeted green standard designation.

For example, they may qualify for 72 LEED points (three points shy of achieving a gold level) with all the work they've done on design, site development and energy use. They've maxed out those categories to where doing anything more would be cost prohibitive. So, now they're looking to obtain at least three more points somewhere else. They decide they want to use pre-fabricated roof trusses (worth one point), and if they can get them made with FSC-certified lumber, they can get two more points and with these three additional points they earn their LEED Gold designation.

Guiding Principal	Bronze	Silver	Gold
Lot Design, Preparation and Development	8	10	12
Resource Efficiency	44	60	77
Energy Efficiency	37	62	100
Water Efficiency	6	13	19
Indoor Environmental Quality	32	54	72
Operation, Maintenance and Homeowner Education	7	7	9
Global Impact	3	5	6
Obtain additional points from sections of your choice	100	100	100

With the Green Globes/NAHB residential standard, let's say a builder has 53 points under the Resource Efficiency category through other means, and their goal is to obtain the 60-point "Silver" designation. They receive three points for using pre-fabricated roof trusses, and three additional points if the trusses are made out of a renewable material like wood. That still leaves them with 59 points. However, they can qualify for four additional points if the wood is from a recognized certification program (all those listed below qualify). That will get them over the threshold with 63 points, well done.

Certifiably Certified

As the previous article discussed, there are a number of recognized forest certification systems available in North America. The most significant are: FSC (Forest Stewardship Council); SFI (Sustainable Forestry Initiative Program); PEFC (Pan European Forest Certification); ISO (International Organization for Standardization); CSA (Canadian Standards Association); and ATFS (American Tree Farm System).

Under the two proposed residential green building standards, pre-fabricated components made from wood will qualify for points whether the wood is certified or not. However, when points are at a premium, builders are looking for components made from certified sources. Currently, if they are trying to obtain a LEED designation, they are looking for FSC certified lumber because it is the only one recognized under LEED. Under Green Globes/NAHB's residential standard FSC, SFI CSA and ATFS are all recognized and treated the same.

If your builder customer is going for any

type of green certification, you are likely to find one of these acronyms in the job specs. Pay close attention to this prior to submitting a bid for the project.

As mentioned in the introduction, in order to provide components made with certified lumber, you have to become certified yourself. In essence, you must become part of the Chain of Custody (CoC). The CoC is a bureaucratic process that, in this case, documents the voyage of a stick of lumber from the moment the tree is cut down to the when it arrives on the jobsite as part of a component. It provides reasonable assurance to the builder/customer that the wood in the components provided is indeed from a forest managed by the approved certification process (FSC, SFI, etc.).

wood

plan Success

PENNSYLVANIA LUMBERMENS MUTUAL INSURANCE COMPANY



For reader service, go to www.sbcmag.info/plmins.htm

In talking with various component manufacturers, it is not difficult to become certified. However, it takes upfront money (approximately \$2500 for FSC), and may require some time to adequately document your manufacturing and delivery processes.

First, the cost: both FSC and SFI contract with approved third-party agencies to monitor and preserve their CoC. For example, FSC uses a company called SmartWood to inspect and certify manufacturers using FSC certified wood. If you want to become part of the FSC CoC, you hire SmartWood. SFI is very similar, although their list of approved third-party agencies is considerably longer.

With any of the certification processes, you will be required to assess four main areas of your operations: proper identification Continued on page 52



See the light and speed up productivity

Set up your jigging at the speed of light

Job file batching - controlled work flow Detailed reporting + daily labor evaluation Simplified building \rightarrow reduced labor training Increased adcuracy - fewer call backs Reduced setup times - increased production Exact plate placement - TPI conformance

> See immediate gains in profit-producing performance www.sl-laser.com

SL-LASER Systems 8325-J Arrowridge Blvd., Charlotte, NC 28273 Phone: 704-561-9990 Fax: 704-561-9994

For reader service, go to www.sbcmag.info/sl-laser.htm

So You Want Your Lumber Green? Continued from page 51

of certified material, segregation of certified material, processing of certified material and thorough record keeping. In other words, you will have to be able to adequately document how you will differentiate certified lumber from the rest of your stock from when it arrives at your facility until it is delivered to the jobsite. Shep Campbell, Glaize Components, said, "it was simple, we already had that process in place. We just handled [the FSC lumber] like we do our fire retardant treated lumber."

Once you become certified, you will need to find a distributor or mill to provide the specific certified lumber you require for the job. Some component manufacturers who had already

participated in this process suggested this may actually be the most difficult task. Brian Johnson, Structure Systems, explained, "I come from the lumber side of things and I know typical wholesalers and mills don't have a lot of FSC inventory, so it's sometimes a real pain to find. Eight out of ten times I can find SFI, a lot of engineered wood products are SFI certified, but FSC is difficult because their requirements are so rigid."

Shep added, "For our first job we needed FSC certified southern yellow pine, but according to our lumber coop there's only one mill in the U.S. that supplies it. We were able to get the wood from them, but they were able to dictate the terms of the purchase."

For your first green building job, there is the strong possibility you will have to inform the builder there will be an extra long lead time in providing the components. "For us, we estimate that between getting FSC certified and then ordering the special FSC lumber, it would add eight weeks onto the length of time for the first job we did," said Tom Lambertz, Roberts & Dybdahl, Inc.

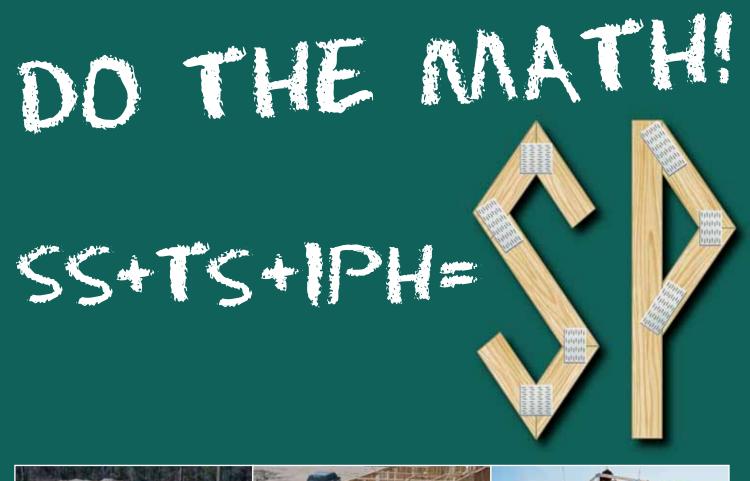
Overcoming Challenges

The green building movement is still relatively young. The leading commercial standards covered here are still being tweaked, and the residential standards are just being introduced for the first time. There is also plenty of debate in the scientific community, as well as with end users, as to what factors do and do not contribute to making a building truly "green." In addition, there's disagreement about how heavily these different factors should be weighed in relation to each other.

Yet, momentum appears to be growing behind these concepts, and it is a good time

to evaluate whether you want to begin participating at the leading edge of this trend. LEED and its requirement of FSC lumber currently has the greatest commercial market penetration, but the Green Globes/NAHB residential cooperative and it's acceptance of SFI and other readily available lumber may have an edge among home builders.

So the ultimate question for you is: To be certified, or not to be certified. Only you can answer that question. But if you have other questions about the green building movement, WTCA has developed a new webpage devoted to the subject, you can access it by going to www.sbcindustry.com and clicking on www.sbcindustry.com/greenbuild. SBC





Superior Strength + Top Stiffness + Ideal Plate Holding = Southern Pine



www.southernpine.com

504/443-4464 • Fax 504/443-6612 For reader service, go to www.sbcmag.info/spc.htm

information.

DISCOVER THE COST SAVINGS

when using Southern Pine, offering superior strength, stiffness, and plate-holding ability. The Southern Pine Council's brochure Southern Pine for Structural Components details these savings using a direct design comparison between lumber species for a typical project. Request or download your free copy at **www.southernpine.com**, your source for the latest Southern Pine lumber



Get to know the new leader of ITW Building Components Group.

ifteen years ago, Jim James went to work for a company called Illinois Tool Works (ITW). No one would have guessed back then that two of the component industry's largest manufacturing and software suppliers would one day be joined as part of ITW. Soon after Truswal Systems Corporation and Alpine Engineered Products came together in 2006, James was appointed head of the new ITW Building Components Group, a position he had unknowingly trained for his entire career. A fresh face to the industry, he has brought an equally fresh perspective to ITW.

For working at a large-scale international company, James' management style is surprisingly hands-on because he knows it works. "We can't help people in this industry if we don't get to know their businesses," he insists. Here, James talks about what will come of Truswal Systems and Alpine Engineered Products and why he feels so strongly about instigating changes that he believes will send ripples across all trades in the construction supply chain.

Here's more of my interview with Jim James.

SBC: Tell me about your background and how you came to ITW. After getting a degree, I started my career in engineering. I have worked in several different industries including metal fabrication, aerospace, construction adhesives and now component manufacturing. Previous positions include sales and various management jobs at production, sales, project and executive levels.

I've been with ITW for approximately 15 years now. My last position with ITW was in construction adhesives (drywall/subfloor adhesives). Almost two years ago, I accepted the position of Group President of ITW Building Components Group. My duties include worldwide management and coordination of the group's business units in the U.S., Canada, the United Kingdom, Asia, Australia, and South Africa.

SBC: A lot has changed in the past few years in the building components industry. What attracted ITW to the industry and where do you see us headed? The building components industry has come a long way since 1952. Yet there are still tremendous opportunities for those that are ready to take the next step and help the industry progress. ITW is leading the way by making changes that will create more overall value. We see the component industry as the driver of structural framing change.

SBC: What have the Truswal and Alpine acquisitions brought to ITW? Defragmenting the very fragmented construction industry is what attracted ITW to make a substantial investment in Truswal and Alpine. The investment will also strengthen the position of all ITW's construction products.

I will say that when we acquired Alpine our intention was to have it remain decentralized. With the steep decline in the market, we had to change our approach. While ITW doesn't usually roll-up different company operations, we combined the Truswal and Alpine manufacturing plants and sales forces to help cut costs and keep service levels high.

That said, we don't see any advantage in forcing customers to switch software brands.

Instead our programmers are cooperating, sharing the unique strengths of each brand to provide every one of our users more robust and effective software tools.

SBC: You talked about the industry being fragmented. What segments do you see coming together in near future? Everything and everyone within the construction industry can be better connected-engineers, component manufacturers, permitting authorities and so on-to eliminate waste as well as save time and money. The entire process is begging to be streamlined.

SBC: So who do you see coming together as the next step? For the whole industry to work together as one team we have to start with the design process. We see the creation of a robust 3D model that everyone can access as the critical first step. Once the 3D model is created, we can use it in every phase such as adding windows, doors, etc.integrating the complete process.

We are not proposing a new format; we are talking about making sure everyone is speaking a common language. We believe that when we are all talking the same language, we can eliminate waste in the process. That is why we bought Ameri-CAD and hsbCAD; both have products built on AutoCAD technology.

SBC: What is the biggest obstacle to making these changes? By far, getting people to look at things differently is the biggest challenge. Change will be necessary for all of us to grow as an industry. I am confident that ITW has the talent and resources to speed the transition and limit any pain.

Our long-term outlook is very positive. Even with many manufacturers currently experiencing less demand, over the next ten years most industry analysts are predicting that starts will be strong. As part of a \$16 billion company, ITW is fortunate to have the wherewithal to endure the current downturn. We look forward to working to bring about the positive change that will position our industry to be even stronger.

SBC: How will this help the produc-

tion side of our business? You saw it at this year's BCMC-from automated equipment to production information systems, data is driving everything in the office and the plant. We think the key is a common language that helps eliminate the possibility for slow-downs and errors.

SBC: So how will engineering be a


part of the solution? Engineering has always been and will continue to be the cornerstone of modern construction. It just makes sense to optimize everything in a building. To do that you need to understand forces down to the most finite detail; even how a single plate tooth will affect a truss. That is our specialty. Looking at it from that standpoint, it also makes sense to optimize the engineering process of home building.

I really believe the component industry is best suited to streamline the process and have the biggest impact in this market. That's because we're the only segment of the industry that touches all other trades. You can be sure that ITW will continue to create tools to help component manufacturers provide more value. Our focus is helping to grow the total market and bring more of the process into component manufacturers' hands.

SBC: How does the Building Components Group of a big company like ITW (with 750 businesses located in 49 countries) stay focused on serving the needs of manufacturers? The management team from the Building Components Group meets three times a year for indepth planning sessions and our CEO, David Speer, attends all of them. When we need capital for a new acquisition, he understands our business and our direction which helps us to get what we need and move quickly. Listening to our customers is key.

SBC: When you think about your future, where do ITW and the components industry fit? I entered this industry at the perfect time to help with change. I see a lot of opportunity for

- □ ITW formed its Building Components Group (BCG) following the 2006 acquisitions of Truswal and Alpine.
- □ Jim James heads the BCG, and brings a fresh perspective to the company.
- □ ITW believes the building components industry is poised to streamline parts of the construction process.



For reader service, go to www.sbcmag.info/anuprospect.htm

Alpine and Truswal customers to grow as we streamline construction processes. I am looking forward to being a part of the industry as we take on new and challenging issues.

SBC: It sounds like a very exciting time to be involved in the industry. This is an exciting time for everyone. When you break down the top builders in the U.S., small builders still make up the majority of the new construction going on in the country. Many small to mid-size component manufacturers are those builders' best suppliers. We can't lose sight of the importance of focusing on the future, because the market will rebound.

One big advantage of ITW coming into this industry is that we are the new kid. We're fresh and willing to invest in new things that will help this industry. We are coming at this in a nontraditional approach. We think it's an exciting time and a real opportunity for our customers. SBC



ALABAMA

Addison Truss & Building Supply, LLC Cleveland, AL • 205/274-8789 www.tidwellconstruction.com sam@tidwellconstruction.com

Ballard Truss Inc. Kellvton, AL • 256/234-4511 ballardtruss@charter.net Bennett Lumber Co. Piedmont Al • 256/447-9663

blumber@hiwaav.net Buettner Bros. Lumber Co., Inc

Cullman, AL • 256/734-4221 ageorge@buettnerbros.com Builders FirstSource/

Bama Truss & Components 🔻 🔶 Shelby, Al • 205/669-4188

www.bldr.com ioe.odgers@bldr.com Capitol Truss, Inc.

Wetumpka, AL • 334/567-9295 www.capitoltruss.com michael@capitoltruss.com

City Lumber Company Huntsville, AL • 256/533-0110 truss@citylumberco.com

Construction Components, LLC 🔻 Greenville Al • 334/382-2657 bossman@ccitruss.com

Contractor's Building Systems Madison, AL • 256/772-4920 www.cbstruss.com spotter@cbstruss.com

East Alabama Truss & Components, Inc. Centre, AL • 256/927-4540 obv3@tds.net

Gulf Coast Truss Theodore, AL • 251/653-1978 wilkinsontruss@bellsouth.net

John-Co Truss, Inc. Lineville, AL • 256/396-5006 iohnco12@centurvtel.net

Liberty Building Products LLC Grove Hill, Al • 251/275-8666 braybon@libertybp.com Mobile Lumber & Building Materials, Inc.

Bay Minette, AL • 251/937-8842 www.mobilelumber.com contact@mobilelumber.com

Modern Homes & Equipment Co. Mobile Al • 251/476-8343 www.modernhomesinc.net

Phillips Frame & Truss, Inc. Magnolia Springs, AL • 251/965-7179 dkneven@vahoo.com

Spruiell Truss Co. Sulligent, AL • 205/698-9800 spruiell@spruielltruss.com

Swift Supply, Inc Atmore, AL • 251/368-8800 www.swiftsupply.com dswift@swiftsupply.com

Trusswalk, Inc Arab, AL • 256/753-2948 trusswalkinc@otelco.net

Valley TrussWorks, Inc. Muscle Shoals, AL • 256/381-4334 www.valleytrussworks.com vbcbilly@bellsouth.net

ALASKA

Builders Choice, Inc. Anchorage, AK • 907/522-3214 www.bcialaska.com

April 2008

56

Spenard Builders Supply **V** Anchorage, AK • 907/261-9299 www.shsalaska.com pvanallen@sbsalaska.com Spenard Builders Supply

Anchorage, AK • 907/261-9151 www.pro-build.com Spenard Builders Supply Eagle River, AK • 907/694-3527

www.sbsalaska.com Spenard Builders Supply Kenai, AK • 907/335-1609 www.pro-build.com

vcampos@sbsalaska.com Soldotna, AK • 907/262-9143

www.pro-build.com bross@sbsalaska.com Spenard Builders Supply - Truss Plant

Big Lake, AK • 907/892-7766 www.pro-build.com vnadeau@sbsalaska.com

Spenard Builders Supply--Chugiak 🔺 Anchorage, AK • 907/688-4163 www.pro-build.com mstavenjord@sbsalaska.com

ARIZONA

84 Components 🖌 Chandler, A7 • 480/855-8284 woodj@84lumber.com Alliance Components, LLC Casa Grande, AZ • 602/344-6240 www.alliancecomponentsIIc.com joitzman@alliancecomponentsllc.com

Alliance TruTrus, LLC 🗸 🔻 Tolleson A7 • 602/252-1772 www.trutrus.com info@trutrus.com

Ballard Truss Elov, AZ • 520/464-1007 www.ballardtruss.com

Ballard Truss 🔻 Maver, AZ • 928/632-9300 www.ballardtruss.com mballard@ballardtruss.com

Ballard Truss 🔻 Snowflake, AZ • 928/536-4044 www.ballardtruss.com dscott@ballardtruss.com

Canyon State Truss, Inc. Gilbert A7 • 480/497-4530 www.canyonstatetruss.com

CTX Builders Supply V Phoenix, AZ • 602/353-8430

Desert Truss Inc. V Glendale, AZ • 623/516-0586 www.deserttruss.com

trussdude@aol.com Erickson Building Components Chandler, AZ • 480/627-1140 dwight@ericksoncompanies.com

Foxworth-Galbraith Lumber Company -District Office Mesa, AZ • 480/835-1031

www.foxgal.com Foxworth-Galbraith Truss Co. Gilbert, AZ • 480/926-0077 www.foxgal.com

Foxworth-Galbraith Truss Co. Sun City West, AZ • 623/214-9497 www.foxgal.com

Foxworth-Galbraith Truss Co. Tucson, AZ • 520/571-1445 www.foxgal.com

Foxworth-Galbraith Truss Co. Yuma, AZ • 928/345-2178

www.foxgal.com Foxworth-Galbraith Truss Co. -Prescott Valley Truss Dewey, AZ • 928/775-3300 www.foxgal.com

Grant Road Lumber Company, Inc. Tucson, AZ • 520/662-6100 rhw@grantroadlumber.com Holderness Supplies Tucson, AZ • 520/889-1300

egarcia@holdernesssupplies.com JMW Truss & Components 🖌 Yuma, AZ • 928/726-6811 www.jmwtruss.com rich@imwtruss.com

L & L Manufactured Components Tucson, AZ • 520/884-5355 www.aztruss.com willauvn@awest.net

Lumbermen's Building Centers Payson A7 • 928/474-5218 www.pro-build.com Phelps & Sons, Inc.

Cottonwood, AZ • 928/634-7541 mmphelps@phelpsinc.net Pulte Building Systems, LLC 🔻

Tolleson, AZ • 623/889-7135 tim.vermillion@pulte.com R & K Building Supply 🔻

Mesa, A7 • 480/892-1200 www.randkbuildingsupplies.com trusses@randkaz.com **Rhodes Homes Arizona** Golden Valley, AZ • 928/565-4300 www.rhodeshomes.com mpriddy@rhodeshomes.com

Schuck Component Systems, Inc. Glendale, AZ • 623/931-3661 www.schuckaz.com

Select Build/Glendale Truss 🖌 🔻 Glendale, AZ • 623/934-9144 www.selectbuild.com

bob.barrette@selectbuild.com Sierra Truss LLC Sierra Vista, AZ • 520/378-2374 stm52@theriver.com

Stock Components-Kingman Kingman, AZ • 702/355-1083 Sun State Components 🖌 🔻

Kingman, AZ • 928/757-2700 www.sunstatecomponents.com sunstate@frontiernet.net

Sun State Components, Inc. 🖌 🔻 🔺 Surprise, A7 • 623/584-8151

www.sunstateaz.com tsl@sunstateaz.com Truss Design

Colorado City, AZ • 928/875-8787 Truss Fab, LLC Glendale A7 • 623/215-2738 www.truss-fab.com

dean@truss-fab.com Trussco 🔻 Mesa, AZ • 480/889-3200 TRUSSCO ID@MSN COM

Trussway Phoenix V Chandler, AZ • 602/273-7323

www.trusswav.com U.S. Components, LLC 🖌 🔻

Tucson, AZ • 520/882-3709 www.us-components.com keith.azlin@us-components.com Western Truss & Components V

Flagstaff, AZ • 928/527-0066 mitch@westerntruss.com

Structural Building Components Magazine

Western Truss & Components 🔻 Lake Havasu City, AZ • 928/505-6591 Younger Brothers Components

Glendale, AZ • 623/979-1111 www.vbcco.com Yuma Truss Company Yuma, AZ • 928/344-3566

vumatruss@primenet.com ARKANSAS

Capital Structures, Inc. 🗸 🔻 Fort Smith AR • 479/783-8666 www.capstructures.com sspradlin@capstructures.com Capital Structures, Inc. Springdale AR • 479/725-2112 www.capstructures.com dmill@capstructures.com

Contractor's Truss Systems, Inc Cotter AR • 870/435-5655 www.contractorstruss.com cts@northarkansas.net

Davis Hill Truss Company LLC Mt. Holly, AR • 870/554-2229 kcd@wildblue.net Davis Roof Truss Mfg Company

Texarkana, AR • 870/773-6866 Gator Joist, LLC Fort Smith, AR • 479/641-2407

www.gatorjoist.com Gazaway Lumber Company. Inc. Paradould AR • 870/236-7666 www.gazawavace.com

gazace@gazawavace.com H & T Truss Mill, Inc. Arkadelphia AR • 501/384-5249 httruss@catc.net

Latco Structural Components 🖌 🔻 Lincoln, AR • 479/824-3282 www.latcowoodtruss.com mswope@latcoinc.com

Pine Grove Wood Products Harrisburg, AR • 870/578-2766 fwroberts@sbcglobal.net Square One Truss, Inc.

Fayetteville, AR • 479/439-0320 www.square1truss.com bhughes@square1truss.com Structural Building Components

Van Buren, AR • 479/922-4722 CALIFORNIA

84 Components 🔻

Hesperia, CA • 760/949-5144 williamsb@84lumber.com

84 Components 🖌 Sacramento, CA • 916/386-8444 kinge@84lumber.com Advanced Truss Systems, Inc.

Lancaster, CA • 661/940-8100 All Truss Inc. Sonoma, CA • 707/938-5595

alltruss@hughes.net Aloha Lumber & Truss, Inc.

Ramona, CA • 760/788-9450 www.alohatruss.com redline@tns net

Anderson Truss North Highlands, CA • 916/971-2342

Anderson Truss Company 🔻 Dixon, CA • 707/678-163

Anderson Truss-Visalia 🔻 Visalia, CA • 559/651-7800

sevans@baytruss.com

Bay Truss, Inc. Richmond, CA • 510/232-0937 www.bavtruss.com

✓ In-Plant WTCA QC Certified ▼ Truss Technician Training (TTT) Participant 🔺 Operation Safety Plant Certified ◆ Cold Formed Steel Council (CFSC) Member

www.sbcmag.info

BMC West Corporation

Fresno, CA • 559/456-9637 www.bmcwest.com frausto@bmcwest.com

BMC West Corporation Modesto, CA • 209/545-0736 www.bmcwest.com Brown & Honeycutt Truss Systems, Inc. Hayward Truss, LLC

Homewood Truss 🔻

HMR

www.haywardlumber.com

rpinson@haywardlumber.com

Homecraft Building Materials

Weaverville, CA • 530/623-5225

Marysville, CA • 530/743-8855

Riverside, CA • 951/300-1758

San Jose, CA • 408/573-8521

Inter Mountain Truss Co., Inc.

Oakdale, CA • 209/847-9184

Cathedral City, CA • 760/202-3699

Las Plumas Lumber & Truss Co., LLC

Longfellow Lumber Company, Inc.

Mead Clark Truss Company, Inc.

Santa Rosa CA • 707/576-3333

Meek's Lumber & Hardware

Redding, CA • 530/244-6335

Stockton, CA • 209/463-1313

OB Lumber Inc. Truss Division V

Riverside, CA • 951/681-2211

Vallejo, CA • 707/562-3540

Chico, CA • 530/893-0112

Sanger, CA • 559/876-3630

bkircher@lasplumas.com

Latham Truss, Inc. 🔻

lathamtruss@aol.com

M.C. Truss, Inc.

www.mctruss.com

www.meadclark.com

www.meeks.com

NexFrame LP

tymiked@meeks.com

www.nexframe.com

www.oblumber.net

rdonnini@nexframe.com

Fresno, CA • 559/442-0652

venser@besmerconst.com

Piedmont Lumber & Mill Co.

Tracy CA • 209/832-8400

hbub@piedmontlumber.com

Piedmont Lumber-Truss Division

Calpella, CA • 707/485-8781

tcarlev@piedmontlumber.com

Bishop, CA • 760/873-6845

Select Build NorCal Truss

Olivehurt, CA • 530/740-7906

Riverside, CA • 951/275-8890

normans@selecttruss.net

Poway, CA • 858/486-2471

john.brousseau@selectbuild.com

San Fransico, CA • 415/627-9100

SelectBuild Construction, Inc.

Sierra Foothills Truss Company

www.sierrafoothillstruss.com

info@sierrafoothillstruss.com

sierraprebilt@sbcglobal.net

Thermal CA • 760/397-4122

Spates Fabricators, Inc.

Sierra Pre-Bilt, Inc.

www.spates.com

david@spates.com

Grass Valley, CA • 530/477-5242

Grass Valley, CA • 530/477-8787

www.selectbuild.com

www.piedmontlumber.com

Roof Components, Inc.

roofcomp@squish.us

thelser@khillc.com

Select Truss 🔻

SelectBuild

JMW Truss & Components

bryanw@homewoodtruss.com

Inland Empire Truss, Inc

dmeier@inlandtruss.com

Inland Valley Truss, Inc.

www.inlandtruss.com

imt@thevision.net

www.imwtruss.com

iohn@imwtruss.com

lallen@inlandtruss.com

www.inlandtruss.com

Santa Maria, CA • 805/928-7441

Newport Beach, CA • 949/270-3625

Hesperia, CA • 760/244-8887 www.bhtruss.com mhough@ix.netcom.com Builders Choice, Inc.

Huahson, CA • 209/883-8000 www.bcitruss.com soverholtzer@bcitruss.com **Building Materials Holding Corporation**

Lake Elsinore, CA • 951/277-4023 Cal-Asia Truss 🔻 Concord, CA • 925/680-7701 www.cal-asia.com info@cal-asia.com

California Truss Company

Central Valley Builders Supply

Napa, CA • 707/261-7928

Central Valley Truss Company

Woodland CA • 530/309-3700

Durham, CA • 530/342-5844

Corona, CA • 951/479-9525

rbnutting@centexhomes.com

Visalia, CA • 559/334-1300

El Centro, CA • 760/352-0615

marcm@imperialstores.com

DixieLine Lumber Truss Division

National City, CA • 619/263-6161

Dolan Building Materials, Inc. 🔻

Sacramento CA • 916/383-6501

El Dorado Truss Company, Inc. 🔻

Placerville CA • 530/622-1264

Erickson Building Components

Roseville, CA • 916/774-1115

Escondido Roof Truss Co., Inc.

San Marcos, CA • 760/744-4040

Dixieline Lumber Company

Construction Framing Specialists

Perris, CA • 951/657-7491

www.caltruss.com

kenc@caltruss.com

www.cvbsupply.com

bobj@cvbsupply.com

iratekin@cfschico.com

www.centexhomes.com

CTX Builders Supply 🔻

www.pro-build.com

www.dixieline.com

dtruax@dixieline.com

www.eldoradotruss.com

edtruss@sbcglobal.net

www.escondidotruss.com

info@escondidotruss.com

San Jose, CA • 408/225-4186

Del Rey, CA • 559/888-2097

Gang-Nail Truss Co., Inc.

Fresno CA • 559/261-3051

Gang-Nail Truss Co., Inc.

Visalia CA • 559/651-2121

www.gangnailtruss.com

timr@gangnailtruss.com

Tracy, CA • 209/835-5584

www.gehrigcomponent.com

General Truss Company, Inc.

Ventura, CA • 805/659-2520

kevin@goldenwoodtruss.com

Hayward Lumber Company, LLC

Monterey, CA • 831/643-1900

www.goldenwoodtruss.com

www.haywardlumber.com

April 2008

www.generaltruss.com

Goldenwood Truss Corp

Gehrig Component Framing V

Christian@gehrigcomponent.com

Sacramento, CA • 916/388-9300

Evergreen Supply

Fresno Truss LLC 🔻

fresnotruss@iuno.com

CTX Builders Supply

Stock Components-Lancaster V Lancaster, CA • 661/827-1323

brian.barrick@stocksupply.com Stockton Truss 🔻 🔶

Stockton, CA • 209/464-7358 travisn@stocktontruss.com

Stone Truss Company, Inc. Oceanside, CA • 760/967-6171 www.stonetruss.com

garv@stonetruss.com Structural Wood Systems Ridgecrest, CA • 760/375-2772 sws@iwvisp.com

T N Truss Components V Chatsworth, CA • 818/700-0041 T.C. Truss, Inc. Salinas, CA • 831/663-8787

www.tctruss.com tctruss@mbay.net

The Truss Company, Inc. Banning, CA • 951/922-2532 thetrusscompany.banning@verizon.net

Thomas Home Center V McKinleyville, CA • 707/839-3222 www.ThomasHomeCenter.com tcr@northcoast.com

Tri State Truss Corp. 🔻 Needles, CA • 760/326-3868 tristatetruss@frontiernet.net

Tri-K Truss Company 🔻 Porterville, CA • 559/784-8511 www.tri-k-truss.com larrv@tri-k-truss.com

TrusFrame V Rancho Cucamonga, CA • 909/484-4800 www.trusframe.com rhanna@trusframe.com

TrusPro, Inc. 🔻 Guadalupe, CA • 805/343-2555 www.truspro.com truspro@truspro.com

Truss Systems Manufacturing Brea, CA • 909/381-6377 Trussway, Ltd.

Roseville, CA • 916/677-1837 Trussworks

Palm Desert, CA • 760/341-2232 Trusswork@aol.com

Universal Forest Products, Inc. Thornton, CA • 209/794-8750

Universal Truss, Inc. Fontana, CA • 909/823-9500 www.ufpi.com customerservice@ufpi.com

Villa Truss 🖌 🔻 Lodi, CA • 209/333-7117 www.villatruss.com duane@villatruss.com

Western Wood Fabricators Flverta, CA • 916/991-4400

www.wwftruss.com contact@wwftruss.com Williams Lumber, Inc Sacramento, CA • 916/383-1615

Wright Truss Co. Inc. Lancaster, CA • 661/949-1652 COLORADO

84 Components 🖌 Henderson, CO • 303/288-1490 steini@84lumber.com A.C. Houston Lumber Co.

Durango, CO • 970/385-1855 http://www.achoustonlumber.com durango@houstonlumber.com

Alpine Lumber Co. / Truss West Montrose CO • 970/249-0801 www.alpinelumber.com

BMC West Corporation Centennial CO • 303/744-6161

BMC West Corporation 🔻 Colorado Springs, CO • 719/574-7325 www.bmcwest.com hoehne@bmcwest.com **BMC West Corporation** Evergreen, CO • 303/674-3301

BMC West Corporation Fort Collins, CO • 970/482-1510 BMC West Corporation Fort Lupton, CO • 303/857-4391 www.bmcwest.com

msmith@bmcwest.com **BMC West Corporation** Pueblo, CO • 719/544-0001 Building Components LLC

Platteville, CO • 970/785-2229 Chase Lumber Truss Division 🔻 Aurora, CO • 303/363-1010

CHASETRUSS@aol.com Colony Truss 🔶

Commerce City, CO • 303/287-9341 www.colonymetal.com sbechtholdf@colonymetal.com

DMS Building Components, Inc. Colorado Springs, CO • 719/632-7271 Fort Collins Truss

Fort Collins, CO • 970/484-7313 smartrabit@aol.com

Foxworth-Galbraith Lumber Company Colorado Springs, CO • 719/471-4500

Foxworth-Galbraith Truss Co. Delta, CO • 970/874-5522

Front Range Panel, Inc. Lafavette CO • 303/227-0040 ioelh@frontrangepanel.com

Home Components Aurora, CO • 303/307-1441 www.homelumber.com

Hope Lumber & Supply Co. Arvada, CO • 303/424-7716 www.pro-build.com

KeyBuild Solutions, Inc. 🔻 Denver CO • 303/293-8787 jcalhoon@keybuildsolutions.com McWebb, Inc.

Loveland, CO • 970/667-6365 mcwebbinc@qwest.net

Pro-Build V Longmont, CO • 303/485-9894 www.homelumber.com

Rigid Component Systems Longmont, CO • 720/652-4800 www.rooftruss.com greg@rooftruss.com

Sterling Component Systems Sterling, CO • 970/522-2464 strcomps@kci.net

Stock Components Denver, CO • 303/286-8800 ckostelecky@jmbdenver.com

Stock Components-Colorado Springs Colorado Springs, CO • 719/785-6301

Stock Components-Denver Denver, CO • 303/289-5461

Structural Component Systems, Inc. Greeley, CO • 970/378-1559 www.scstruss.com gkebbekus@scstruss.com

TEAM Panels International V Englewood, CO • 303/935-8575 www.teampanels.com gmiller@teampanels.com

TrusFab. Inc. New Castle, CO • 970/984-2336 **UBC Timber Roots Truss Plant** Dolores, CO • 970/565-9207 www.pro-build.com cortez.co@timberroots.com

United Frame Works, LLC Grand Junction, CO • 970/254-8839 www.unitedframeworks.com steve@unitedframeworks.com

Universal Forest Products, Inc. Denver, CO • 303/399-9972 www.ufpi.com customerservice@ufpi.com

Universal Forest Products, Inc. Lafavette CO • 303/666-6800 www.ufpi.com customerservice@ufpi.com

Universal Forest Products, Inc. Windsor, CO • 970/686-5631 www.ufpi.com customerservice@ufpi.com

Ward-Vonne Inc. Truss Division Commerce City, CO • 303/286-7511 www.ward-vonne.com ward-vonne@gwest.net

Wholesale Truss Company, LLC Grand Junction, CO • 970/241-1500 smitchell@wholesaletruss.com

CONNECTICUT

Truss Manufacturing, Inc. Newington, CT • 860/665-0000 www.trussmfg.com mario@trussmfg.com

Truss Tech, Inc. 🖌 🔻 Stevenson, CT • 203/452-0111 www.stevensonlumber.com

Universal Component Corporation Branford, CT • 203/488-7207 rob@universalcomponent.com

DELAWARE

All-Span, Inc. 🔶 Bridgeville, DE • 302/349-9460 www.allspaninc.com rgriffith@allspaninc.com

Bradco / Wickes V Bear, DE • 302/834-4466 www.bradcosupply.com

iwolohan@bradcosupply.com Sam Yoder and Son, Inc.

Greenwood, DE • 302/398-4711 www.samvoder.com trusses@samyoder.com Universal Forest Products, Inc.

Georgetown, DE • 302/855-1250 www.ufpi.com customerservice@ufpi.com

Warren Truss Company Newark, DE • 302/368-8566

warrentruss@comcast.net **FLORIDA**

41 Truss Spring Hill, FL • 813/996-3981 www.41truss.com plans@41truss.com

Anderson Truss LLC Lake City, FL • 386/752-3103 andersontrss@comcast.net

Atlantic Truss Company, Ltd. Fort Pierce, FL • 772/465-7073 ifetzeck@atlantictruss.cc

Bruce Component Systems, Inc. 🔻 Lecanto, FL • 352/628-0522 des z@tampabay.rr.com

Builders FirstSource V Bunnell FL • 386/437-3349 www.buildersfirstsource.com pete.potter@bldr.com

Builders FirstSource Jacksonville, FL • 904/772-6100 www.buildersfirstsource.com

Builders FirstSource V Lake City, FL • 386/755-6894 www.buildersfirstsource.com

Builders FirstSource Pinellas Park, FL • 727/548-4785 www.buildersfirstsource.com Mark.Blahnik@buildersfirstsource.com

Builders FirstSource V Sanford, FL • 407/322-0059 www.buildersfirstsource.com Tammi.Pettis@Buildersfirstsource.com

Builders FirstSource 🔻 Tampa, FL • 813/621-9831 www.buildersfirstsource.com stephen.santos@bldr.com

Builders FirstSource -Treasure Coast Truss 🔻

Fort Pierce, FL • 772/468-8160 www.buildersfirstsource.com dominic williams@bldr.com BWC Truss, Inc

Groveland, FL • 352/429-9429 don.bwctruss@earthlink.com

April 2008

58

Carpenter Contractors of America Winter Haven, FL • 863/294-6449 www.carpentercontractors.com jimp@carpentercontractors.com

Casmin, Inc. / HQ 🖌 🔻 Leesburg, FL • 352/343-0680 www.casmin.com sales@casmin.com

Casmin, Inc. / Lady Lake Facility 🔻 Leesburg, FL • 352/343-0685 www.pro-build.com

Casmin, Inc. / Tavares Facility 🖌 🔻 Leesburg, FL • 352/343-0680 www.pro-build.com Causeway Lumber Company, Inc Bonita Springs, FL • 239/992-3423

Causeway Lumber Company, Inc. Fort Lauderdale, FL • 954/763-1224 www.causewavlumber.com sales@causewavlumber.com Causeway Lumber Company, Inc. Stuart, FL • 772/781-2332 Central Florida Truss Bartow, FL • 863/533-0821 cftbartow@earthlink.net

Chambers Truss, Inc. **V** Fort Pierce, FL • 772/465-2012 www.chamberstruss.com mail@chamberstruss.com

Crown Structures, Inc. 🔷 Jacksonville, FL • 904/924-8164 crwnstrc@bellsouth.net

Crowther Roofing and Sheet Metal of Florida 🔶 Ft. Myers, FL • 239/337-1300 www.crowther.net blakef@crowther.net

CTX Builders Supply 🔻 Plant City, FL • 813/305-1300

Deco Truss Company, Inc. Princeton, FL • 305/257-1910 www.decotruss.com mariojr@decotruss.com

Delta Truss, Inc. Pensacola, FL • 850/474-1187 www.deltatrussonline.com richard@deltatrussonline.com

East Coast Lumber 🔻 Fort Pierce, FL • 772/466-2480 www.eastcoastlumber.com ftptruss@eastcoastlumber.com

East Coast Lumber - Truss Division 🔻 Melbourne, FL • 321/254-1581 www.eastcoastlumber.com melbtruss@eastcoastlumber.com Fernandina Lumber & Supply Co Fernandina Beach, FL • 904/261-3641

www.fernandinalumber.com Florida Forest Products Largo, FL • 727/585-2067 www.ffptruss.com

engineering@ffptruss.com Florida Keys Truss, Inc. Marathon, FL • 305/743-5333

kvaughn418@bellsouth.net Florida Roof Truss Company Ocala, FL • 352/732-4245

henrvia@msn.com Florida Truss & Fabricators, Inc. Vero Beach, FL • 772/567-1593 flatrusfab@aol.com

Freeport Truss Co. Inc. 🔻 Freeport, FL • 850/835-4541

Granger Truss 🔻 Jacksonville, FL • 904/781-4119

www.grangerlumber.com ap@grangerlumber.com HD Supply Lumber & Building Materials Brooksville, FL • 352/796-7232 www.coxlumber.com keith.poe@coxlumber.com HD Supply Lumber & Building Materials Clearwater, FL • 727/535-6435 www.coxlumber.com hugh.leisure@coxlumber.com

HD Supply Lumber & Building Materials Fort Myers, FL • 239/593-5600 HD Supply Lumber & Building Materials Naples, FL • 239/593-5600 www.coxlumber.com dave.adkins@coxlumber.com HD Supply Lumber & Building Materials Palm Bay, FL • 321/724-1994 www.coxlumber.com amzad.khan@coxlumber.com HD Supply Lumber & Building Materials Punta Gorda, FL • 941/575-2250 www.hdsupplyinc.com jim.dixon@coxlumber.com

HD Supply Lumber & Building Materials Sanford, FL • 407/323-6990 www.coxlumber.com jim.smith@coxlumber.com

HD Supply Lumber & Building Materials Sarasota, FL • 941/922-0731 www.forest-products.com fpstruss@aol.com

HD Supply Lumber & Building Materials V St Petersburg, FL • 727/327-4503 www.coxlumber.com robert.scott@coxlumber.com

HD Supply Lumber & Building Materials Tampa, FL • 813/248-6731 www.coxlumber.com

dave.brown@coxlumber.com HiTek Truss 🔻 Brooksville, FL • 352/797-0877

Hope Lumber Brandenton, FL • 941/746-2161 www.pro-build.com

Hope Lumber & Supply 🔻 Pensacola, FL • 850/432-1421 www.pro-build.com

Johnson's Lumber & Supply, Inc. Tallahassee, FL • 850/562-2178 ilumb98@aol.com

JW Trusses Cantonment, FL • 251/943-7597 iwtfla@gulftel.com Kimal Lumber Compan Nokomis EL • 941/484-3996 www.kimallumber.com rmatto@kimallumber.com

Kimal Lumber Company Venice, FL • 941/484-3996 www.kimallumber.com pambrose@kimallumber.com

Lumber Unlimited Jacksonville, FL • 904/356-5440 www.lumberunlimited.com dave@lumberunlimited.com Lumber Unlimited

Palatka, FL • 386/328-1437 Manatee Lumber Co. Bradenton, FL • 941/755-3789

cbrown3851@aol.com Manning Building Supplies 🔻 Jacksonville, FL • 904/268-8225 www.mbs-corp.com JaxTruss@mbs-corp.com

Manning Building Supplies 🔻 Ocala, FL • 352/387-2572

Manning Building Supplies Orlando, FL • 407/295-1891 www.mbs-corp.com

Manning Building Supplies 🔻 St Augustine, FL • 904/829-6467 www.mbs-corp.com

Metal Component Truss, Inc. 🔶 Fort Myers, FL • 239/985-0775 www.metalcomponenttruss.com larry@metalcomponenttruss.com Midstate Roof Truss & Timber Ocala EL • 352/622-7252 midstatett@earthlink.net Mid-State Truss Co. Lakeland, FL • 863/665-1309 info@midstatetruss.com Naples Lumber & Supply Company, Inc.

Naples, FL • 239/643-7000 www.napleslumber.com

In-Plant WTCA QC Certified Truss Technician Training (TTT) Participant A Operation Safety Plant Certified + Cold Formed Steel Council (CFSC) Member

Structural Building Components Magazine

Raymond Building Supply Corp. North Fort Myers, FL • 239/731-8300 www.rbsc.net

Raymond Building Supply Corp. North Port, FL • 941/429-1212 www.rbsc.net men@rbsc.net

Ridgway Roof Truss Company, Inc. Gainesville, FL • 352/376-4436 www.ridgwaytruss.com sales@ridgwaytruss.com

Santa Fe Truss Company, Inc. High Springs, FL • 386/454-7711 wootton@sprynet.com Scosta Corporation

Belle Glade, FL • 863/381-3634 veno@scostacorp.com

Scosta Corporation 🔶 Sebring, FL • 863/385-8242 www.scostacorp.com

Scosta Corporation 🔻 🔶 Winter Haven, FL • 863/381-5646 SCT Crescent City 🔻

Crescent City, FL • 386/698-2789 SelectBuild

Sunrise, FL • 954/346-4066 www.selectbuild.com SelectBuild Distribution

Florida Components V Fort Pierce, FL • 772/409-1011 www.selectbuild.com tony.harris@selectbuild.com

Seminole Trusses, Inc. Midway, FL • 850/575-0102 trusses@seminoletrusses.com

Space Coast Truss Inc. Delray Beach, FL • 561/499-1090 www.sctruss.com sctruss@bellsouth.net

Space Coast Truss Inc. 🔻 Ocala EL • 352/732-5002

Space Coast Truss Inc. Rockledge, FL • 407/632-7511

Space Coast Truss-Palm City 🔻 Palm City, FL • 772/781-8104 ggelatt@sctruss.com

Stark Truss Company, Inc. Bradenton, FL • 941/755-5165 www.starktruss.com

Stark Truss Company, Inc. 🗸 🔻 Rockledge, FL • 321/639-3475 www.starktruss.com greg.savage@starktruss.com

Steel Technology & Design 🔶 Lakeland, FL • 863/665-2525 Stock Components - Recker Highway Winter Haven, FL .

Stock Components-Apopka Apopka, FL • 407/299-1522 www.stockbuildingsupply.com

Stock Components-Boca Raton 🔻 Boca Raton, FL • 561/391-5956

Stock Components-Brooksville Brooksville, FL • 352/796-0096

Stock Components-Groveland V Groveland, FL • 352/429-3662 Carlin@abm.bz

Stock Components-Haines City Panel Haines City, FL • 863/422-1334 www.stocksupply.com judy.strickland@stocksupply.com

Stock Components-Hudson Hudson, FL • 727/868-1874

Stock Components-Panama City Panama City, FL • 850/872-2400

Stock Components-Sanford V Sanford, FL • 407/323-2100 Stock Components-West Palm Beach Mangonia Park, FL • 561/844-1710

Stock Components-Winter Haven 🔻 Winter Haven, FL • 863/294-0611 sales@abm.bz

Stock Components-Winter Haven Recker Hwy Winter Haven, FL • 863/293-1700

www.sbcmag.info

Superior Truss Systems Doral, FL • 305/591-9918 iduarte@superiortrusses.com

Taunton Truss. Inc. Wewahitchka, FL • 850/639-2337 tauntontruss@gtcom.net TJ Truss Corp 🔻

Builders Truss Mfg 🔻

kahuna@btruss.com

www.citadelbuilding.com

gpoole@citadelbuilding.com

Construction Components, Inc.

Cornelia, GA • 706/776-6656

constructioncomponents@alltel.net

Georgia Mountain Components 🔻

Gilmer Building Components Inc.

www.gilmerbuildingcomponents.com

HD Supply Lumber & Building Materials

HD Supply Lumber & Building Materials

HD Supply Lumber & Building Materials 🔻

Oakwood, GA • 770/534-0364

Ellijay, GA • 706/698-4224

Jackson, GA • 770/504-7240

Norcross, GA • 770/813-2200

Pooler, GA • 912/330-9991

Dearing, GA • 706/595-8004

Lavonia, GA • 706/356-2460

Lavonia, GA • 706/356-5041

cmoon@harbinlumber.com

Lavonia, GA • 706/356-4600

Midway, GA • 912/884-4848

Magbee Contractors Supply

Auburn, GA • 678/425-2600

Mulherin Lumber Co. Inc.

Evans, GA • 706/736-2039

www.mulherinlumber.com

North Georgia Truss Inc. 🔻

Qualitycraft ▼ Atlanta, GA • 770/703-8292

LaGrange, GA • 706/884-1700

trusses@robertscomponents.com

Sunny Side, GA • 770/229-9711

Griffin GA • 770/228-4999

www.specialtystructural.com

Sterling Building Systems

www.SterlingBldg.com

sullenstruss@alltel.net

Taylor Truss, Inc.

www.taylortruss.com

www.tbsgatl.com

jstewart@taylortruss.com

Lakeland, GA ·

Specialty Structural Products, Inc.

Structural Wood Systems of Georgia 🔻

Kennesaw GA • 770/427-3742

www.structuralwoodsystems.com

Sullens Truss Company, Inc. V

Palmetto, GA • 770/463-4589

Total Building Services Group

Marietta, GA • 770/499-8382

mcolcombe@southernstructural.com

info@structuralwoodsystems.com

Dawsonville, GA • 706/864-8491

Cartersville, GA • 770/387-4227

spasr@comcast.net

steven@ngtruss.com

www.iwhomes.com

Robert's Components

Spalding Truss, Inc. 🔻

ngtruss.com

r.kellev222@comcast.net

Lake Shore Truss, Inc.

www.lakeshoretruss.com

www.harbinlumber.com

Load Star / Lavonia 🔻

www.harbinlumber.com

loadstar@alltel.net

www.magbee.com

Load Star / Midway 🔻

www.harbinlumber.com

carnesc@magbee.com

loadstar@coastalnow.net

lkshore@alltel.net

Load Star

contact@gamtn.com

gbci@ellijay.com

www.wmsbros.com

www.wmsbros.com

Kelley Truss, Inc.

www.btruss.com

Woodbine, GA • 912/729-2283

Citadel Building Products, LLC V

Thomasville, GA • 229/226-6440

Fort Pierce, FL • 772/466-3388 www.tjtruss.com twhite@tjtruss.com True House, Inc. 🖌 East Palatka, FL • 386/325-9085

True House, Inc. dba True Truss 🖌 🔻 Jacksonville, FL • 904/757-7500 www.truehouse.com

Truss Systems LLC Bunnell FL • 386/437-4410 trusses@bellsouth.net

Orlando, FL • 407/857-2777

Titusville, FL • 321/383-0366

www.trusswav.com

www.trusswood.net

general@trusswood.net

ustruss@ustruss.com

www.classictruss.net

www.ufpi.com

www.ufpi.com

W. Kost, Inc.

wkost@gate.net

W. W. Truss Co. Inc.

W.B. Howland Co., Inc. 🔻

www.wbhowland.com

Live Oak, FL • 386/362-1235

cweitzel12000@yahoo.com

www.wakullatrusses.com

carol@wakullatrusses.com

Tampa, FL • 813/887-3664

Tampa, FL • 813/887-4510

Oakland, FL • 352/429-3639

www.westorangelumber.com

ron@westorangelumber.com

Kennesaw, GA • 770/428-5622

Winder, GA • 770/307-9788

erik.norman@hopelumber.com

Barnesville, GA • 770/358-2800

Bloomingdale, GA • 912/748-7528

Brand Vaughan Lumber Company, Inc. Tucker, GA • 770/414-9876

www.bankstonlumber.com

Bragg Enterprises, Inc.

jrbragg@bellsouth.net

www.bvlumber.com

April 2008

rfrench@bvlumber.com

Builders FirstSource V

Atlanta, GA • 770/613-0002

www.buildersfirstsource.com

chuck@bankstonlumber.com

A & A Truss Company, Inc.

info@jasperlbr.com

www.pro-build.com

Atlanta Truss

Bankston Truss

West Orange Truss 🔻

johngoley@westcoasttruss.com

johngoley@westcoasttruss.com

Wakulla Lumber and Trusses

Crawfordville, FL • 850/926-8919

West Coast Truss, Inc. - Clearwater Office

West Coast Truss, Inc. - Tampa Office 🔻

GEORGIA

Universal Forest Product

Vero Beach, FL • 772/567-3152

Universal Forest Products, Inc.

Universal Forest Products, Inc.

customerservice@ufpi.com

Ocala, FL • 352/687-3956

customerservice@ufpi.com

Universal Forest Products, Inc.

Palm City, FL • 772/286-3700

Ormond Beach, FL • 386/673-0441

Tampa, FL • 813/914-0274

Auburndale, FL • 863/965-2566

Trusswood Inc.

U.S. Truss, Inc.

Trussway, Ltd. - Southeast Division V

West Palm Beach, FL • 561/686-4000

Truss Specialties, Inc. Conyers, GA • 770/483-1622

Truss Systems, Inc. 🖌 🔻 🔶 Oxford, GA • 770/787-8715 www.trusssystemsinc.com rbrown@trusssystemsinc.com

Truss Tech Industries, Inc. Buford, GA • 770/271-1347 www.trusstechind.com sales@trusstechind.com

TrussMart Building Components 🔻 Glennville, GA • 912/654-4047 rdeloach@trussmart.com

Trussway, Ltd. - Southern Division 🔻 Acworth, GA • 770/975-5777

Universal Forest Products, Inc. Folkston, GA • 912/496-3735 www.ufpi.com customerservice@ufpi.com

Universal Forest Products, Inc. Jefferson, GA • 800/779-0936 www.ufpi.com

customerservice@ufpi.com Universal Forest Products, Inc. Moultrie, GA • 229/985-4009 www.ufpi.com

customerservice@ufpi.com Universal Forest Products, Inc. Union City, GA • 770/472-3050 www.ufpi.com

customerservice@ufpi.com Valley Components, Inc. **V**

Columbus, GA • 706/689-3259 Warner Robins Supply Truss Division

Warner Robins, GA • 478/328-6597 www.wrsupply.com Wausau Homes, Inc.

Lakeland GA • www.WausauHomes.com Wheeler's

Cumming, GA • 706/233-4157

Wheeler's 🔻 Rome GA • 706/232-2400 www.wheelers.com phyllis.jenkins@wheelers.com

HAWAII

AMT Truss 🖌 Kapolei, HI • 808/682-8844 www.amttruss.com rettlam@earthlink.net

Big Island Truss Mfg Corp Hilo, HI • 808/982-7555 bitmc@hawaiiantel.net

Honsador Truss dba Ariel Truss Hawaii, Inc. 🔻 Kapolei, HI • 808/682-2017

Honsador Truss Hilo 🖌 🔻 Hilo, HI • 808/961-6000

Honsador Truss Kapolei 🖌 🔻 Kapolei HI • 808/682-5859 HPM Building Supply 🔻

Keaau, HI • 808/966-5466 www.hpm-hawaii.com hpmkeaau@gte.net

Island Truss Lihue, HI • 808/245-3990 vickers@hawaiian.net

Precision Truss, LLC V Kapolei, HI • 808/690-1222 keatruss@yahoo.com

Truss Systems Hawaii, Inc. Kahului, HI • 808/877-0036 sales@trusssys.com

IDAHO

Baldy Truss Company Sandpoint, ID • 208/263-2356 jeff9999@verizon.net BMC West 🔻

McCall, ID • 208/634-1114 BMC West Corporation **V**

Idaho Falls, ID • 208/523-6691 www.bmcwest.com BMHC Boise, ID • 208/331-4300

www.bmhc.com

Structural Building Components Magazine

Building Components of Idaho 🔻 Nampa, ID • 208/442-9500 corev@bcofi.net

Building Materials Holding Corporation 🔻 Shelley, ID • 208/357-3460 www.bmcwest.com Coeur D'Alene Builders Supply

Coeur D Alene, ID • 208/667-6481

Cramer Truss Co., Inc. Nampa, ID • 208/466-4343 mike@cramertruss.com

Franklin Building Supply V Jerome, ID • 208/324-8161

Gem State Truss Co. Inc. Nampa, ID • 208/461-1234 www.gemstatetruss.com gst@gemstatetruss.com

Idaho Truss & Component Co. 🖌 🔻 🔶 Nampa, ID • 208/442-9500 www.idahotruss.com

Mountain Truss and Components, Inc. Idaho Falls, ID • 208/528-7305 will@mountaintrussif.com

Mountain West Components, Inc. **V** Jerome, ID • 208/324-2800 iacksond@mwtruss.com

Northwest Building Components, Inc. Rathdrum, ID • 208/687-9490

Roberts Truss, Inc. **V** Mountain Home, ID • 208/587-9396 rtruss@mindspring.com

Standard Truss and Supply, LLC Rexburg, ID • 208/624-8787 atruss@aol.com

Stock Components-Boise 🖌 🔻 Boise, ID • 208/426-8797

Stock Components-Coeur D'Alene 🗸 🔻 Coeur D Alene, ID • 208/765-3307

Stock Components-Idaho Falls V Idaho Falls, ID • 208/528-2309 erik.nyholm@StockSupply.com

Summit Truss 🔻 St Anthony, ID • 208/624-0333 TrussTek Inc.

Bonners Ferry, ID • 208/267-7471 www.trusstek.com sales@trusstek.com

Trussworks, Inc. Idaho Falls, ID • 208/522-8787 trussworks@cableone.net

Valley Truss Company, Inc. Boise, ID • 208/362-1089 jason@valleytruss.com

Western Truss Inc V Boise, ID • 208/342-6228 scott@westerntrussinc.com

ILLINOIS

Alco White, Inc. 🔻 Jacksonville, IL • 217/245-1144 www.alcowhite.net alcwhite@irtc.net

Alexander Lumber Co. Aurora, IL • 630/844-5123 www.alexlbr.com

Amwood Homes South Beloit, IL • 608/365-8868

Anderson Truss Co. Inc. 🔻 Pittsburg, IL • 618/982-9228 atruss@verizon.net

Atlas Components, Inc. Rockford, IL • 815/332-4904 mkarceski@atlasci.com

Bear Creek Truss, Inc. Tuscola, IL • 217/543-3329 www.bearcreektruss.com bearcreek@one-eleven.net

Best Homes, Inc. 🗸 🔻 Hazel Crest, IL • 708/335-2000 www.besthomesinc.com s.arguilla@besthomesinc.com

Bradco Supply Wickes Lumber Vernon Hills, IL • 847/367-3913 www.bradcosupply.com jbavester@wickes.com

In-Plant WTCA QC Certified Truss Technician Training (TTT) Participant A Operation Safety Plant Certified + Cold Formed Steel Council (CFSC) Member

Carpenter Contractors of America -

dba R & D Thiel ▼ Belvidere, IL • 815/544-1699 www.rdthiel.com howardg@rdthiel.com

Central Illinois Truss, Inc. ▼ Morton, IL • 309/266-8787 michael_rassi@hotmail.com

Chester Construction Supply, Inc. Chester, IL • 618/826-5063 www.chesterconstructionsupply.com barry@chesterconstructionsupply.com Coach House Inc.

Arthur, IL • 217/543-3761 jimyoder@coachhousegarages.com Component Systems Illinois LLC ▼

Eleroy, IL • 815/235-7176 grich@componentsys.com Cortland Components Cortland, IL • 815/754-1000

www.alexlbr.com alco12@earthlink.net Edward Hines Lumber Co.

Buffalo Grove, IL • 847/353-7700 www.hineslumber.com mhines@hineslumber.com

Fischer Lumber Company East Alton, IL • 618/259-7434 fischertruss@piasanet.com

Harrisburg Truss Co. Harrisburg, IL • 618/253-8787 dheil@ll.net

Hundman Truss & Wall Systems Leroy, IL • 309/962-2281 Hundman Truss & Wall Systems Monticello, IL • 217/762-9332

www.hundmanlumber.com Hundman Truss & Wall Systems Normal. IL • 309/275-8630

Jack Walters & Sons, Corp. dba Walters Building Fairfield, IL • 618/842-2642 www.waltersbuildings.com waltersbuildings@waltersbuildings.com

K B C Truss Inc. Newton, IL • 618/783-8481 tclatfelterKBC@mchsi.com

Okaw Truss, Inc. Arthur, IL • 217/543-3371 www.okawtruss.com Eschrock@okawtruss.com Precision Framing Systems

Montgomery, IL • 630/892-2575 www.pfs1.biz pplazek@pfs1.biz Rehkemper & Son

Springfield, IL • 217/787-4214 Rehkemper & Son, Inc. -

Component Division **V**

St Rose, IL • 618/526-2269 www.rehkempers.com Roberts & Dybdahl, Inc.

Granite City, IL • 618/797-1220 www.robertsdybdahl.com

Roberts & Dybdahl, Inc. Milan, IL • 309/787-1733 www.robertsdybdahl.com washenhurst@robertsdybdahl.com

Roof Structures New Baden, IL • 217/324-6661

R-Squared Construction Inc Freeport, IL • 815/232-7433 www.r2components.com

deanr@r2components.com SelectBuild Hanover Park, IL • 630/736-0200 mike.henningson@selectbuild.com

Southern Truss Co., Inc. Harrisburg, IL • 618/252-8144 trusssouthern@yahoo.com Stock Components-Hampshire ✔ ▼

Hampshire, IL • 847/683-5000 www.seigles.com seigles@seigles.com

Superior Truss & Panel, Inc. Markham, IL • 708/339-1200 www.superior-truss.com bryce.welty@superior-truss.com

April 2008

60

Tempo Components ▼ Kirkland, IL • 815/522-3888 www.tempocomponents.com stevek@tempocomponents.com Timber Roots

Decatur, IL • 217/428-4447 Truss/Slater Virden, IL • 217/965-4911

truss@royell.net U.S. Truss, Inc. Heyworth, IL • 309/473-2703 www.ustrussco.com mike.ruff@usbuildingcomponents

U.S. Truss, Inc. ▼ Springfield, IL • 217/529-4849 www.ustrussco.com kcowgill@ustrussco.com

W. Kost, Inc. Gilberts, IL • 847/428-0600 www.wkost.com strutna@wkost.com Walnut Components, Inc.

Princeton, IL • 815/875-3811 wcis@ivnet.com Walnut Custom Homes, Inc.

Walnut, IL • 815/379-2151 www.walnutcustomhomes.com wch@walnutcustomhomes.com Wausau Homes, Inc. Charleston, IL •

www.WausauHomes.com Wheeler Lumber L.L.C. Rock Island, IL • 309/787-1729

www.wheeler-con.com cmielke@wheeler-con.com INDIANA

84 Components ✓ ▼ Tipton, IN • 765/675-9652 vanderpoolj@84lumber.com Borkholder Buildings & Supply, LLP Nappanee, IN • 574/773-3144 www.borkholder.com borkinf@borkholder.com Carter Components

Pittsboro, IN • 317/892-6476 www.carterlumber.com Carter-Lee Building Components

(A Pro-Build Company) ✓ ▼ Mooresville, IN • 317/834-5380 www.carterlee.com sstroder@carterleebc.com Classic Truss

Clarksville, IN • 812/944-5821 www.classictruss.com classic@aye.net Contract Lumber

Brownsburg, IN • 317/852-8996 www.contractlumber.com bkramer@contractlumber.com

Noblesville, IN • 317/776-0993 www.contractlumber.com bkramer@contractlumber.com

Indianapolis, IN • 317/821-8200 www.duracompanies.com tmurphy@kbhome.com FBi Buildings, Inc.

Remington, IN • 219/261-2157 www.fbibuildings.com Fox Metals and Custom Products, LLC Huntingburg, IN • 812/683-8118

Georgetown Truss Company LLC Georgetown, IN • 812/951-2647 georgetowntruss@insightbb.com

GHK Truss, LLC ▼ Clarksville, IN • 812/282-6600 ghktrussllc@sbcglobal.net

Gold Standard Truss, LLC ▼ DeMotte, IN • 219/987-2781 www.kapers.net dbraddock@kapers.net

Graber Post Buildings, Inc. Montgomery, IN • 812/636-7355 www.graberpost.com bill@graberpost.com

Grabill Truss Inc. Grabill, IN • 260/627-0933 grabilltruss@lightningnet.net

K & K Industries, Inc. Montgomery, IN • 812/486-3281 kkinc@dmrtc.net

KA Components ✓ ▼ Otterbein, IN • 765/583-3460 KA Components, Inc. ▼ Otterbein, IN • 765/583-4491

tr3tech@nlci.com Kentucky-Indiana Lumber Co., Inc. ▼ Evansville, IN • 812/464-2428

kitruss@evansville.net
Lumberplus Engineered Systems
Michigan City, IN • 219/878-0882

raldworth@lumberplus.com Madison Truss Company Madison, IN • 812/273-5482 dgosman@midwireless.net

Metal Truss of Indiana, Inc. Indianapolis, IN • 317/782-0379 www.metaltrussofindiana.com gbrowning@5520.biz

Michiana Column & Truss Wakarusa, IN • 574/862-2828 www.michianacolumnandtruss.com michianact@maplenet.net Precision Truss of Indiana Kirklin. IN • 765/279-8848

Premier Truss & Lumber Co. Tippecanoe, IN • 574/498-6022 premiertruss@mchsi.com

Roberts & Dybdahl, Inc. ▼ Tipton, IN • 765/675-9032 www.robertsdybdahl.com eprock@robertsdybdahl.com

Stark Truss Company, Inc. V Rensselaer, IN • 219/866-2772 www.starktruss.com Sterling Building Systems

Etna Green, IN • www.SterlingBldg.com Stock Components-Franklin ✓ ▼ Franklin, IN • 317/738-3211

ijoe.heinsman@stocksupply.com

Brazil, IN • 812/446-2397 www.timberlandlbr.com bemmert@timberlandlbr.com

Timberland Lumber Company ▼ Indianapolis, IN • 317/37-1812 www.timberlandlbr.com bmerida@timberlandlbr.com Toll Integrated Systems, Inc.

Knox, IŇ • 574/772-5033 Truss Manufacturing Company ▼ Westfield, IN • 317/896-2571 www.tmctruss.com

dwainp@tmctruss.com Truss Systems, Inc. ▼ Boonville, IN • 812/897-3064

Trusses by Hobgood, Inc. Evansville, IN • 812/867-2411 trusses@sigecom.net

Trussway, Ltd. ▼ Franklin, IN • 317/736-6944 United Building Centers Terre Haute, IN • 812/232-1107

www.pro-build.com Universal Forest Products, Inc.

Granger, IN • 574/277-7670 Universal Forest Products, Inc. Indianapolis, IN • 317/545-6870

www.ufpi.com customerservice@ufpi.com Wagner Truss Manufacturing Napoleon, IN • 812/852-2206

jwagner1@nalu.net Wausau Homes, Inc. Etna Green, IN • www.WausauHomes.com WEB Truss Company Hagerstown, IN • 765/489-6261 IOWA

Cascade Mfg Co ✓ ▼ ◆ Cascade, IA • 563/852-3231 www.cascade-mfg-co.com info@cascade-mfg-co.com

Cascade Mfg Co -- Eldridge ✓ Eldridge, IA • 563/285-5825 www.cascade-mfg-co.com rvbehren@cascade-mfg-co.com

Cascade Mfg Co -- Pleasantville ✓ Pleasantville, IA • 515/848-3940 www.cascade-mfg-co.com

rvbehren@cascade-mfg-co.com Energy Panel Structures Graettinger, IA • 712/859-3219 www.epsbuildings.com dhove@epsbuildings.com

Engineered Building Design, L.C. ✓ ▼ Washington, IA • 319/653-6235 www.ebdtruss.com sales@ebdtruss.com

Lumber Specialties Ltd. V V Dyersville, IA • 563/875-2858 www.lbrspec.com Lumber Specialties Panel Division Dyersville, IA • 563/875-2858

Midwest Truss Company, L.P. Bloomfield, IA • 641/722-3675

Plum Building Systems, LLC ▼ W Des Moines, IA • 515/327-0698 www.plumbuildingsystemsinc.com rickp@plumbldg.com

Plum Building Systems, LLC. ✔ ▼ ▲ Osceola, IA • 641/342-6661

www.plumbuildingsystemsinc.com steveb@plumbldg.com ReVosWel Truss & Lumber Marion, IA • 319/377-9868

daver@revoswel.com Roberts & Dybdahl, Inc. ▼ Des Moines, IA • 515/283-7100 www.robertsdybdahl.com

TLambertz@robertsdybdahl.com Roberts & Dybdahl, Inc. Ottumwa, IA • 641/682-7559 www.robertsdybdahl.com mbottorff@robertsdybdahl.com

Roberts & Dybdahl, Inc. Waterloo, IA • 319/235-0391 www.robertsdybdahl.com jlehman@robertsdybdahl.com

Boone, IA • 515/432-1536

Sterling Building Systems Corning, IA www.SterlingBldg.com Structural Component Systems, Inc.

Structural Component Systems, Inc. Vurbandale, IA • 515/252-0302

UBC Timber Roots Hawarden V Hawarden, IA • 712/552-1975 www.pro-build.com hawarden.ia@timberroots.com

UBC Timber Roots New Hampton ✓ ▼ New Hampton, IA • 641/394-5718 www.pro-build.com bruce.kinney@timberroots.com

Wausau Homes, Inc. Corning, IA www.WausauHomes.com

Wheeler Lumber L.L.C. Des Moines, IA • 515/224-1909 www.wheeler-con.com

seaster@wheeler-con.com Wolf Construction West Des Moines, IA • 515/225-8866 www.wolfconstruction.net

KANSAS

Advantage Framing Systems Inc ✓ ▼ Olathe, KS • 913/829-3012 www.advantageframing.com Jhumbert@advantageframing.com Engineered Truss Systems Inc Garden City, KS • 620/276-6999

✓ In-Plant WTCA QC Certified 🛛 🔻 Truss Technician Training (TTT) Participant 🔺 Operation Safety Plant Certified 🔷 Cold Formed Steel Council (CFSC) Member

Structural Building Components Magazine

www.sbcmag.info

Idaho Timber Corp. of Kansas -Truss Division 🔻

Halstead, KS • 316/830-3001 www.idahotimber.com id_tim98@hotmail.com Power Truss Inc V

www.powertruss.com

Southeast Truss, Inc.

truss@bellsouth.net

www.starktruss.com

TrimJoist Corporation

Tri-State Cold-Formed

www.tristatecfs.com

www.pro-build.com

www.amtruss.com

www.rogersmfg.com

derek@rogersmfg.com

www.sentrytruss.com

www.hometruss.com

www.socomp.com

info@socomp.com

Sturdy Built Homes

guinn@hometruss.com

sentry01@bellsouth.net

Varnado, I A • 985/732-1978

smelvin@tristatecfs.com

UBC Timber Roots #896 V

Kaplan, LA • 337/643-7330

Monroe, I.A • 318/807-0522

American Truss Company 🔻

Mandeville I A • 985/727-0300

Louisiana System Built Homes

St. Martinville, LA • 228/229-0740

West Monroe, LA • 318/396-5700

Rogers Manufacturing Company

Sentry Building Components 🔶

Jennings, LA • 337/824-4865

Southeastern New Horizon Homes
V

Southern Components, Inc. 🗸 🔻 🔶

MAINE

Shreveport, LA • 318/687-3330

Gramercy, LA • 225/258-4136

Houlton, ME • 888/544-3100

Fairfield, ME • 207/453-4911

Sprowl Building Components, Inc.

Searsmont, ME • 207/342-5211

Biddeford, ME • 207/294-5100

Saco, ME • 207/283-9102

comptons@84lumber.com

www.buildersfirstsource.com

Frederick, MD • 301/631-2282

www.buildersfirstsource.com

Builders FirstSource 🔻

Builders FirstSource 🔻

Builders FirstSource

Builders FirstSource V

Wood Structures, Inc. (WSI Group)

Mount Airy, MD • 301/829-2878

Emmitsburg, MD • 301/447-1703

mark.shockey@buildersfirstsource.com

fred.schenkel@buildersfirstsource.com

harry.plummer@buildersfirstsource.com

Hagerstown, MD • 240/527-6900

North East, MD • 410/287-3440

www.buildersfirstsource.com

MARYLAND

design@hosphomes.com

tim@sturdvbuilthomes.com

Hospitality Homes Ltd.

Mainely Trusses, Inc.

aeorae@sprowl.com

Wood Structures

www.wsitruss.com

84 Components V

Lexington, KY • 859/263-5004

LOUISIANA

Acadiana Building Components, LLC 🔻

Acadiana Building Components, LLC

sales@powertruss.com

Corbin, KY • 606/528-2193

Stark Truss Company, Inc. V V Auburn, KY • 270/542-4382

Stock Components-La Grange 🖌

La Grange, KY • 502/222-1260

Lexington, KY • 859/277-7078

Steel Components, LLC Shepherdsville, KY • 502/957-1234

Mayfield, KY • 270/247-4180

Kaw Valley Framing Components, LLC. ▼ Bonner Springs, KS • 913/441-5870 www.kawvalleyframing.com tirish@kawvalleyframing.com Kropf Lumber Inc.

McCray Lumber - McCray Components V

Hesston, KS • 620/327-4951

webmaster@kropflumber.com

http://www.kropflumber.com

Olathe, KS • 913/782-7341

Topeka, KS • 785/232-2828

www.mccraylumber.com

www.mccraylumber.com

Parker, KS • 913/898-2775

Wichita, KS • 316/942-8361

www.perfectionstructural.com

Wathena, KS • 785/989-4496

trussme@carsoncomm.com

Topeka, KS • 785/232-7248

Wheeler Lumber L.L.C. **V**

www.wheeler-con.com

Waverly, KS • 785/733-2848

nbailey@wheeler-con.com

Bluegrass Truss Company 🖌 🔻

Lexington, KY • 859/255-2481

Sandgap, KY • 606/965-2560

Erlanger, KY • 859/341-7025

Mount Sterling, KY • 859/498-4978

Classic Truss & Wood Components, Inc.

www.buildersfirstsource.com

Central Kentucky Truss, LLC

Lexington, KY • 859/887-2053

freeves@palumbolumber.com

Florence, KY • 859/727-3661

Lexington, KY • 859/255-2754

Mayfield, KY • 270/247-2210

Louisville, KY • 502/637-1401

Lexington, KY • 859/268-0953

Shelbyville, KY • 502/637-1401

Pewee Valley, KY • 502/241-9456

K-I Truss & Building Components 🔻

Kentucky-Indiana Lumber Co., Inc.

Kentucky-Indiana Lumber/ Truss Plant

Heath Building Materials

www.ki-lumber.com

Kintec, LLC 🔻 🔶

www.kintectruss.com

keith@kintectruss.com

Mac Metal Sales & Truss

www.macmetalsales.com

www.aye.net/~mph

www.piercefield.com

john@piercefield.com

www.powelltruss.com

April 2008

Somerset, KY • 606/676-0223

icarrier@macmetalsales.com

Moser Panelized Housing, Inc

moserpan@insightbb.com

Piercefield Corporation, Inc

Erlanger, KY • 859/341-7767

Powell Structural Systems

Dry Ridge, KY • 859/428-9800

La Grange, KY • 502/222-5472

www.bluegrasstruss.com

Brewer's Truss Company

tbrewer@prtcnet.org

ctruss2@hotmail.com

Builders FirstSource

Caudill Truss Co.

Grayhawk, LLC 🔶

batruss@ax.net

www.unitedbuildingcenters.com

topeka.ks@unitedbuildingcenters.com

KENTUCKY

United Building Centers

Perfection Structural Components

dan.zimmerman@perfectionstructural.com

St. Joseph Truss Company, Inc. 🔻 🔶

Parker Truss & Stuff

www.trussme.com

McCrav Lumber

Builders FirstSource ▼ Point of Rocks, MD • 301/874-5151 www.buildersfirstsource.com info@BuildersFirstSource.com

Cavco Homes, Inc. Cavetown, MD • 301/733-7940 www.cavetown.com

Chesapeake Building Components ▼ Easton, MD • 410/822-6406 edbasham@hotmail.com

Chesapeake Engineered Wood and Truss Salisbury, MD • 410/548-2292 mark@cewinc.net

Chopp & Co., Inc. Waldorf, MD • 301/932-5600

Dunkirk Supply Inc. ▼ Dunkirk, MD • 301/855-5700 www.dunkirksupply.com dunkirktrusses@chesapeake.net

Rigidply Rafters, Inc. Oakland, MD • 301/334-3977 www.rigidply.com bernardorendorf@rigidply.com

S. Ramsco, Inc. ▼ Frederick, MD • 301/874-5660

Shelter Systems Limited ✓ ▼ Westminster, MD • 410/876-3900 www.sheltersystems.com info@sheltersystems.com

Spencer Construction Co., Inc. / FABCO Jarrettsville, MD • 410/557-7666

Structural Systems, Inc. Thurmont, MD • 301/271-7734 www.structuralsystems.com

The Paulis Company, Inc. Aberdeen, MD • 410/272-6600 pauliscompany@comcast.net

TW Perry Gaithersburg, MD • 301/840-9600 www.twperry.com

Universal Forest Products, Inc. New Windsor, MD • 410/549-1000 www.ufpi.com

customerservice@ufpi.com White Plains Building Components Inc Waldorf, MD • 703/929-6782

MASSACHUSETTS

Building Components of New England, Inc. Palmer, MA • 413/283-8537 www.bcnetruss.com

Component Building Systems, Inc. ▼ Colrain, MA • 413/624-3469 www.componentbuildingsystems.com trusses@together.net

Reliable Truss & Components, Inc. ▼ New Bedford, MA • 508/998-7877 www.reliabletruss.com info@reliablesales.com

Sanford Contracting, Inc. ◆ North Billerica, MA • 978/663-0200 www.sanfordcontracting.com tsanford@sanfordcontracting.com

Stock Building Supply, Inc. Lakeville, MA • 508/947-7745

Truss Engineering Corporation ▼ Indian Orchard, MA • 413/543-1298 www.trussec.com info@trussec.com

Trussco, Inc. Middleborough, MA • 508/946-1976 Universal Forest Products, Inc. Belchertown, MA • 413/323-7247

www.ufpi.com jatwater@ufpi.com Western Mass Truss V

Westfield, MA • 413/562-3867 www.wmasstruss.com kbctruss@hotmail.com

MICHIGAN

Allwood Building Components ▼ Richmond, MI • 586/727-2731 abctruss@hotmail.com

Bear Truss Co. ▼ Saint Louis, MI • 989/681-5774 www.beartruss.net jason@beartruss.net

ration Safety Plant Certifie

Bear Truss North ▼ Mancelona, MI • 231/587-1070

Hamilton Truss ▼ Hamilton, MI • 269/751-1075 www.selectionsbyhamiltonlumber.com swelcher@hfb.com

Heart Truss & Engineering ▼ Lansing, MI • 517/372-0850 cschaberg@hearttruss.net

Jasman Truss and Panel Technologies ♦ Whitmore Lake, MI • 734/205-6800 www.jasmantruss.com rsimmons@jasmantruss.com

Letherer Truss, Inc. ▼ Clare, MI • 989/386-4999 www.letherer.com info@letherer.com

Maple Valley Truss Co., Inc. Prudenville, MI • 989/389-4267 www.maplevalleytruss.com info@maplevalleytruss.com

Maverick Building Systems Commerce Township, MI • 248/366-9410 mark@mavbldgsys.com

North American Forest Products, Inc. Edwardsburg, MI • 269/663-8500 mchaffee@nafpinc.com

Skandia Truss Skandia, MI • 906/942-7171

Superior Steel Components, Inc. Marne, MI • 616/677-6007 www.lgst.com ssc@lqst.com

Timber Roots Grand Rapids ▼ Marne, MI • 616/677-3743 www.cmlbuild.com richard.harb@ubc.bz

Timber Roots Saginaw Saginaw, MI • 989/752-7141 www.pro-build.com

Traverse Bay Truss Williamsburg, MI • 231/267-9700 www.traversebaytruss.com

Truss Technologies, Inc. Cedar Springs, MI • 616/696-2300 www.trusstechnologies.com

Trussway - Central Sparta, MI • 616/887-8264 www.trussway.com

United Building Centers Charlevoix, MI • 231/547-4464 www.pro-build.com

Universal Forest Products, Inc. ▼ Grand Rapids, MI • 616/364-6161 www.ufpi.com customerservice@ufpi.com

Universal Forest Products, Inc. White Pigeon, MI • 269/483-2222 www.ufpi.com customerservice@ufpi.com

Wendricks Truss, Inc. ▼ Hermansville, MI • 906/498-7709 www.wendrickstruss.com

West Michigan Truss Muskegon, MI • 231/788-6330 www.westmichigantruss.com wm.truss@verizon.net

Wood Tech, Inc. ▼ Byron Center, MI • 616/455-0800 mike@woodtechtruss.com

MINNESOTA

Automated Building Components, Inc. Montrose, MN • 763/675-7376 www.trussabc.com jim_scheible@trussabc.com

Becker Truss, Inc. ▼ Becker, MN • 763/262-5522 bti@sherbtel.net

EdgeBuilder Wall Panels, Inc. Oakdale, MN • 651/770-9071 www.glenbrooklumber.com geneheger@glenbrooklumber.com

Engineered Building Components Company Hopkins, MN • 952/935-4902 www.ebcotruss.com bob@ebcotruss.com

🖌 In-Plant WTCA QC Certified 🛛 🔻 Truss Technician Training (TTT) Participant 🛛 🔺 Operation Safety Plant Certified 🔹 🔶 Cold Formed Steel Council (CFSC) Member

Integrity Truss, Inc. 🔻 Clearbrook MN • 218/776-2882 integritytruss@yahoo.com

JL Schwieters Building Supply/ Construction, Inc.

Hugo, MN • 651/762-1110 www.jlschwieters.com info@ilschwieters.com

Kylmala Truss Saginaw, MN • 218/729-5719 kkylmala@starband.net Littfin Lumber Co. Winsted MN • 320/485-3861 www.littfintruss.com sales@littfintruss.com

Llovd Truss Systems Mankato, MN • 507/387-4250 ltruss@hickorytech.net

Manion Lumber and Truss, Inc. Pillager, MN • 218/746-3200 www.manionwholesale.com manions@brainerd.net Marshall Truss Systems, Inc.

Marshall, MN • 507/537-0581 elmtruss@iw.net

Mathew Hall Lumber/Component Division V Saint Cloud, MN • 320/252-1920 www.mathewhall.com **Plymouth Foam**

Becker, MN • 763/261-4900 Pro-Build - North Region 🔻 Winona, MN • 507/457-6753 Roberts & Dybdahl Inc.

Eagan, MN • 651/452-8501 Roush Components Inc. Wells MN • 507/553-6100

www.roushcomponents.com info@roushcomponents.com Scherer Brothers Truss Division Albertville, MN • 763/497-3324 www.schererbros.com jedwards@schererbros.com

Simonson Properties Co. Saint Cloud, MN • 320/252-9385 www.simonson-lumber.com kenf@simonson-lumber.com

South Side Lumber Co. Rogers, MN • 763/428-4112

Stock Components-Cedar Cedar, MN • 763/413-8222 www.stockbuildingsupply.com steve.cummings@stocksupply.com

Truss Shop - Lumber Mart East East Grand Forks, MN • 218/773-1151 trusshop@lumbermarteast.com

Truss Specialists, Inc. La Crescent, MN • 507/895-8400 eaasen@acegroup.cc

Trussworthy Components, Inc. 🔻 Pine River, MN • 218/587-8787 www.trussworthycomponents.com craig.anderson@trussworthycomponents.com

United Building Centers 🔻 Winona, MN • 507/452-2361 www.pro-build.com United Structural Components, LLC

Moorhead, MN • 218/236-4838 www.usctruss.com Universal Forest Products, Inc. 🔻

Minneota, MN • 507/872-5195 www.ufpi.com tomn@ufpi.com Villaume Industries, Inc

Saint Paul, MN • 651/454-3610 www.villaume.com

Wadena Timber Roots 🔻 Wadena, MN • 218/631-2607 www.pro-build.com wadena.mn@timberroots.com

Wood Assemblers, LLC Pine Island, MN • 507/356-4231 www.woodassemblers.com jayw@woodassemblers.com

April 2008

62

MISSISSIPPI

Best Bilt Systems, LLC 🔻 Byhalia, MS • 662/838-2566 www.bestbiltsys.com

Citadel Building Products of Mississippi Quitman, MS • 601/776-5004 www.citadelbuilding.com mcintosh@citadelbuilding.com

Clearspan Components, Inc. 🖌 🔻 Meridian, MS • 601/483-3941 www.clearspaninc.com danh@clearspaninc.com

Component Builders, Inc. Mooreville, MS • 662/842-7948 www.componentbuildersinc.com rich@componentbuildersinc.com

Evergreen Lumber & Truss, Inc. Purvis, MS • 601/794-8404 www.everareentruss.com rick@evergreentruss.com

Frierson - Bailey Lumber & Supply 🔻 Jackson, MS • 601/922-1321 www.bailevlumber.com bailevlumbertruss@iam.rr.com Gulf Coast Components, LLC Gulfport, MS • 228/896-7777 www.ufpi.com

customerservice@ufpi.com PermaSteel Building Systems, Inc. 🔻 🔶 Bolton, MS • 601/866-4888 www.permatruss.com dharvey@permatruss.com

Phillips Building Supply Gulfport, MS • 228/868-2191 www.phillipsbuildingsupply.com pbsgpt@pbsgpt.com Pine Belt Truss Soso, MS • 601/729-4298 Stark Truss Company, Inc.

Poplarville, MS • 601/403-9828 www.starktruss.com scot.gill@starktruss.com Trim Joist Corporation Columbus, MS • 662/327-7950 www.trimioist.com

MISSOURI BBL Buildings & Components, LTD. 🔻 Perryville, MO • 573/547-8363 www.bblconst.com Beilsmith Brothers, Inc. Saint Charles, MO • 636/947-7277 Builders Truss Inc. Reeds Spring, MO • 417/272-8620

builderstruss@mchsi.com C & J Truss, Inc. Columbia, MO • 573/443-2095 wscham@aol.com

Con-tech Building Components, Inc. Eureka, MO • 636/366-9100 contech@nothnbut.net

Elliott Construction Company Pleasant Hill, MO • 816/540-3709 Heartland Truss, Inc. Plattsburg, MO • 816/930-3177

hwpinorth@aol.com Heartland Wood Products, Inc. Sikeston, MO • 573/471-0971 www.hwpi.biz

admin@hwpi.biz Lakeside Truss Company, Inc. 🔻 Crocker MO • 573/736-5700 lksdtrus@usmo.com McCray Lumber Liberty, MO • 816/781-4600

Meek's Resource & Design Springfield, MO • 417/521-2801 www.meeks.com Bucko@meeklumber.com

Mid America Truss Jefferson City, MO • 573/395-3400 midamtruss@midamtruss.com

Negwer Materials, Inc. **V** Ferguson, MO • 314/522-0579 www.negwer.com pwilhelms@negwer.com

Now Structures, Inc. Nevada, MO • 417/667-3022 www.trussnow.com tnowak1@trussnow.com

Pioneer Industries, LLC V Owensville, MO • 573/437-5131 chris@pioneertruss.com **Ouality Truss Co.**

Smithville, MO • 816/532-3000 Route 66 Truss 🔻 Niangua, MO • 417/473-6854 www.route66truss.com

route66truss@centurytel.net Stark Truss Company, Inc. 🔻 Perryville, MO • 573/547-9099 www.starktruss.com

rick.weinkein@starktruss.com Structure Specialists LLC - DBA BCI Rolla, MO • 573/265-7094

The Building Center, Inc. 🔻 Urich, MO • 660/638-4322 www.kctrussanddoor.com donn@kctrussanddoor.com Thompson Truss Co, Inc. New London, MO • 573/985-3999

thompsontruss@rallstech.com Vivco Components 🔻 Maysville, MO • 816/449-2161

vivco@centurytel.net MONTANA

BMC West 🔻 Missoula, MT • 406/728-4750 www.bmcwest.com brunner@bmcwest.com BMC West Corporation

Helena, MT • 406/449-5553 www.bmcwest.com reed@bmcwest.com BMC West Corporation Kalispell, MT • 406/756-5707

www.bmcwest.com backer@bmcwest.com **EBC Trusses** Billings, MT • 406/259-1814 ebctruss@vcn.com

Eminkay Trusses & Components Billings, MT • 406/651-5700 www.eminkav.com mikei@eminkav.com **High Mountain Truss** Darby, MT • 406/821-3077

www.highmountaintruss.com info@highmountaintruss.com Kenyon Noble Truss Manufacturing

Bozeman, MT • 406/586-0538

www.kenvon-noble.com harlee@kenvonnoble.com Pride Industries, Inc. Billings, MT • 406/655-1200 pridesdeb@msn.com

Rocky Mountain Truss Co. Stevensville, MT • 406/777-0210 jess@rockymountaintruss.net Simkins-Hallin Lumber Company

Bozeman, MT • 406/586-5495 www.simkins-hallin.com iim@simkins-hallin.com Skill Built Truss LP 🔻

Butte, MT • 406/723-8305 mikeo@copper.net Thomae Truss Billings, MT • 406/256-0740 www.thomaelumber.com

truss@thomaelumber.com Trout Creek Truss Inc. Noxon, MT • 406/847-7663 trusses4u@msn.com

NEBRASKA Advanced Building & Components, Inc. Mead, NE • 402/624-2044 www.abcwalls.com

bobs@abcwalls.com Christensen Lumber Co 🔻 Fremont, NE • 402/721-3212 www.logger.com dan@logger.com

Structural Building Components Magazine

Heritage Homes of Nebraska, Inc. Wavne, NE • 402/375-4770

www.heritagehomesofne.com kevins@heritageind.com Midwest Truss Inc

Sutton, NF • 402/773-2180 www.midwesttruss.com mwoffice@mainstaycomm.net

Millard Lumber, Inc. Waverly, NE • 402/786-3030 www.millardlumber.com wood@millardlumber.com

Roberts & Dybdahl, Inc. 🔻 Omaha, NF • 402/341-3246 www.robertsdybdahl.com thecker@robertsdybdahl.com

Spelts-Schultz Truss Grand Island, NE • 308/382-2953

Structural Component Systems, Inc. Fremont, NE • 402/721-5622 www.scstruss.com dave_christoffersen@scstruss.com

NEVADA

A.C. Houston Lumber Co. 🔻 N Las Vegas, NV • 702/633-5000 www.houstonlumber.com info@houstonlumber.com **Bison Building Materials**

Las Vegas, NV • 702/320-5340 www.bisonbuilding.com lvaccounting@bisonbuilding.com

BMC West Corporation 🖌 🔻 Minden NV • 775/267-2255 www.bmcwest.com seavy@bmcwest.com

Builders Choice, Inc. Silver Springs, NV • 775/577-4500 www.bcitruss.com poverholtzer@bcitruss.com

D & D Manufacturing Pahrump, NV • 775/751-0222 gangadharan16@msn.com **Desert Truss** North Las Vegas, NV • 702/642-7800

www.deserttrussLV.com iustinh@deserttrusslV.com Evolution Truss Las Vegas, NV • 702/216-1685

www.evolutiontruss.com evolutiontruss@hotmail.com

James Truss Company North Las Vegas, NV • 702/642-7548 iamestruss@aol.com

M-Truss & Components, LLC **v** Las Vegas, NV • 702/222-3303 www.mtruss.com tom@mtruss.com

Pacific Truss & Components Inc Las Vegas, NV • 702/433-8268 pactruss@lvcm.com

RDRC, IIc 🔶 Henderson, NV • 702/568-7372 www.rdrc-llc.com richard@rdrc-llc.com

Reno Truss, Inc. 🔻 Sparks, NV • 775/322-8755 www.renotruss.com beebe@renotruss.com

SBS Construction Services of Nevada -Truss Division 🖌 North Las Vegas, NV • 702/642-1010

rbarrette@gbstruss.com SelectBuild - Las Vegas Truss 🖌 🔻 Las Vegas, NV • 702/632-3001

Sierra Truss Company, Inc. Mound House, NV • 775/246-1818 www.sierratruss.com

davidh@sierratruss.com Silver State Components, Inc. North Las Vegas, NV • 702/399-1000 Sun State Components

of Nevada, Inc. 🖌 🔻 🔺 North Las Vegas, NV • 702/657-1889 www.sunstatenv.com glenn@sunstatenv.com

🖌 In-Plant WTCA QC Certified 🛛 🔻 Truss Technician Training (TTT) Participant 🔺 Operation Safety Plant Certified 🔶 Cold Formed Steel Council (CFSC) Member

www.sbcmag.info

NEW HAMPSHIRE

Beau-Trusses 🔻 Boscawen, NH • 603/796-2974 dave@pab.ca

LaValley Building Supply, Inc. ▼ Newport, NH • 603/863-1050 www.lavalleys.com info@lavalleys.com

Preferred Buildings Claremont, NH • 603/372-1050 NEW JERSEY

Component Technology 🔻 Branchburg, NJ • 908/722-9100 www.cttruss.com rgoldman@cttruss.com Component Technology Millville, NJ • 856/825-0300 www.cttruss.com istolze@cttruss.com

Concord Truss Company ✔ ▼ Woodbury Heights, NJ • 856/845-3848 www.concordtruss.com Diamond M Lumber and Components

Southampton NI • 609/261-2701 diamondmcomp@netzero.net DuBell Lumber V Millville, NJ • 856/765-9300 www.dubell.com

dpdimedio@dubell.com GE Fabricators, Inc. 🔻 Salem, NJ • 856/935-1830 **Timplex Corporation**

Sussex, NJ • 973/875-5500 www.timplex.com timplex@earthlink.net U.S. Components, LLC -

A Pro-Build Company Berlin, NJ • 856/767-3153 www.strober.com al.ritz@strober.com U.S. Components, LLC -

A Pro-Build Company Lakewood, NJ • 732/363-8840

Berlin, NJ • 856/767-0043

customerservice@ufpi.com

Lakewood, NJ • 732/901-0030

www.woodhavenlumber.com

info@woodhavenlumber.com

A.C. Houston Lumber Company

www.achoustonlumber.com

www.asliabg.com

www.foxgal.com

www.foxgal.com

L & P Components

Nixon Truss Co. Inc

Quality Truss 🔻

April 2008

trussplant@zianet.com

admin@asliabg.com

Champion Truss Inc.

www.championtruss.com

Farmington, NM • 505/327-9891

farmington@achoustonlumber.com

Albuquerque, NM • 505/856-5244

Albuquerque, NM • 505/873-8787

champion.truss@worldnet.att.net

Las Cruces, NM • 505/522-0513

Silver City, NM • 505/538-5355

Las Cruces, NM • 505/373-8715

rmoreno@lpbuilding.com

qualitybldg@comcast.net

Portales, NM • 505/356-4976

Albuqueraue, NM • 505/480-4778

Stock Components-Albuquerque

Albuquerque, NM • 505/877-0770

stafford@perfectiontrussnm.com

Foxworth-Galbraith Truss Co.

Foxworth-Galbraith Truss Co.

Allied Structural Lumber Products, Inc.

Universal Forest Products, Inc. - #349

NEW MEXICO

www.strober.com

www.ufpi.com

Woodhaven Lumber

Universal Forest Products, Inc. Hudson, NY • 518/828-2888 www.ufpi.com jdaly@ufpi.com

NEW YORK

Middleport, NY • 716/735-3732

charliekinne@bardenhomes.com

www.bardenhomes.com

Tully, NY • 315/295-2800

shollister@bardenhomes.com

Watertown NY • 315/782-5283

Matthews & Fields Lumber Co.

www.matthewsandfieldslumber.com

North Pitcher, NY • 315/653-7354

Henrietta, NY • 585/334-5500

midstatetruss@frontiernet.net

Lockport NY • 716/433-5400

Chester, NY • 845/469-9191

ioeprovencher@niagaratruss.com

Premium Building Components, Inc.

Queensbury, NY • 518/798-4009

Whitesboro, NY • 315/768-1167

iohnb@choiceonemail.com

www.QCWallPanels.com

info@QCWallPanels.com

www.riversidetruss.com

Riparius, NY • 518/494-2412

troblee@riversidetruss.com

Rochester Lumber Compan

www.rochesterlumber.com

mjmcgee@cnymail.com

Steele Truss Co., Inc. 🔶

pwynnik@steeltrusses.net

www.steeltrusses.net

www.tcmurphy.com

www.trianglebp.com

kparker@trianglebp.com

U.S. Components, LLC -

A Pro-Build Company

U.S. Components, LLC -

A Pro-Build Company 🔻

mark.greg@strober.com

www.pro-build.com

www.ufpi.com

www.ufpi.com

npeone@ufpi.com

sslowick@ufpi.com

Middletown, NY • 845/343-7742

Vails Gate, NY • 845/562-5442

Universal Forest Products, Inc.

Universal Forest Products, Inc.

Chaffee, NY • 716/496-5484

Auburn, NY • 315/253-2758

tcmurphy@frontiernet.net

Medford, NY • 631/654-3500

Roll Lock Truss 🔻

S. R. Sloan, Inc. 🔻

billg@srsloan.com

sales@rochesterlumber.com

Farmington, NY • 585/924-7171

Waddington, NY • 315/388-4442

New Hartford, NY • 315/736-7730

Ballston Spa, NY • 518/885-0194

www.saratogalumbertraders.com

Plattsburgh, NY • 518/562-4663

penny@saratogalumbertraders.com

Stock Components-Schenectady 🖌

Schenectady, NY • 518/355-7190

Wevertown, NY • 518/251-2424

T.C. Murphy Lumber Company, Inc.

Triangle Building Products Corp. 🔻

Saratoga Lumber Traders, Inc.

Quality Components Framing

Niagara Truss & Pallet LLC

PDJ Components, Inc. 🔻

www.pditruss.com

info@pdjtruss.com

Systems, Inc. V

Riverside Truss

Hopewell Junction, NY • 914/739-6661

www.bardenhomes.com

Fabco - Tontarski, Inc.

fabcotrusses@aol.com

www.foresthomes.com

Mid State Truss Co. Inc.

Forest Homes

Barden Homes 🔻

Barden Homes

Universal Forest Products, Inc. Sidney, NY • 607/563-1556 www.ufpi.com colem@ufpi.com

William B. Morse & Sons Rochester, NY • 585/328-1400 kenth@morselbr.com

NORTH CAROLINA

84 Components 🖌 Kings Mountain, NC • 704/937-3210 ignatowiczm@84lumber.com

Andrews Truss, Inc. Andrews, NC • 828/321-3105 fredal@andrewstruss.com

Blue Ridge Building Components, Inc. 🔻 Dana, NC • 828/685-0452 dan_hink@bellsouth.net

Builders FirstSource Apex NC • 919/363-4956 www.buildersfirstsource.com don.cernuto@buildersfirstsource.com

Builders FirstSource V Asheville, NC • 828/252-2481

Builders FirstSource Favetteville, NC • 910/485-1111 www.buildersfirstsource.com pete.veshulas@BuildersFirstSource.com

Builders FirstSource 🔻 High Point, NC • 336/884-5466 www.buildersfirstsource.com info@buildersfirstsource.com

Builders FirstSource-Charlotte
V Harrisburg, NC • 704/455-6444 www.buildersfirstsource.com

Capital Area Trusses, Inc. Garner, NC • 919/772-9161 capitalareatruss@aol.com

Carolina Builders Wilson, NC • 252/243-9500

Carpenter Contractors of America, Inc. Favetteville, NC • 910/875-7575 www.carpentercontractors.com iohnr@carpentercontractors.com Comtech **V**

Fayetteville, NC • 910/864-8787 www.comtechfay.com comtech@comtechfay.com

CTX Builders Supply **V** Albemarle, NC • 704/983-6748

Deltec Homes, Inc. 🔻 Asheville, NC • 828/253-0483 www.deltechomes.com dhall@deltechomes.com

Eastern Building Components Dunn, NC • 910/892-2300 www.ebctruss.com mail@ebctruss.com

Eastern Building Components 🔻 New Bern, NC • 252/638-6506 www.ebctruss.com mail@ebctruss.com

FBC Wall Panel Plant Jacksonville, NC • 910/989-9833 www.ebctruss.com mail@ebctruss.com

Glaize Components 🖌 🔻 Shelby, NC • 704/482-5774 www.alaize.net

Hash Building Components Summerfield, NC • 336/215-4679 Hickory Truss & Component Co. Hickory, NC • 828/328-2055

www.hickorytruss.com High Level Components, LLC

Locust, NC • 704/888-0920 Household Building Systems, Inc Holly Springs, NC • 919/552-5933 hbstruss@mindspring.com

Jennings Truss Manufacturing Cashiers, NC • 828/877-6262 www.ienningswnc.com diohnson@jenningswnc.com

Structural Building Components Magazine

Longleaf Truss Company 🔻 West End. NC • 910/673-4711 littlefredtlc@embargmail.com

Orange Truss Company Mebane, NC • 919/563-6550

Piedmont Components of Shelby LLC V Shelby, NC • 704/482-0645 piedmontcomponents@yahoo.com

Southeastern Materials, Inc. 🔻 🔶 Albemarle NC • 704/983-1144 www.smaterials.com smaterials@semtruss.com

Stock Building Supply, Inc. Monroe, NC • 704/282-4900

Stock Building Supply, Inc. 🔻 Wilmington, NC • 910/791-9444 Stock Building Supply-

Corporate Main Location Raleigh, NC • 919/431-1000 www.stocksupply.com tom.walker@stocksupply.com

Stock Components-Kernersville 🔻 Kernersville, NC • 336/993-4541 www.stocksupply.com greg.griggs@stocksupply.com

Stock Components-Monroe 🖌 🔻 Monroe, NC • 704/220-1300 www.stocksupply.com

Stock Components-Raleigh Panel Raleigh, NC • 919/850-8250 www.carolinaholdings.com

Superior Steel Components Locust, NC • 704/888-2848 www.last.com

The Building Center Inc. Charlotte, NC • 704/552-8182 pwyatt@thebuildingcenterinc.com

Tri-State Components 🔻 Sparta, NC • 336/372-6260 jrmprm@skybest.com

Truline Truss, Inc. 🔻 Sparta. NC • 336/372-2226 www.trulinetruss.com truline@skybest.com

Truss Builders Inc. Holly Ridge, NC • 910/329-3151 Truss Builders Inc.

Morrisville, NC • 919/467-9988 www.trussbuilders.com Danny@trussbuilders.com

Truss Manufacturing Company 🔻 Charlotte, NC • 704/527-8181 www.tmctruss.com dwainp@tmctruss.com

Trussway, Ltd. Clinton, NC • 910/299-5148 Trussway, Ltd

High Point, NC • 336/883-6966 www.trussway.com Trussway, Ltd

Mooresville, NC • 704/987-3323 Truswood, Inc.

Raleigh, NC • 919/787-8787 mwatson@truswood.com

Truswood, Inc. Raleigh, NC • 919/787-8787 U.S. Components, LLC -

A Pro-Build Company Kings Mountain, NC • 704/734-0787 www.pro-build.com

Universal Forest Products, Inc. Bunn, NC • 919/496-6143 www.ufpi.com customerservice@ufpi.com

Universal Forest Products, Inc. 🔻 Burlington, NC • 336/226-9356 www.ufpi.com customerservice@ufpi.com

Universal Forest Products, Inc. Dallas, NC • 704/922-0027 www.ufpi.com customerservice@ufpi.com

Universal Forest Products, Inc. Liberty, NC • 800/476-9356 www.ufpi.com customerservice@ufpi.com

In-Plant WTCA QC Certified Truss Technician Training (TTT) Participant A Operation Safety Plant Certified + Cold Formed Steel Council (CFSC) Member

Universal Forest Products, Inc.

Sanford, NC • 919/775-7357 www.ufpi.com customerservice@ufpi.com

NORTH DAKOTA Advanced Truss Fabricators Inc.

Bismarck, ND • 701/663-2331 toster@advtruss.com

Fargo Truss Systems, Inc. West Fargo, ND • 701/281-0871 twolf@fargotruss.com

Farroh Roof Truss Company, Inc. Minot, ND • 701/852-1717 steve@trussmasters.com

Mid States Truss Co. Fargo, ND • 701/237-3279 mst@cilumber-inc.com

Northland Truss Systems, Inc. ▼ Abercrombie, ND • 701/553-9160 abernts@rrt.net

Northland Truss Systems, Inc. ▼ Fargo, ND • 701/282-4477 www.northlandtrusssystems.com fargonts@cableone.net

Timber Roots Williston, ND • 701/774-8147 www.pro-build.com

United Building Centers Bismarck, ND • 701/355-4272 www.pro-build.com

W.B. Components, LLC Edgeley, ND • 701/493-2046 Wadena Timber Roots Wahpeton, ND • 701/642-1466

www.pro-build.com wtreng@wcta.net OHIO

84 Components Pataskala, OH ● 740/964-9627 widrigj@84lumber.com 84 Components

Toledo, OH • 419/269-8484 merrittc@84lumber.com Advantage Building Components ▼

North Jackson, OH • 330/538-9300 djones@brooksidelumber.com Automated Building Components, Inc.

Dayton, OH • 937/837-4030 www.abctruss.com

Automated Building Components, Inc. North Baltimore, OH • 419/257-2831

Automated Building Components, Inc. North Baltimore, OH • 419/257-2152 www.abctruss.com marshall@abctruss.com

Buckeye Components, LLC Columbiana, OH • 330/482-5320

Builders FirstSource Mason, OH • 513/398-1822 www.buildersfirstsource.com

Builders FirstSource ▼ Winchester, OH • 937/695-9033 www.buildersfirstsource.com info@buildersfirstsource.com

Cardinal Truss & Components, Inc. Lockbourne, OH • 614/491-4924

Carter Components Kent, OH • 330/673-6100 www.carterlumber.com

Carter Components ▼ Millbury, OH • 419/836-1333 www.carterlumber.com

Carter Components Newton Falls, OH • 330/872-6474 Central Ohio Building Components Newark, OH • 740/763-3000 cobc@core.com

Columbus Roof Trusses, Inc. Columbus, OH • 614/272-6464 columbusrooftrus@voyager.net

Contract Building Components ▼ Marysville, OH • 937/644-0739 www.starktruss.com Contract Lumber Company Pataskala, OH • 740/927-4242 www.contractlumber.com tbieser@contractlumber.com

April 2008

64

ieser@contractiumber.com ✓ In-Plant WTCA QC Certifi Custom Prefab Contractors North Lima, OH • 330/549-3070 p_volosin@hotmail.com Dealers Lumber Company Columbus, OH • 614/252-2123

www.dealerslumber.com johnmontgo@aol.com Halsey-Myers Wood Products, Inc. ▼ Middletown, OH • 513/423-4601

roco_todd@hotmail.com Hostetler Metal & Truss Walhonding, OH • 740/427-9239

hmt@hostetlerturss.com Little Cottage Co. Berlin, OH • 330/893-4212

cottaged@wifi7.com Logan Truss Co. Logan, OH • 740/380-9832

Logantruss@hocking.net

Columbus, OH • 614/833-6655 McCabe Lumber ▼ Loveland, OH • 513/683-2662

www.mccabelumber.com sales@mccabelumber.com Norco

Lebanon, OH • 513/932-5700 www.norwoodsd.com timh@norwoodsd.com Plymouth Foam Newcomerstown, OH • 800/446-2188

Powell Structural Systems ▼ Delaware, OH • 740/549-0465

www.powelltruss.com Prefab Building Components Middletown, OH • 513/424-7114 prefab@voyager.net Riemeier Structural Solutions Cincinnati, OH • 513/242-3788

www.riemeier.com rbays@riemeier.com Riemeier Structural Solutions ▼ Shandon. OH • 513/738-3633

Rindler Truss, LTD ▼ Saint Henry, OH • 419/375-4095

rindlertruss@bright.net Schilling Truss Incorporated Beverly, OH • 740/984-2396

www.schillingtruss.com Strussguy@aol.com Smokey, Inc. Dayton, OH • 937/885-7625

Southeast Ohio Truss Gallipolis, OH • 740/446-2002 www.thomas.doitbest.com 2geneelliott@charter.net

Stark Forest Products ▼ Canton, OH • 330/478-6063 www.starktruss.com forest@starktruss.com

Stark Steel, A Division of Stark Truss Co., Inc. ◆ Canton, OH • 330/477-2510 www.starktruss.com tim.waran@starktruss.com

Stark Truss Company, Inc. ▼ Canton, OH • 330/477-6676 www.starktruss.com steve.yoder@starktruss.com

Stark Truss Company, Inc. ✓ ▼ Canton, OH • 330/478-2181 www.starktruss.com don.grey@starktruss.com

Stark Truss Company, Inc. ✓ ▼ Edgerton, OH • 419/298-3777 www.starktruss.com duane.miller@starktruss.com

Stark Truss Company, Inc. ✓ New Philadelphia, OH • 330/339-5000 www.starktruss.com doug.wolf@starktruss.com

Stark Truss Company, Inc. ✓ ▼ Washington Court House, OH • 740/335-4156 www.starktruss.com Sterling Building Systems Paulding, OH www.SterlingBldg.com Sterling Building Systems Waverly, OH www.SterlingBldg.com Advanced Building Systems

Bend, OR • 541/409-5694

Blazer Industries, Inc.

www.blazerind.com

rock@blazerind.com

Grants Pass Truss

www.pro-build.com

www.pro-build.com

www.pro-build.com

Clearspan Truss, Inc. 🔻

Murphy, OR • 541/862-7207

Bend, OR • 541/388-8817

Lumbermen's Building Centers

Lumbermen's Building Centers

Clackamas, OR • 503/657-8644

Lumbermen's Building Centers

Coos Bay, OR • 541/269-5988

Lumbermen's Building Centers

www.lumbermens-building.com

Central Point, OR • 541/664-1214

La Grande, OR • 541/963-3113

Portland, OR • 971/322-2900

Salem, OR • 503/581-8787

david.hughes@oregontruss.com

Pacific Lumber & Truss Company

Clackamas OR • 503/656-2983

Redmond, OR • 541/923-2759

Harrisburg, OR • 541/995-6311

Eugene, OR • 541/688-8671

Truss Components of Oregon, Inc.

Cornelius, OR • 503/357-2118

brendah@trusscomponents.net

Salem, OR • 503/390-2700

doug@trusstechnology.com

customerservice@ufpi.com

andrewsd@84lumber.com

Universal Forest Products, Inc.

Woodburn, OR • 503/226-6240

Coal Center, PA • 724/938-6002

Eighty Four, PA • 724/228-8820

Pottstown, PA • 610/326-8425

Waynesboro, PA • 304/582-7991

Eighty Four, PA • 724/228-8820

heilmanj@84lumber.com

PENNSYLVANIA

www.trusstechnology.com

www.trusscomponents.com

The Truss Company & Building Supply

www.precisionrooftrusses.com

Lake Oswego, OR • 503/858-9663

Northwest Structural Components LLC

klamathfalls@lumbermens.net

Lumbermen's/Truss-Span

don lgmillers@eoni.com

www.pro-build.com

Oregon Truss 🖌 🔻

www.oregontruss.com

Pacific Lumber & Truss

www.paclumber.com

Ouality Truss Co. 🖌 🔻

gtruss@gtruss.com

www.relcotruss.com

iason@relcotruss.com

www.thetrussco.com

Truss Technology

www.ufpi.com

84 Components 🖌

84 Components 🔻

84 Components 🖌

84 Components

84 Lumber Company

www.84lumber.com

ottk@84lumber.com

truss@thetrussco.com

Relco Roof & Floor, Inc.

Bend, OR • 541/389-8000

Precision Roof Trusses, Inc

Miller Trusses

Klamath Falls, OR • 541/884-3144

tmckinnev@bendbroadband.com

BJ's Metal & Lumber Products

Coos Bay, OR • 503/399-1432

Aumsville, OR • 503/749-1900

Independence, OR • 503/838-6869

Timmerman Truss, Inc. ▼ Greenville, OH • 937/548-3060 www.timmermantruss.com ttruss@bright.net

Trusco, Inc. ▼ Doylestown, OH • 330/658-2027

www.truscoinc.com doylestown@truscoinc.com Trusco, Inc. Middlefield, OH • 440/632-1648

www.truscoinc.com middlefield@truscoinc.com UBC Timber Roots Mansfield. OH • 419/526-3132

www.pro-build.com Universal Forest Products, Inc. Blanchester, OH • 937/783-2443 Universal Forest Products, Inc. Hamilton, OH • 513/870-9130

Universal Forest Products, Inc. ▼ Lodi, OH • 330/948-4220 www.ufpi.com customerservice@ufpi.com

Warren County Lumber and Truss Lebanon, OH • 513/932-9663

www.warrengoodwood.com wclt@warrengoodwood.com Wausau Homes, Inc. Paulding, OH •

WausauHomes.com Wausau Homes, Inc. Waverly, OH • 740/947-2529 www.WausauHomes.com pricem@wausauhomes.com pricem@wausauhomes.com Waynedale Truss & Panel Co. Apple Creek, OH • 330/698-7373 www.waynedaletruss.com

jeremy@waynedaletruss.com WEB Truss Company ▼ Plain City, OH • 614/873-9782 Whitewater Building Products, Inc. Harrison, OH • 513/202-9400 www.wbbi.com

Icartmell@wwbpi.com OKLAHOMA Ardmore Construction

Ardmore, OK • 580/223-2322 truss@brightok.net Cushing Truss Mfg ◆

Yale, OK • 918/387-2080 www.cushingtruss.com info@cushingtruss.com En-Fab Corporation

Broken Arrow, OK • 918/251-9647 enfab@tulsacoxmail.com Higgins & Sons Roof Truss Co. Tecumseh, OK • 405/997-5455 www.higginsandsons.com

rooftruss@higginsandsons.com Mid-America Lumber Inc. Lawton, OK • 580/353-3828

www.midamericalumber.com twsmith@midamericalumber.com Newell Wood Products Muskogee, OK • 918/686-8060 www.nwponline.com

webmail@nwponline.com Oklahoma Roof Truss Company, Inc. Ada, OK • 580/436-3070 ortcada@adacomp.net

Pro-Build Broken Arrow, OK • 918/249-0909 www.hopelumber.com phila@hopelmbr.com

Pryor Truss Company Pryor, OK • 918/825-1715 charliespencer@sbcglobal.net Texhoma Truss Systems, Inc. Durant, OK • 580/924-6798

texomatruss@sbcglobal.net OREGON Action Truss, Inc.

Salem, OR • 503/585-4720 www.actiontrussinc.com

Structural Building Components Magazine

✓ In-Plant WTCA QC Certified ▼ Truss Technician Training (TTT) Participant ▲ Operation Safety Plant Certified ◆ Cold Formed Steel Council (CFSC) Member

www.sbcmag.info

Allensville Planing Mill Inc.

Allensville, PA • 717/483-6386 www.apm-inc.net mfg@apm-inc.net

B.T. Truss Systems, Inc. Blandon, PA • 610/944-9429 www.btruss.com sales@btruss.com

Babcock Lumber Company Pittsburgh, PA • 800/321-6163 www.babcocklumber.com knichols@rtol.net

Berks Products Corporation Wyomissing, PA • 610/374-5131 Bradco / Wickes ▼

Ephrata, PA • 717/733-1734 Bradco Supply Wickes Lumber ▼ Ephrata, PA • 717/733-1734 www.bradcosupply.com tholt@wickes.com

Builders Support & Supply Inc ▼ Erie, PA • 814/454-9663 www.builderssupport.com bssi@builderssupport.com Carter Components - Center 18-1 Atlasburg, PA • 724/947-2281

www.carterlumber.com Cussewago Truss LLC Cambridge Springs, PA • 814/763-3229 D L Truss L.L.C. New Holland, PA • 717/355-9813

Eckman Building Components ✓ ▼ ▲ Lehighton, PA • 610/377-2460 www.eckmanbc.com dmerkel@eckmanbc.com

Fairman's Roof Trusses Inc. Creekside, PA • 724/349-6778 dkfairman@fairmanstrusses.com Foremost Industries, Inc. Greencastle, PA • 717/597-7166

www.foremosthomes.com foremost@innernet.net Forest Homes Selinsgrove, PA • 570/374-0131 www.foresthomes.com hwalthery@foresthomes.com

H P Starr Lumber ▼ Valencia, PA • 724/898-1501 H. M. Stauffer & Sons, Inc. ▼

Leola, PA • 717/656-2811 componentsales@hmstauffer.com Hills Creek Truss Company

Blossburg, PA • 570/638-2164 hillscreektruss@epix.net Keystone Truss & Manufacturing ▼ Beech Creek, PA • 570/962-2129 www.ybconline.com emiller@bcmfg.com Lehigh Valley Truss, Inc.

Bethlehem, PA • 610/317-2600 lvtruss@enter.net Lezzer Truss Systems -- York ▼

York, PA • 717/268-8900 www.lezzerlumber.com johnhoyd@lezzer.com

Lezzer Truss Systems, Inc. Curwensville, PA • 814/236-0975 www.lezzerlumber.com johnlloyd@lezzer.com Loc.Inc.

Erie, PA • 814/833-7734 www.locinc1.com Long Span Truss, Inc. Jermyn, PA • 570/254-6333

Montgomery Truss & Panel, Inc. ▼ Grove City, PA • 724/458-7500 www.montgomerytruss.com truss@montgomery.com

Northeast Building Systems Birdsboro, PA • 610/898-1122 www.nesystems.net

O.C. Cluss Truss ▼ Smithton, PA • 724/872-4120 Pioneer Pole Buildings, Inc. Schuylkill Haven, PA • 888/448-2505 www.pioneerpolebuildings.com

bobg@pioneerpolebuildings.com

April 2008

Pocono Truss, Inc. Stroudsburg, PA • 570/421-4077 poconotruss@chilitech.net

R & R Components, Inc. ▼ York, PA • 717/792-4641 www.rrcomponents.com truss@rrcomponents.com

Rigidply Rafters, Inc. Richland, PA • 717/866-6581 www.rigidply.com timriegel@rigidply.com S. R. Sloan, Inc. Orwigsburg, PA • 570/366-8934

Salem Millwork & Truss, Inc.

Delmont, PA • 724/468-5701

toddsalem@alltell.net

Shelly Enterprises, Inc.

Telford, PA • 215/723-5108

Stock Components-Lebanon 🖌

www.stockbuildingsupply.com

Stock Components-Paradise 🖌

Paradise, PA • 717/768-8244

www.stockbuildingsupply.com

Toll Integrated Systems, Inc.

Fairless Hills, PA • 215/428-6944

Toll Integrated Systems, Inc.

Morrisville, PA • 215/736-0111

Morrisville, PA • 215/295-8074

Universal Forest Products, Inc.

Emlenton, PA • 724/867-1100

Universal Forest Products, Inc.

Quarryville, PA • 717/284-4849

woodfab17566@peoplepc.com

RHODE ISLAND

SOUTH CAROLINA

Atlantic Building Components & Services, Inc.

North Kingstown, RI • 401/295-0669

customerservice@ufpi.com

Parker, PA • 724/399-2992

customerservice@ufpi.com

Wood Fabricators, Inc.

York, PA • 717/779-0327

www.vorkpbtruss.com

info@yorkpbtruss.com

York P-B Truss Inc

Trussco, Inc. 🔻

www.trussus.com

info@trussus.com

& Services, Inc. 🔻

www.atlanticbcs.com

www.boozer.net

ADG Wood Trusses LLC

Loris, SC • 843/716-0264

Easley, SC • 864/859-9425

Atlantic Building Components

jbroachjr@atlanticbcs.com

Boozer Lumber Company 🔻

lumber@boozerlumber.com

Builders FirstSource

Builders FirstSource V

Builders FirstSource

Builders FirstSource

Columbia, SC • 803/776-1326

Cowpens, SC • 864/463-1631

Florence, SC • 843/669-5101

Greenville, SC • 864/269-8110

www.buildersfirstsource.com

Loris, SC • 843/756-6400

Sumter, SC • 803/778-1921

www.buildersfirstsource.com

Richard.Gaylord@buildersfirstsource.com

dustin.stouffer@BuildersFirstSource.com

Builders FirstSource - Shaw, Inc.

www.buildersfirstsource.com

Moncks Corner, SC • 843/565-3999

Mifflin, PA • 717/436-9778

Truss Tech, Inc. 🔻

www.trusstech.ws

randy@trusstech.ws

A Pro-Build Company

www.strober.com

www.ufpi.com

U.S. Components, LLC -

Mverstown, PA • 717/272-7627

Load Star / Evergreen Plant ▼ Effingham, SC • 843/676-0343 www.harbinlumber.com truss.ecsflo@mindspring.com

Metrolina Truss Manufacturing Corp. ▼ Rock Hill, SC • 803/366-5139 Precision Roof Truss

Duncan, SC • 864/486-8770 www.precisionrooftruss.com office@precisionrooftruss.com

Quality Woodtruss, Inc Newberry, SC • 803/276-1112 www.qualitytruss.com quality_truss@mindspring.com

Razor Component Systems, Inc. ▼ Ridgeland, SC • 843/726-3387 www.razortruss.com

Solo Structures ◆ Richburg, SC • 703/481-9308 www.solostructures.com ksahramaa@solostructures.com

Stark Truss Company, Inc. ▼ Greycourt, SC • 864/409-0354 www.starktruss.com

Stark Truss Company, Inc. 🗸 🔻 Summerville, SC • 843/875-0550 www.starktruss.com

sales@carolinatruss.com Stock Building Supply, Inc. Charleston, SC • 803/747-7301

Stock Building Supply, Inc. Gaston, SC • 803/796-2174

Stock Components-Florence ✓ Timmonsville, SC • 843/346-5977 www.stocksupply.com

Universal Forest Products, Inc. Conway, SC • 843/248-0123 www.ufpi.com

customerservice@ufpi.com Universal Forest Products, Inc. Santee, SC • 803/854-3277

www.ufpi.com customerservice@ufpi.com US Components LLC -

A Pro-Build Company ▼ Nichols, SC • 843/526-1517 www.strober.com

SOUTH DAKOTA

Black Hills Truss & Component, LLC ▼ Rapid City, SD • 605/721-1118 mikefbhtc@rushmore.com

Component Manufacturing Company ▼ Sioux Falls, SD • 605/339-3647 www.reavesbuildings.com

Dakota Craft, Inc. ✓ ▼ Rapid City, SD • 605/341-6100 www.dakotacraft.com dakotacraft@dakotacraft.com

Dakota Craft, Inc. Wall Panel Plant ▼ Black Hawk, SD • 605/787-5319 www.dakotacraft.com

Engineered Truss Systems Sioux Falls, SD • 605/334-0350 www.engineeredtrusssystems.com ets@svtv.com

Mayfield Truss LLC Willow Lake, SD • 605/625-3314 www.mayfieldtruss.com kentn@mayfieldtruss.com

Superior Truss Systems LLC Belle Fourche, SD • 605/723-1300 Truss-Pro's Inc.

Britton, SD • 605/448-2202 www.trusspros.com

trusspro@brittonsd.com UBC Timber Roots Truss Plant Mitchell, SD • 605/996-0668 www.pro-build.com

mitchell.truss@timberroots.com TENNESSEE

84 Components 🖌 🔻

Knoxville, TN • 865/539-1484 nelsond@84lumber.com 84 Components ✓ La Vergne, TN • 615/287-0184 morrisd@84lumber.com

84 Components Murfreesboro, TN • 615/849-3777 Allstates Building Systems, LLC Erwin, TN • 423/743-0227 economy123@earthlink.net

Anderson Truss Company Alcoa, TN • 865/983-9485 andersontruss@bellsouth.net

Appalachian Building Components, Inc. Mountain City, TN • 423/727-8280 b_ezzell@abctruss.net

Automated Building Systems, Inc. ▼ Johnson City, TN • 423/926-2158 www.automatedbuildingsystems.net abs@planetc.com

Builders FirstSource ▼ Piney Flats, TN • 423/538-8102 www.buildersfirstsource.com

Duncan Lumber, Inc. New Tazewell, TN • 423/626-7225 dtruss.jim@centurytel.net

Eagle Truss LLC Collinwood, TN • 931/724-5161 eagletruss@tds.net

Hiwassee Builders Supply Inc. Athens, TN • 423/745-4704 www.hiwasseebuilderssupply.com dbeatv1025@bellsouth.net

Huskey Truss & Building Supply ▼ Franklin, TN • 615/791-0100 www.huskeytruss.com wbutters@huskeytruss.com

Kilby Truss, Inc. ▼ Kingsport, TN • 423/239-9091 kilbyinc@aol.com

McGuffin Truss & Components, Inc. ▼ Morristown, TN • 423/581-7495 info@mcguffintruss.com

Norvell & Wallace Lumber Co. Nashville, TN • 615/350-8703 www.norvellwallace.com khnorvellwallace@aol.com

Orgain Components ▼ Clarksville, TN • 931/645-3324 www.orgainbldg.com orgaintruss@earthlink.net

Raney Truss Decaturville, TN • 731/852-2552 Raney Truss Nashville Decaturville, TN • 615/673-2676

www.raneytruss.com raneytruss@mail.com

Rogers Manufacturing Company ▼ Ashland City, TN • 615/792-8722 www.rogersmfg.com

Sterling Building Systems Lawrenceburg, TN • www.SterlingBldg.com

Stewart Truss Company, LLC. ▼ Fairview, TN • 615/799-8787 www.stewartlumber.com/stewart_truss.html stewart.truss@stewartlumber.com

The CS Truss Company, Inc. Sweetwater, TN • 423/337-7270 chris@tellico.net

The Wakefield Corporation ◆ Knoxville, TN • 865/675-1550 www.summitpanels.com tgerringer@thewakefieldcorp.com

Tindell's, Inc. ▼ Knoxville, TN • 865/691-6505 www.tindells.com steveb@tindells.com

Tri-State Truss Company, Inc. ▼ Cleveland, TN • 423/472-3389 bdowdy@tristatetruss.com

Universal Forest Products, Inc. ▼ Ooltewah, TN • 423/238-4267 www.ufpi.com customerservice@ufpi.com

Wausau Homes, Inc. Lawrenceburg, TN • www.WausauHomes.com

nnician Training (TTT) Participant **Structural Building Components Magazine**

In-Plant WTCA QC Certified Truss Technician Training (TTT) Participant A Operation Safety Plant Certified Cold Formed Steel Council (CFSC) Member

Witt Building Material Company, Inc.

Knoxville, TN • 865/588-5331 www.wittbuilding.com lanz02@iol24.com

TEXAS 84 Components Von Ormy, TX • 210/623-2884 www.84lumber.com

wilsonc@84lumber.com Alamo Truss & Components, Inc.

San Antonio, TX • 210/662-7575 lerovg@alamotruss.com All Pan, Ltd. V

Houston, TX • 713/434-8343 www.allpan.com Allied Truss Bullard, TX • 903/586-1982

www.alliedtruss.com allied@nctv.com

American Truss Systems, Inc. Houston, TX • 281/442-4584 www.americantrusssystems.com

jdermer1@aol.com Associated Truss & Lumber Company 🔻

Mesquite, TX • 972/226-1973 www.associatedtruss.com trusssales@associatedtruss.com

Bayou City Truss Inc. Houston, TX • 281/460-5898 gregdermer2002@aol.com

BMC West Rosenberg, TX • 281/238-1100 **BMC West Corporation**

Abilene, TX • 325/698-4465 www.bmcwest.com white@bmcwest.com

BMC West Corporation El Paso, TX • 915/821-8333 www.bmcwest.com

BMC West Corporation Frisco, TX • 972/335-2999 www.bmcwest.com paterson@bmcwest.com

BMC West Corporation 🔻 Houston, TX • 281/569-2589 www.bmcwest.com

BMC West Truss & Components 🖌 🔻 New Braunfels, TX • 830/625-3417 www.bmcwest.com gonzales@bmcwest.com

Builders FirstSource V Dallas, TX • 214/880-3500 www.buildersfirstsource.com info@buildersfirstsource.com

Builders FirstSource 🔻 Lewisville, TX • 972/221-7632 www.buildersfirstsource.com Victor.Rojas@buildersfirstsource.com

Builders FirstSource 🔻 San Antonio, TX • 210/698-0914

CTX Builders Supply 🔻 Buda, TX • 512/295-2401

CTX Builders Supply 🔻 Carrollton, TX • 972/245-8531 www.ctxbs.com info@ctxbs.com

Custom Homeworks, Ltd. Houston, TX • 713/532-8115 customhomeworks@sbcglobal.net East Texas Truss & Metal Supply, Inc.

Hillister, TX • 409/283-3728 www.easttexastruss.com ron@easttexastruss.com El Paso Truss Inc.

El Paso, TX • 915/751-0025 eptruss@aol.com Empire Truss & Building Components

Huntsville, TX • 936/295-0189 empiretruss@totalzone.com

First Truss & Wall Mesquite, TX • 469/916-3177 www.colemanhomesdfw.com Lavne@colemanhomesdfw.com

April 2008

66

Fort Worth Lumber Company Fort Worth, TX • 817/293-5211 www.fortworthlumber.com fwlctruss@yahoo.com

Foxworth-Galbraith Lumber Company Anthony, TX • 915/790-5900 ghall@foxgal.com Foxworth-Galbraith Lumber Company Dallas, TX • 972/437-6100

www.foxgal.com Foxworth-Galbraith Lumber Company El Paso, TX • 915/778-9751 www.foxgal.com FrameTek Inc

Houston, TX • 713/974-0183 www.gbillc.com Hart Components 🔶

San Antonio, TX • 210/337-6464 www.hartcomponents.com frame@hartcomponents.com

Johnson Components, Inc. San Antonio, TX • 210/310-0023 icpanels@swbell.net

Lampasas Building Components of Texas 🔻 Lampasas, TX • 512/556-2180 lbctruss@sbcglobal.net

Lockhart Truss Company 🔻 Lockhart, TX • 512/398-5300 Lone Star Truss, LLC Mabank, TX • 903/887-3196 Longhorn Truss LLC Lott. TX • 254/584-2469

ctrov@afo.net Loredo Truss Company, Inc. 🔻 Austin, TX • 512/926-9518 www.loredotruss.com sonny@loredotruss.com

MG Building Materials Ltd. San Antonio, TX • 210/623-4770

MG Building Materials Truss Division 🔻 San Antonio, TX • 210/798-0650 casey@mgtruss.com Midland CDC Midland, TX • 432/682-2520 davidd@midlandhcc.com

Mid-Valley Truss & Door Co. Harlingen, TX • 956/428-7090 lftcfbk@aol.com

N. B. Roof and Floor Trusses Littlefield, TX • 254/865-7556 www.nbtruss.com iason@nbtruss.com North Texas Truss Littlefield, TX • 806/385-5533 www.northtexastruss.com

northtexastruss@aol.com North Texas Truss & Components Arlington, TX • 817/633-0330

Panel Truss Texas, Inc. 🔻 Henderson, TX • 903/657-7000 www.paneltruss.com donnie@paneltruss.com

Pro-Build V Mercedes, TX • 956/755-0303 www.hopelumber.com

jgarcia@hopelumber.com Pro-Build Prosper, TX • 972/346-3431

www.hopelumber.com Pro-Build - Austin Truss Store #24 🔻 Jarrell, TX • 512/746-2540 www.pro-build.com

Pro-Tech Manufacturing, Inc. 🔻 Schertz, TX • 210/651-5888

R. E. Sweeney Company, Inc. Fort Worth, TX • 817/834-7191 degrootd@swbell.net Rio Truss, L.P. McAllen, TX • 956/682-9822 riotruss@sc2000.net

Rogers Manufacturing Company Bedford, TX • 817/540-6400 www.rogersmfg.com bryan@rogersmfg.com Rogers Manufacturing Company

Houston, TX • 713/780-3449

Rushin Truss Company Wylie, TX • 972/442-3544 rushtrus@airmail.net San Antonio Truss Co, Inc. San Antonio, TX • 210/736-9629 www.satruss.com satruss@sbcglobal.net STACC - Scholl Truss and Component Company 🖌 🔻

Houston, TX • 713/690-7888 www.scholltacc.com Stark Truss Company, Inc. 🔻 Hearne, TX • 979/477-6676 www.starktruss.com

tim.willett@starktruss.com Stark Truss Company, Inc. 🔻 Sherman, TX • 903/893-5329 www.starktruss.com

Stock Components-Austin 🖌 🔻 Austin, TX • 512/444-3172 www.stocksupply.com ron.kallas@stocksupply.com

Stock Components-Schertz Schertz, TX • 210/651-5006 Structural Wood Components, Inc. Magnolia, TX • 281/259-0668 Textruss Component Building, Inc. Austin, TX • 512/836-4830 www.textruss.com

doyle.b@sbcglobal.net Timber Tech Texas, Inc. 🔻 Cibolo TX • 210/658-7057 www.timbertechtexas.com gweaver@timbertechtexas.com

Titan Truss Co Brookshire, TX • 281/375-7400 broadway@evi.net

Trimco El Paso, TX • 915/855-8501 josephtrimco@aol.com

TrussMate, Inc. 🔻 Liberty Hill, TX • 512/515-5970 www.trussmate.com Trussway, Ltd. Cedar Park, TX • 512/244-0573

Trussway, Ltd. - Southwest Division 🔻 Houston, TX • 713/691-6900 www.trussway.com

Trussway, Ltd. - Western Division 🔻 Fort Worth, TX • 817/589-1467 **Universal Forest Products** New Waverly, TX • 936/295-3411 Universal Forest Products, Inc.

Burleson, TX • 817/447-1000 www.ufpi.com customerservice@ufpi.com

Universal Forest Products, Inc. San Antonio TX • 210/655-6053 www.ufpi.com ericiames@truss.com Universal Forest Products, Inc. - #271

Kyle, TX • 512/262-5000 www.ufpi.com customerservice@ufpi.com

Universal Forest Products, Inc. - #343 🔻 Houston, TX • 281/829-5716 www.ufpi.com customerservice@ufpi.com Universal Forest Products, Inc. - #350

Dallas, TX • 972/880-3099 www.ufpi.com customerservice@ufpi.com

Zarsky Lumber V Victoria, TX • 361/573-2479 www.zarsky.com

Zarsky Lumber Co., Inc. 🔻 McAllen, TX • 956/630-4275 www.zarsky.com phillip@zarsky.com

UTAH 84 Components Plant #2280 West Jordan, UT • 801/966-8484 harrisr@84lumber.com

Aspen Components, Inc. 🔻 Cedar City, UT • 435/867-5852 aspen@infowest.com

Automated Structures Inc. Oaden, UT • 801/732-9300

BMC West Corporation Orem UT • 801/224-0541 www.bmcwest.com sessions@bmcwest.com

BMC West Corporation -Salt Lake Truss 🔻 West Jordan, UT • 801/565-3500

www.bmcwest.com Burton Lumber and Hardware Co Salt Lake City, UT • 801/952-3800

www.burtonlumber.com debbiei@burtonlumber.com Dixie Component Systems, Inc. Saint George, UT • 435/628-3649

Solid Truss Ogden, UT • 801/334-0663 solidtruss@msn.com

Standard Builders Supply, Inc. 🔻 Salt Lake City, UT • 801/487-7731 www.standardbuilders.net kevinh@standardbuilders.net

Stock Components-Ogden 🖌 🔻 Ogden, UT • 801/621-0700 Stock Components-Salt Lake City V

Salt Lake City, UT • 801/973-7020 steve.richins@stocksupply.com Stock Components-St. George 🖌 🔻

St George, UT • 435/652-0708 Truss Plant, LLC

Salt Lake City, UT • 801/972-0090 **UBC Timber Roots** Salt Lake City, UT • 801/433-4400 www.pro-build.com

West Truss Inc. 🔻 West Jordan, UT • 801/280-3212 craigcrosby@digis.net

VIRGINIA

Allied Systems/Annandale Millwork 🖌 Winchester, VA • 540/665-9600 www.amcasc.com rfrogale@amcasc.com

Berry Truss & Component Shop, Inc. Chilhowie, VA • 276/646-5333 www.berryhomecenter.com Better Living Components, Inc. Charlottesville, VA • 434/978-1666

truss@btrlvg.com Blue Ridge Truss & Supply, Inc. 🔻 Basye, VA • 540/856-2191 www.blueridgetruss.com kevinlear@blueridgetruss.com

Builders FirstSource - Culpeper Truss 🔻 Elkwood, VA • 540/727-8801 www.buildersfirstsource.com

Builders Supply Co. of Petersburg Inc. Petersburg, VA • 804/732-4820 bsoptruss@verizon.net Central Valley Truss, Inc.

Fulks Run, VA • 540/896-3803 peery2@shentel.net

Chesapeake Structural Systems Charles City, VA • 804/966-8340 CHESTRUC@aol.com

Dominion Truss 🔻 Abingdon, VA • 276/466-8787 www.dominiontruss.com sales@dominiontruss.com

Glaize Components 🖌 La Crosse, VA • 434/757-1234 www.glaize.net

Glaize Components 🖌 Winchester, VA • 540/665-0078 www.glaize.net scampbell@glaize.net Homestead Building Systems, Inc. Bristow, VA • 703/331-5600 dave.baird@homesteadbuildingsystems.com

Jones Building Systems and Sales Inc. Halifax, VA • 434/572-1379 trussme@hotmail.com Kempsville Building Materials Chesapeake, VA • 757/485-8594

✓ In-Plant WTCA QC Certified ▼ Truss Technician Training (TTT) Participant 🔺 Operation Safety Plant Certified ◆ Cold Formed Steel Council (CFSC) Member

www.sbcmag.info

Massaponax Building Components Fredericksburg, VA • 540/898-0013 mbctruss@aol.com

White Rock Truss, LLC

All Services, Inc 🔶

allsei1@aol.com

Ewing, VA • 276/445-5990

Yakima WA • 509/248-0440

Armstrong Lumber Co. Inc.

Auburn WA • 253/833-6666

www.armstrong-homes.com

krisr@armstrong-homes.com

Everett, WA • 425/303-0661

BMC West Corporation 🔻

BMC West Corporation

BMC West Corporation

gallagher@bmcwest.com

Elkhorn Truss, L.L.C. 🔻

www.elkhorntruss.com

www.epictruss.com

info@epictruss.com

www.e-truss.net

evergreen@e-truss.net

Louws Truss, Inc.

www.louwstruss.com

www.pro-build.com

www.pro-build.com

www.pro-build.com

www.pro-build.com

www.pro-build.com

Northwest Truss

sales@louwstruss.com

Issaquah, WA • 425/391-8000

Tacoma, WA • 253/582-1444

Chinook, WA • 360/777-8084

ahughes@elkhorntruss.com

Epic Truss Systems Ltd. 🔻

Sumas WA • 604/850-3522

Evergreen Truss & Supply V

Deer Park WA • 509/276-5088

Evergreen Truss Company, Inc.

Vancouver, WA • 360/256-2300

evergreentrussco@vahoo.com

Ferndale, WA • 360/384-9000

Auburn, WA • 253/833-1050

Lumbermen's Building Centers

Arlington, WA • 360/403-9310

Lumbermen's Building Centers

Puyallup, WA • 253/845-7589

Lumbermen's Building Centers

www.lumbermens-building.com

Lumbermen's Building Centers

Walla Walla, WA • 509/525-4000

Lumbermen's Building Centers West Richland, WA • 509/627-0288

Marson & Marson Lumber, Inc

www.marsonandmarson.com

ken@marsonandmarson.com

Pasco, WA • 509/545-9003

Arlington, WA • 360/435-8397

reubencook@osolumber.com

josephsuperfisky@osolumber.com

Pacific Panel and Steel Truss, Inc.

Darrington, WA • 360/436-2115

Vancouver, WA • 360/213-1600

www.pacificpanelsteeltruss.com

info@pacificpanelsteeltruss.com

Woodinville, WA • 425/481-0900

Structural Components, Inc.

Yakima, WA • 509/457-8530

Oso Lumber Kent Location

Kent, WA • 253/872-0184

nwtruss@bentonrea.com

www.osolumber.com

www.osolumber.com

Oso Truss Company

www.osolumber.com

Roof Truss Supply, Inc.

strcomp@nwinfo.net

Leavenworth, WA • 509/548-5829

Oso Lumber and Hardware, Truss Division 🔻

Spokane Valley, WA • 509/924-2420

Lumbermen's Auburn Truss Division

www.bmcwest.com

www.bmcwest.com

www.allservicesteelbuildings.com

WASHINGTON

Metwood Building Solutions Boones Mill, VA • 540/334-4294 www.metwood.com information@metwood.com

Panel Systems, Inc. Lorton, VA • 703/550-1466 info@psiincusa.com Potomac Supply Corp. Kinsale, VA • 804/472-2527 www.potomacsupply.com

rgouldin@potomacsupply.com Roper Brothers Lumber Company Component Div 🔻 Newport News, VA • 757/595-4920

www.roperlumber.com iriffe@roperlumber.com Ruffin & Pavne Incorporated Richmond, VA • 804/329-2691

Skyline Building Systems LLC 🖌

jmckinney@skylinetruss.com

Stark Truss Company, Inc.

Doswell, VA • 804/876-3087

courtney.erb@starktruss.com

Stock Components-Culpepper

Culpeper, VA • 540/825-3924

Structural Technologies LLC

Doswell, VA • 888/616-0615

Salem, VA • 540/387-0273

Toll Integrated Systems, Inc.

Emporia, VA • 434/634-8888

ciohnson@tollbrothersinc.com

Susan, VA • 804/556-3611

Melfa, VA • 757/787-3014

bookkeeper@trusstech.net

Trussway, Ltd. - Eastern Division 🔻

Fredericksburg, VA • 540/898-3477

Newport News, VA • 757/833-5300

South Hill, VA • 804/447-6565

West Point, VA • 804/843-3203

www.timbertruss.com

tths@roanoke.infi.net

www.tollbrothers.com

Truss Incorporated

trussinc@inna.net

Truss Tech Inc. 🔻

Truswood, Inc. 🔻

Truswood, Inc.

Imims@truswood.com

kroberts@truswood.com

U.S. Components, LLC -

A Pro-Build Company 🔻

www.pro-build.com

www.pro-build.com

www.ufpi.com

www.ufpi.com

www.ufpi.com

U.S. Components, LLC.

A Pro-Build Company ▼ Danville, VA • 434/793-0217

Ann.McDaniel@Strober.com

customerservice@ufpi.com

customerservice@ufpi.com

customerservice@ufpi.com

Yorktown, VA • 757/253-8787

South Hill, VA • 434/955-2040

mclendenin@vatrusses.com

www.WausauHomes.com

Virginia Trusses Inc. 🔻

Wausau Homes, Inc.

April 2008

Universal Forest Products, Inc.

Pearisburg, VA • 540/921-1286

Universal Forest Products, Inc.

Fishersville, VA • 540/943-2737

Universal Forest Products, Inc.

Chesapeake, VA • 757/485-3190

Timber Truss Housing Systems, Inc.

www.carolinaholdings.com

Sterling Building Systems

www.SterlingBldg.com

www.skvlinetruss.com

www.starktruss.com

South Hill VA .

Harrisonburg, VA • 540/434-9497

Tacoma Truss Systems, Inc. Spanaway, WA • 253/847-2204 www.tacomatruss.com mike@tacomatruss.com

Tectonix Olympia, WA • 360/943-5433 tectonix@tectonix.com

The Truss Company & Building Supply ▼ Sumner, WA • 253/863-5555 www.thetrussco.com clifff@thetrussco.com

Tri-County Truss - Longview 🔻 Longview, WA • 360/501-8400

Tri-County Truss, Inc. 🖌 🔻 Burlington, WA • 360/757-8500 www.tricountytruss.com

Truss Components of Washington Tumwater, WA • 360/753-0057 www.trusscomponents.com chad@trusscomponents.com

Trussworks, LLC Bothell, WA • 425/483-8787 www.trussworksllc.com brians@trussworksllc.com

Trus-Way of Tri-Cities, Inc. Vancouver, WA • 509/543-7594 www.trus-way.com

Trus-Way, Inc. 🔻 Vancouver, WA • 360/750-1470 www.trus-way.com Tru-Truss, Inc.

Lacey, WA • 360/491-8024 www/trutruss.com

VanderPol Building Components, Inc. Lynden, WA • 360/354-5883 www.vanderpol.com sales@vanderpol.com

Woodinville Lumber & Truss 🔻 Woodinville, WA • 425/488-8500 www.woodinvillelumber.com

Woodinville Lumber South V Longview, WA • 360/501-8500

Woodinville Truss, Inc. 🔻 Woodinville, WA • 425/483-4101 woodtruss@msn.com

WEST VIRGINIA Allensville Planing Mill Inc.

Martinsburg, WV • 304/264-5900 www.apm-inc.net mfg@apm-inc.net

Babcock Lumber Company; Truss Division Glenville, WV • 304/462-8660 www.babcocklumber.com blctrusssales@rtol.net Code Plus Components

Martinsburg, WV • 304/274-5700 cpctruss@hotmail.com

Mill Branch Industries Capon Bridge, WV • 304/856-2552 www.millbranchindustries.com eknight@millbranchindustries.com

Universal Forest Products, Inc. Ranson, WV • 800/488-8474 www.ufpi.com cjoseph@ufpi.com

WISCONSIN

84 Components McFarland, WI • 608/838-8488 brassfieldj@84lumber.com

Amwood Homes, Inc 🔻 Janesville, WI • 608/756-2989 www.amwoodhomes.com amwood1@amwoodhomes.com

Automated Building Components, Inc. 🗸 🔻 Chetek, WI • 715/924-4867 www.trussabc.com

Automated Building Components, Inc. 🖌 🔻 Sharon WI • 262/736-2500 www.trussabc.com

Automated Products, Inc. Marshfield, WI • 715/387-3426 www.apiebs.com customer.contact@apiebs.com

Beaver Builders Supply Inc. Holmen, WI • 608/526-3232 www.beaverbuilderssupply.com

Structural Building Components Magazine

Best-Built Construction Components Marshall, WI • 608/655-3455 www.besttrusses.com sales@besttrusses.com

Blenker Building Systems, Inc. 🔻 Amherst, WI • 715/824-5665 www.blenkerco.com iason.blenker@blenkerco.com

Braun Building Center Manitowoc, WI • 920/682-0143 kneumann@braunbuilding.com

Brunsell Lumber & Millwork 🖌 🔻 Mount Horeb, WI • 608/437-7183 www.brunselllumber.com brunsellcomponent@brunsell.com

Custom Component Company 🖌 🔻 🔶 Racine, WI • 262/632-8840 www.customcomponentcompany.com

K-Wood Truss Rafters, Inc. Grantsburg, WI • 715/689-2503 www.kwoodtruss.com clkwood@grantsburgtelcom.net

Manion Truss and Components 🔻 Superior, WI • 715/395-7890 mtci@centurytel.net

Nelson Truss, Inc 🔻 Edgerton, WI • 608/884-6141 www.nylumber.com nelsontruss@nelsontruss.com

Plymouth Foam Plymouth, WI • 800/446-2188 www.plymouthfoam.com

Precision Steel Trusses Inc 🔻 🔶 West Salem, WI • 608/786-4545 www.precisionsteeltrusses.com dpogreba@pstruss.com

Richco Structures 🖌 🔻 De Pere, WI • 920/336-9400 www.richcostr.com

Richco Structures 🖌 🔻 Haven, WI • 920/565-3986 www.richcostr.com

Riverstone, Inc Wausau, WI • 715/849-8899 riverstonesales@airnetisp.com

Rock Wood Building Components East Troy, WI • 262/642-3800 www.rockwoodbuilding.com info@rockwoodbuilding.com

Select Trusses & Lumber West Salem, WI • 608/786-2414 www.selecttrusses.com Dpogreba@selecttrusses.com

Sterling Building Systems Wausau, WI www.SterlingBldg.com

Stock Components-Delavan 🖌 🔻 Delavan WI • 262/728-0110 malcolm.tisdale@stocklumber.com

Stock Components-Green Bay 🖌 🔻 Green Bay, WI • 920/496-5094

Truss Systems, Inc. ▼ Little Chute, WI • 920/687-1100 www.trusssystems.com swhalen@trusssystems.com

Trussco V Appleton, WI • 920/739-8199 trussco-info@new.rr.com

Truss's Plus, Inc. Mayville, WI • 920/387-2524 gsteinbach@charter.net

Trussworks, Inc. Hayward, WI • 715/634-2000 www.trussworksinc.com

UBC Timber Roots DePere 🖌 🔻 De Pere, WI • 920/983-4200 www.pro-build.com

UBC Timber Roots Truss Plant Brownsville, WI • 920/269-4786 www.pro-build.com brownsville.wi@timberroots.com

UBC Timber Roots Truss Plant 🔻 Middleton, WI • 608/836-1941 www.pro-build.com middleton.truss@timberroots.com

✓ In-Plant WTCA QC Certified ▼ Truss Technician Training (TTT) Participant 🔺 Operation Safety Plant Certified ◆ Cold Formed Steel Council (CFSC) Member

United Building Centers Wausau, WI • 715/842-9331 www.pro-build.com

Universal Forest Products, Inc. Janesville, WI • 608/755-6200

Valley Trusses, Inc. Kaukauna, WI • 920/766-0601 valleytrusses@aol.com

Walters Buildings Allenton, WI • 262/629-5521 www.waltersbuildings.com waltersbuildings@waltersbuildings.com

Wausau Homes, Inc. 🔻 Wausau, WI • 715/359-7272 www.WausauHomes.com opatikf@wausauhomes.com

Windsor Building Systems 🔻 Madison WI • 608/241-2185 housing@windsorllc.net

Wisconsin Truss, Inc. Cornell, WI • 715/239-6465 www.wisconsintruss.com wistruss@wisconsintruss.com

WYOMING

Building Components, Inc. Gillette, WY • 307/682-3653 Diamond Truss, FLLC V

Ralston, WY • 307/754-3696 www.diamondtruss.com gailf@tctwest.net

Laramie Trusses Laramie, WY • 307/745-0289

home.earthlink.net/~laramietrusses/ laramietrusses@yahoo.com Teton Truss

Etna, WY • 307/883-4943 neeb@tetontruss.com

Truss Craft 🖌 🔻 Cheyenne, WY • 307/635-1635 www.trusscraft.com trusscraft@aol.com

BAHAMAS Trussco, Ltd. 🔻 🔶 Nassau, • 242/361-7764

ggongora@coralwave.com CANADA

AKX Lumber Ltd. Calgary, AB • 403/287-2728 akx@telus.net



WTCA CHAPTERS

Alabama Component

Manufacturers Association

Components Association

Components Association

www.wtcacalesca.com

www.ctmachapter.com

Georgia Component

Inland Empire Truss

Fabricators Association Rathdrum, ID • 208/687-9490

Component Manufacturers

Manufacturers Association

Oxford, GA • 770/534-0364

Association of the Rio Grande

Anthony, TX • 915/790-5900

Central Florida Component

Manufacturers Association

Sanford, FL • 407/323-6990

Lakewood, CO • 303/944-8436

Shelby, AL • 205/669-4188

Arkansas Structural Building

Fort Smith, AR • 479/783-8666

California Engineered Structural

Oceanside, CA • 760/967-6171

All-Fab Building Components (AB) Inc. Acheson, AB • 780/962-4484 www.all-fab.com edm@all-fab.com

Startek Enterprises Ltd. Vulcan, AB • 403/485-6104 www.startekenterprises.com startek.ent@hotmail.com

TrueBeam Structures High Prairie, AB • 780/523-4110 www.truebeam.ca dhowie@truebeam.ca

Western Integrated Building Systems Inc High River, AB • 403/652-1772 www.everythingprefab.com global@platinum.ca

Pacific Truss Cobble Hill, BC • 250/743-5584 www.pacificbuildingsystems.com lorne.winship@pacificbuildingsystems.com

Truline Truss 🔻 Creston, BC • 250/428-7416 U.S. Components, LLC -

A Pro-Build Company Coldstream, BC • 250/545-0151 www.pro-build.com Vicerov Homes Richmond, BC • 604/274-8700 mawer@vicerov.com

West Coast Home & Truss Ltd Surrey, BC • 604/580-3275 www.westcoasttruss.ca asdhesi@westcoasttruss.ca

All-Fab Building Components Inc. Stony Mtn, MB • 204/344-5404 www.all-fab.com

All-Fab Building Components Inc. 🔻 Winnipeg, MB • 204/661-8880 www.all-fab.com winnipeg@all-fab.com Manu-Fab Building Components, LTD 🔻

Newton, MB • 204/267-2112 manufab@portage.net

Hospitality Homes Ltd. Woodstock, NB • 888/544-3100 www.hosphomes.com info@hosphomes.com

Timber Top Trusses Ltd. 🖌 🔻 Grand Falls, NB • 506/473-5722 Tandelle Truss

www.ufpi.com

Vismas Inc

Toronto, ON .

Ilderton, ON • 519/666-1360

abeuerman@tandelletruss.com

Tecumseh, ON • 519/979-9473

Tecumseh Truss Systems Inc.

www.tecumsehtruss.ca

info@tecumsehtruss.ca

Timberfield Roof Truss 🖌

London, ON • 519/659-2711

www.timberfieldrooftruss.com

info@timberfieldrooftruss.com

Universal Forest Products Inc.

customerservice@ufpi.com

Vicerov Homes Limited

usimpson@vicerov.com

Watford Roof Truss Ltd.

www.watfordtruss.on.ca

Adam Lumber, Inc. 🔻

kirk@adamgroup.com

www.clyvanor.com

info@clyvanor.com

Clyvanor Ltd

Modulex Inc.

jeffb@watfordtruss.on.ca

Watford, ON • 519/876-2612

Waterloo, QC • 450/539-1858

St Georges, QC • 418/228-7690

Distribution Toiture Mauricienne Inc.

Trois Rivieres, QC • 800/263-7265

Quebec City, QC • 418/681-0133

modulex@modulex-international.com

Thetford Mines, QC • 418/338-2888

Saint Anges, QC • 418/253-5454

Laurier Station, QC • 418/728-3449

kathypoulin@structuresrbr.ca

www.modulex-international.com

www.toituremauricienne.com

mike@openjoist2000.com

See ad on page 29.

Structures Canatruss

www.canatruss.com

info@canatruss.com

Structures RBR Inc 🔻

Ultratec Structures Inc.

estimation@ultratec.gc.ca

www.ultratec.gc.ca

Thorndale, ON • 519/461-1180

Port Hope, ON • 905/885-8600

www.timbertop.nb.ca sales@timbertop.nb.ca Fonthill Lumber Ltd Fonthill, ON • 905/892-2641 www.fonthill.com

Garden River Truss Co. Garden River, ON • 705/942-6774 artc@xplornet.com Kent Trusses Limited Barrie, ON • 705/733-3414

Kent Trusses Limited 🔻 Sundridge, ON • 705/384-5326 www.kenttruss.com Kent Trusses Limited

Timmins, ON • 705/268-8800 marcl@kenttruss.com Locke Truss Company Ltd V

Brockville, ON • 613/342-2388 www.locketruss.com garyl@locketruss.com Millwork Truss Centre Bowmanville, ON • 905/623-9500

gail@rushwood.ca Parliament Building Supplies Toronto ON • 416/466-6601 www.pbsupplies.ca vipiain@pbsupplies.ca

Phoenix Building Components Barrie, ON • 705/733-3843 www.phoenixbuilding.ca

jeffallan@phoenixbuilding.ca Rockett Lumber Mississauga, ON • 905/275-1800 www.rockettlumber.com stephen_rockett@rockettlumber.com

Rockett Lumber East Courtice ON • 905/434-1900 www.rockettlumber.com harry sillen@rockettlumber.com Soo Mill & Lumber Co. Ltd

Sault Ste Marie, ON • 705/759-0443 rpmacgil@soomill.com Tampa Hall LTD 🖌 Ayr, ON • 519/632-7437

www.tampahall.com tampahall@tampahall.com



Association

As of March 13, 2008

WTCA Chapters play a key role in the future of the structural building components industry. For an industry to be successful, it must have full participation of all members. Local chapters provide the opportunity to actively participate and shape its future. For more information, contact us at chapters@sbcindustry.com.

Iowa Truss Manufacturers Association Des Moines, IA • 515/283-7100 Mid Atlantic Wood Truss Council Telford PA • 215/723-5108 Mid South Component Manufacturers Association Meridian MS • 601/483-3941 Minnesota Truss Manufacturers Association Minneota, MN • 507/872-5195 www.mtmawtca.com **Missouri Truss Fabricators Association** Plattsburg, MO • 816/930-3177 www.mtfachapter.com Colorado Truss Manufacturers Association North Florida Component Manufacturers Association Jacksonville, FL • 904/821-5200 Northwest Truss Fabricators Association

Auburn, WA • 253/833-1050 www.nwtfa.com South Carolina Component Manufacturers Association Easley, SC • 864/859-9425 South Florida WTCA Palm City, FL • 772/781-8104 www.sfwtca.org

Southern Nevada Component Manufacturers Association North Las Vegas, NV • 702/657-1889 glenn@sunstatenv.com Southwest Florida Truss Manufacturers Association Fort Myers, FL • 863/385-8242 Tennessee Truss Manufacturers La Vergne, TN • 615/287-0184 Truss Manufacturers Association of Texas Austin, TX • 512/836-4830 www.tmatchapter.com West Florida Truss Association Tampa, FL • 813/887-3664 Western Component Manufacturers Association Sherwood, OR • 503/825-4585 Wisconsin Truss Manufacturers Association Edgerton, WI • 608/884-6141

www.wiwtca.com Wood Truss Council of Michigan Marne, MI • 616/677-3743 www.wtcmich.com

Wood Truss Council of the Capital Area Emporia, VA • 434/634-8888 Wood Truss Council of North Carolina Albemarle NC • 704/983-1144 www.wtcnc.com WTCA - Arizona Tucson, AZ • 520/882-3709 WTCA - Illinois Rockford, IL • 815/332-4904 WTCA - Indiana Mooresville, IN • 317/834-5380 WTCA - Kentucky Lexington, KY • 859/255-2481 WTCA - New York Vails Gate, NY • 845/562-5442 WTCA - Northeast Florence, MA • 413/584-1194 WTCA Canada Chapter/ Chapitre canadien de la WTCA Mississauga, ON • 905/275-1800 WTCA Ohio Chapter Association Canton, OH • 330/478-2100 www.wtcaoh.com



Associate Members

Please note that WTCA Associate Members are categorized based on the classification notes on their WTCA Membership Application In many cases, these companies may provide more services than that classification indicates. Look for a detailed "Associate Member/ Product Listing" in the 2008 Buyer's Guide & Supplier Showcase to be polybagged with the November issue of SBC Magazine.

ARCHITECT

Michael C. Hand Mattituck, NY • 631/298-2250 draw4u2@optonline.net

Robert C. Smelker Associates 🖌 Honolulu, HI • 808/282-4998 rsca@hawaii.rr.com

ASSOCIATION American Forest & Paper Association Washington, DC • 202/463-2700 www.awc.org awcinfo@afandpa.org American Institute of Timber Construction Centennial, CO • 303/792-9559

www.aitc-glulam.org info@aitc-glulam.org Association of Minnesota Building Officials Fairmont, MN • 763/531-5122

www.ambo-icc.org raxel@ci.new-hope.mn.us **Canadian Wood Council** Ottawa, ON • 613/747-5544 www.cwc.ca

info@cwc ca Carbeck Structural Components Institute Madison, WI • 608/310-6732 www.carbeck.org

The Evergreen Foundation Bigfork, MT • 406/837-0966 www.evergreenmagazine.com jim@evergreenmagazine.com Florida Building Material Association Mount Dora, FL • 352/383-0366

www.fbma.org mail@fbma.org Housing Inspection Foundation Alexandria, MN • 320/763-6350

hif@iami.org MSR Lumber Producers Council Helena MT • 888/848-5339 www.msrlumber.org www.msrlumber.org msrlpc@msrlumber.org See ad on page 13

See ad on page 13. **NAHB Research Center** Upper Marlboro, MD • 301/249-4000

www.nahbrc.org National Association of Home Builders Washington, DC • 800/368-5242 National Frame Building Association

Lawrence, KS • 785/843-2444 www.nfba.org nfba@nfba.org National Lumber & Building Material

Dealers Association Washington, DC • 800/634-8645 www.dealer.org nlbmda@dealer.org

Northwestern Lumber Association Minneapolis, MN • 763/595-4055 www.nlassn.org

Southeastern Lumber Manufacturers Association Forest Park, GA • 404/361-1445 www.slma.org steve@slma.org

Southern Forest Products Association Kenner IA • 504/443-4464 www.sfpa.org STUTHERN PINE mail@sfpa.org See ad on page 53

Truss Plate Institute 🗸 Alexandria, VA • 703/683-1010 www.tpinst.org mcassidy@tpinst.org

April 2008

Western Wood Products Association Portland, OR • 503/224-3930 www.wwpa.org info@wwpa.org

BANDING/STRAPPING/ COVERS/WRAP SUPPLIER **BOSS Tiedowns & Strapping** Wells TX • 936/867-4801 www.boss-strapping.com

blake@boss-strapping.com Cordstrap USA Inc. Racine WI • 262/898-6670 www.cordstrap.net sales.mw.usa@cordstrap.net

Strap & Wrap Mooresville, NC • 704/662-9435 www.strapandwrap.com info@strapandwrap.com BUILDER

A.V. Designs Donna, TX • 956/464-7041 archdudeviktor@yahoo.com

Daehwa Jamesville, NY • 315/447-3471 kimhanseok@gmail.com GemTek Homes, LP Houston TX • 713/974-0183 www.abillc.com Itrankiem@gbillc.com

Greene Building Company Northport, AL • 205/391-4848 www.areenebuildina.com jgreene@greenebuilding.com Integrated Structural Concepts Chandler A7 • 480/857-6199 www.integratedstructural.com

bblissit@integratedstructural.com Jack Hager Hubert, NC • 910/326-6453

ihager1@ec.rr.com Miles Homes, Inc. Reno, NV • 800/799-3899x107 www.mileshomes.com artcline@mileshomes.com

BUILDING MATERIALS

Boise Cascade LLC White City, OR • 541/826-0200 www.bcewp.com iLevel by Weverhaeuser Federal Way, WA • 253/924-2700 www.weyerhaeuser.com info@weyerhaeuser.com

LP Building Products Nashville, TN • 615/986-5600 www.lpcorp.com ben.midgette@lpcorp.com

BUILDING OFFICIAL Code Officials Association of Alabama Coker, Al • 205/248-5110 www.coaa.com aboswell@ci.tuscaloosa.al.us Robert Emerv

Pflugerville, TX • 512/658-7991 **BUSINESS CONSULTANT** JR Herring Enterprises Inc

Wellington, FL • 561/784-7979 jherring@jenackIII.com COMPONENT SAW MFR

The Fitzgerald Group, LLC Colorado Springs, CO • 719/528-5445 www.maximizertechnologies.com answers@maximizertechnologies.com

 WTCA Insurance Broker Program Expert Partner
 WTCA Insurance Broker Program Partner Structural Building Components Magazine

Structural Building Components Magazine

www.sbcmag.info



HOLTEC (USA) Corporation Brandon, FL • 813/754-1665 www.holtecusa.com HOLTEC info@holtecusa.com See ad on page 4. Monet DeSauw Inc. Fulton, MO • 573/642-4900 MONET www.desauw.com DESAUW, desauw@socket.net INC. See ad on back cover COMPUTER CONSULTING SERVICES micea IIc Philadelphia, PA • 267/250-3336 **COMPUTER SOFTWARE** Aegis Metal Framing ◆ Chesterfield, MO • 314/851-2200 www.aegismetalframing.com info@aeqismetalframing.com Deacom, Inc Wayne, PA • 610/971-2278 www.deacom.net sales@deacom.net **Dietrich's North America** Aylmer, ON • 519/765-2468 www.dietrichs.com w.dancey@dietrichs.com Eleco PLC Ware, HS • +44 1920 443834 hsbCAD North America Montreal OC • 514/341-2028 www.hsbcad.com im@hsb-cad.com Infinity LLC Largo, FL • 727/403-1925 admin@contractorclasses.com Keymark Enterprises, LLC Boulder, CO • 303/443-8033 www.keymark.com sales@keymark.com Nascor International Ltd Calgary, AB • 403/243-8919 www.nascorinternational.com brad@nascor.com **OptiFrame Software, LLC** Greenwood Village, CO • 303/221-1200 www.optiframe.com **Progressive Solutions Inc.** Richmond, BC • 604/214-8750 www.progressive-solutions.com info@progressive-solutions.com Smart-Evolution Corp Saint-Jean-Sur-Richelieu, OC • 450/347-1121 www.smart-evolution.com sales@smart-evolution.com CONNECTOR/HANGER MFR Quick Tie Products Inc. Jacksonville, FL • 904/732-9377 www.guicktieproducts.com Simpson Strong-Tie Co. 🔶 SIMPSON Pleasanton, CA • 925/560-900 www.stronatie.com sales@strongtie.com See ad on page 81. USP Structural Connectors Burnsville MN • 952/898-8679 www.uspconnectors.com info@USPconnectors.com CRANE MANUFACTURER Elliott Equipment Company Omaha, NE • 402/592-4500 www.elliottequip.com info@elliottequip.com

National Crane Corporation

Shady Grove, PA • 717/597-8121 www.nationalcrane.com msvoboda@nationalcrane.com

Tadano America Corporation Houston, TX • 281/869-0030 www.tadanoamerica.com higa@tadano-cranes.com

ENGINEERED WOOD PRODUCTS DISTRIBUTOR

American Pole & Timber Co Houston TX • 866/397-3038 www.poleandtimber.com eric@poleandtimber.com

ENGINEERED WOOD PRODUCTS MANUFACTURER

Nordic Engineered Wood Montreal, QC • 866/817-3418 www.nordicewp.com info@nordicewp.com

Roseburg Forest Products Co. Roseburg, OR • 541/679-3311 www.rfpco.com bobb@rfpco.com

Trim Fit LLC Owensville, MO • 573/437-4848 www.trimfitllc.com trimfitllc@hotmail.com

ENGINEERING/TECHNICAL/ FORENSIC CONSULTANT

Apex Technology Jacksonville, FL • 904/821-5200 www.apextechnology.cc mike@apextechnology.cc

Merv Aranha Glenco, ON • 613/391-5104 m.aranha@sympatico.ca

Arce Engineering Company, Inc. Miami, FL • 305/553-3442 arceengineering@comcast.net

Aries Engineering, Inc. Royston, GA • 706/245-6696 www.arieseng.com ariestrz@bellsouth.net

Becklin & Whitney Consulting Engineers Cambridge, MN • 612/598-4993 www.becklinwhitney.com DWhit10351@aol.com

Call Engineering Boise, ID • 208/321-2656 bgarner@callengineering.com Callahan Associates Inc

Timonium, MD • 410/561-1980 www.callahaninc.com info@callahaninc.com

Christy & Cobb, Inc. Birmingham, AL • 205/933-1080 www.christycobb.com judy@christycobb.com

Construction Science and Engineering, Inc. Westminster, SC • 864/647-1065 www.conscieng.com seanabernathie@bellsouth.net

Daniel C Smith PE Consulting Engineers Raleigh, NC • 919/844-6050 www.dansmithpe.com dan@dansmithpe.com

Russel E. Daniels, P.E. West Chester, PA • 610/692-9836

Deadlines Engineering, Inc Kailua-Kona, HI • 808/326-7061 www.deadlinesengineering.com Trusses@DeadlinesEngineering.com Felten Group, Inc. Phoenix, AZ • 602/867-2500 www.feltengroup.com greg.felten@feltengroup.com

Florida Design Solutions Apopka, FL • 407/814-2125 www.flds.cc mdixon@flds.cc

Jorge Fonte Saint Petersburg, FL • 727/323-4025

Fuhrmann Engineering Services, LLC Denver, CO • 303/715-9885

tfengr@earthlink.net **GWZ Engineering** Wytheville, VA • 276/228-5338

gwzengrng@ntelos.net Harris & Sloan Consulting Group, Inc. Sacramento, CA • 916/921-2800

www.hscai.com restrella@hscqi.com Hudson International

Wavne, PA • 610/975-4600 www.hudsonies.com higrp@aol.com

J M Boyle & Associates LLC Bend OR • 541/771-7075 imb@imb-panelman.com

Jeffrey D. Block, P.E. & Associates, Inc. Coeur d'Alene, ID • 208/765-5592 jdblock@imbris.net

John Arthur Consulting, Inc Firestone, CO • 303/833-5659 www.iohnarthurconsulting.com engineering@johnarthurconsulting.com

Jordan Engineering Group, LLC Phoenix, AZ • 602/244-8400 www.jordaneng.net rjordan@jordaneng.net

KRW Consulting Group, LLC Elk Grove Village, IL • 847/734-0128 www.krwena.com djroig@krweng.com

KW Engineering Airville, PA • 717/862-3455 www.kwena.net

ken@kwena.net Koehlinger Engineering Bolivar, OH • 330/874-1163 koehlena@wilkshire net

LBYD, Inc. 🔶 Birmingham, Al • 205/251-4500 www.lbyd.com

Larsen & Landis 🔶 Wilmington, DE • 302/475-3175 www.larsenlandis.com elarsen@larsenlandis.com Lindemann Bentzon & Bojack Engineering Inc

Clermont, FL • 352/242-0100 www.lbbe.com hansb@lbbe.com

Lukoff Engineering Associates Cherry Hill, NJ • 856/424-5206 www.lukoffengineering.com rich@leambc.com

McClancy Engineers Cary, NC • 919/387-7776 www.mcclancveng.com

Monta Consulting & Design 🔶 Altamonte Springs, FL • 407/681-1917 bill@montaconsulting.com

Mulhern & Kulp Structural Engineering, Inc. Ambler, PA • 215/646-8001 www.mulhernkulp.com mmulhern@mulhernkulp.com

Nederveld 🔶

70

Hudsonville, MI • 616/669-5190 www.nederveld.com jleaym@nederveld.com Neshit Enternrises Indiana, PA • 724/357-9891

renezv41@comcast.net Phillips Wood Truss Engineering Taneytown, MD • 410/984-9184

April 2008

www.pmcse.com Prugar Consulting, Inc Middleburg Heights, OH • 440/891-1414 www.prugarinc.com jf.prugar@prugarinc.com

Robbins Design Service Victoria, IL • 309/879-3258 www.robbinsdesignservices.com edrobbins@winco.net SEA Limited Worthington, OH • 614/888-4160 **SK&A Engineers** Washington, DC • 202/659-2520 www.skaengineers.com skadc@skaengineers.com Norman Scheel, S.E. Fair Oaks, CA • 916/536-9585

www.nsse.com Schoor DePalma Engineers 🔶 Manalapan, NJ • 732/577-9000

www.schoordepalma.com smcconne@schoordepalma.com Sheppard Engineering, P.C. 🖌

Trov, MI • 248/585-4240 www.sheppardengineering.com generaldelivery@sheppardengineering.com Barry Stoll, PF Barberton, OH • 330/745-5635

bstoll@neo rr.com Structural Support Avon By The Sea, NJ • 609/324-7402 structure2007@optonline net

Structural Design Group 🔶 Birmingham, AL • 205/824-5200 slee@sdq-us.com Suddarth Engineering Consultant Sherwood, OR • 503/625-2200 Sullivan & Associates Engineering, Inc. Coral Springs, FL • 954/755-2648

www.sullivanengineeringinc.com jerrys@myacc.net Sweatt Engineering

Fort Worth, TX • 817/676-1300 gary.sweatt@gmail.com Szewczak Associates Consulting Engineers Avon CT • 860/677-4570

www.szewczakassociates.com richard@szewczakassociates.com **TECO**

Sun Prairie, WI • 608/837-2790 www.tecotested.com steve winistorfer@tecotested.com TEC Engineering LLC

Hartford, CT • 860/522-3970 www.tecengineering.net info@tecengineering.net Tru-Truss Engineering El Dorado Hills, CA • 916/933-4148

wtca@builderspost.com Tyrrell Engineering Edgewood, WA • 253/568-7991

dantyrrell@worldnet.att.net Vetter Engineering Inc Clinton, OH • 330/882-6119

hype@neo_rr.com Wade-Trim, Inc. Gaylord, MI • 989/732-3584 www.wadetrim.com

West Point Engineering Phoenix, AZ • 602/943-1477 Wilbur T. Yaxley, P.E. Forensic Engineer

Seffner, FL • 813/657-1840 wtvaxlev1@verizon.net

EQUIPMENT DEALER/BROKER Eide Machinery Sales, Inc.

Minneapolis, MN • 612/521-9193 www.eideintegratedsystems.com info@eidemachinery.com

EQUIPMENT FINANCING

Acceptance Leasing & Financing Service, Inc. Moon Township, PA • 412/262-3225 www.onyxcapital.com occ@sai.net Alpine Equipment Finance

Orange City, FL • 800/662-5955 cwlaw@comcast.net Vision Financial Group

Pittsburgh, PA • 412/539-1500 www.vfgusa.com info@vfgusa.com

EQUIPMENT LEASING SERVICES

OFC Capital Corporation Roswell, GA • 800/336-4949 www.ofccap.com Popular Equipment Finance Ballwin, MO • 800/829-9411

www.popularleasingusa.com jvoegtli@poplease.com EQUIPMENT MANUFACTURER

Biomass Combustion Systems, Inc

Worcester, MA • 508/798-5970 www.biomasscombustion.com info@biomasscombustion.com Builders Automation Machinery Co., LLC Largo, FL • 727/538-2180

www.buildersautomation.com rmitvalsky@buildersautomation.com Clark Industries Inc.

Monett, MO • 417/235-7182 www.clark-ind.com general@clark-ind.com See ads on pages 49 & 75. **Commercial Machinery Fabricators, Inc.** Lansing, MI • 517/323-1996 www.cmfstealth.com info@cmfstealth.com C.M.F. Inc. See ad on page 47. The Hain Company Diamond Springs, CA • 530/295-8068 www.haincompany.com sales@haincompany.com Hundegger USA LC

Heber City, UT • 435/654-3028 www.hundeggerusa.com Hundegger info@hundeggerusa.com See ad on page 31. Klaisler Manufacturing Corp.

Franklin, IN • 877/357-3898 www.klaisler.com info@klaisler.com

See ad on page 23. Koorsen Manufacturing, Inc. Marshalltown, IA • 641/752-1316 www.koorsenmfg.com koorsenmfg@msn.com

The Koskovich Co. Inc. Rochester, MN • 507/286-9209 www.KoskovichCompany.com frans@omnisaw.com See ad on page 41.

L-M Equipment Co. Ltd.

Burnaby, BC • 604/431-8800 www.LMSaws.com sales@Imsaws.com Mango Tech Ptv Ltd San Jacinto, CA • 951/654-3525 www.mangotech.com

PFP Technologies Malaga, WA • +61/8 9 249 4542 www.razerusa.com joetuson@pfptech.com.au

Pacific Automation Ltd - MiTel Calgary, AB • 403/279-2128

www.pacificautomation.ca aahmadi@pacificautomation.ca

Panels Plus Albert Lea, MN • 507/369-0507 www.panplus.com

sales@panplus.com See ad on page 50. Randek BauTech AB

Falkenberg, • 46/380-566500 lea@randek-bautech.se S. Huot Inc.

Québec City, QC • 418/681-0291 www.shuot.com

info@shuot.com Safety Speed Cut Manufacturing Ham Lake, MN • 763/755-1600 www.panelsaw.com

sales@safetyspeedcut.com SPIDA Machinery 2000 Ltd. Rotorua, • 011/64-7-350-1590 www.spida.co.nz

inquirv@spida.co.nz TCT Manufacturing Inc. Sorrento, FL • 352/735-5070 www.tctautomation.com info@tctautomation.com

WTCA Insurance Broker Program Expert Partner
 WTCA Insurance Broker Program Partner

Structural Building Components Magazine

Triad/Merrick Machine Company Alda, NE • 800/568-7423 www.triadruvo.com

lowellt@merrickmachine.com Truss Industry Production Systems Britton SD • 605/448-5959

tips@brittonsd.com EQUIPMENT WHOLESALER/ BROKER/RESELLER

Machinery Boutique

San Jose, CA • 800/883-4192 www.machineryboutique.com machineryboutique@sbcglobal.net Macoser, Inc.

Charlotte, NC • 704/392-0110 www.macoser.com macoser@macoser.com

Salter Associates, Inc. Smyrna, GA • 770/434-1006 www.salter.com



See ad on page 79. Wasserman & Associates, Inc. Lincoln, NE • 402/438-2161 www.wasserman-associates.com rodwass@aol.com

Wood Truss Systems, Inc Muncie, IN • 765/751-9990 Wood Truss www.woodtrusssystems.com Systems sales@woodtrusssystems.com See ad on page 33.

FASTENER SUPPLIER

ITW Panel Fastening Systems Arlington Heights, IL • 888/726-3577 pat.ryan@itwpanelfasteningsystems.com **OMG/FastenMaster** Agawam, MA • 413/537-4219 www.fastenmaster.com info@olvfast.com SFS intec, Inc. Wyomissing, PA • 610/790-2660 www.sfsintecusa.com Senco Products, Inc. Cincinnati, OH • 513/388-2088 www.senco.com jbrowning@senco.com Stanley Bostitch, Inc. East Greenwich, RI • 401/884-2500 www.bostitch.com toconnor@stanleybostich.com FIRE RETARDANT WOOD TREATMENT Arch Chemicals, Inc. Smyrna, GA • 770/801-6600 www.frameguardwood.com info@dricon.com Flame Stop Inc. Fort Worth, TX • 877/397-7867 www.flamestop.com info@flamestop.com No-Burn, Inc. Wadsworth, OH • 800/989-8577 www.noburn.com

info@noburn.com FORKLIFT MANUFACTURER

Combilift Ltd. Greensboro, NC • 877/COMBI 56 www.combilift.com info@combilift.com

Princeton Delivery Systems Inc. Canal Winchester, OH • 614/834-5000 www.piggy-back.com sales@piggy-back.com

Sellick Equipment Limited Harrow, ON • 519/738-2255 www.sellickequipment.com

sellick@mnsi net FRAMING CONTRACTOR

Ashburn Framing Contractors Coraopolis, PA • 724/457-9947 wcashburn@vahoo.com

www.sbcmag.info

GLULAM BEAM MANUFACTURER Do it Best Corp.

LUMBER COOPERATIVE

Fort Wayne, IN • 260/748-5300

New Windsor, NY • 845/564-4900

Wayne, PA • 610/293-7000

jkeeley@lumbermens.com

Curtis Lumber Company Inc.

hallgren@curtislumber.com

Laval, QC • 450/663-8185

Jordan Forest Products, LLC

Mount Gilead, NC • 910/439-6121

LUMBER DISTRIBUTOR

LUMBER MILL

martin@bglumber.com

www.jordanlumber.com

www.lianumfp.com

info@lignumfp.com

sales@iordanlumber.com

Lignum Forest Products LLP

Vancouver, BC • 604/484-5000

Robbins Manufacturing Company

Tampa, FL • 813/264-3060

ahellman@robbinslumber.com

Anthony Forest Products Company

El Dorado, AR • 870/862-3414

Moultrie, GA • 229/985-6996

www.robbinslumber.com

www.anthonyforest.com

info@anthonyforest.com

www.beadleslumber.com

Buchanan Lumber Sales Inc.

Canadian Forest Products Ltd.

Tim.Mosley@canfor.com

Georgia-Pacific Corporation

Atlanta, GA • 404/652-4000

Gilman Building Products, LLC

philipskoropat@gilmanbp.com

Hattiesburg, MS • 601/264-2559

Yulee, FL • 904/548-1000

www.hoodindustries.com

coker@hoodindustries.com

Portland, OR • 503/220-2750

lumber.sales@portal.com

Baxley, GA • 912/367-1571

judy.ogden@rayonier.com

Swanson Group Sales Co.

www.swansongroupinc.com

Diboll, TX • 936/829-5511

Tolleson Lumber Co., Inc.

Perry, GA • 478/987-2105

sales@tollesonlumber.com

lumber@westfraseinc.com

wscrunner@aol.com

BC Lumber & Manufac Co Inc.

Greensboro, NC • 336/574-0110

Germantown, TN • 800/841-2507

LUMBER WHOLESALER/BROKER

www.tollesonlumber.com

Graceville, FL • 850/263-2056

Glendale, OR • 541/832-1121

Temple-Inland Forest Products

Ravonier Wood Products

Vancouver, BC • 604/261-5111

Thunder Bay, ON • 807/343-6385

Beadles Lumber Co.

www.bls-tb.com

bls@bls-tb.com

www.canfor.com

www.ap.com/build

Hood Industries

Pope & Talbot, Inc.

www.portal.com

www.rayonier.com

Rex Lumber LLC

www.temple.com

West Fraser, Inc.

www.curtislumber.com

Custom Lumber

Ballston Spa, NY • 518/885-5311

LMC - Lumbermens Merchandising Corp.

LUMBER DEALER

www.doitbestcorp.com

ENAP Inc

www.enap.com

www.lmc.net

info@enap.com

OB Corporation Salmon, ID • 208/756-4248 www.qbcorp.com dennisl@qbcorp.com

I-JOIST MANUFACTURER Jager Engineered Wood Products Bolton, ON • 905/951-5600 www.jagerewp.com

INSURANCE

AIC Insurance Services Ada, MI • 616/676-4000 www.theaicgroup.com mark@theaicgroup.com Area Appraisal Associates Oviedo, FL • 407/365-9921

www.area-appraisal.com frank@area-appraisal.com Bowermaster & Associates Cypress, CA • 714/733-6200 www.bowermaster.com

rlangton@bowermaster.com Cincinnati Insurance Companies 🔺 Norcross, GA • 770/446-5422 www.cinfin.com

ed smith@cinfin.com Diversified Insurance Industries, Inc. Baltimore, MD • 410/433-3000 www.dii-insurance.com bbrun@dii-insurance.com

Harden & Associates Jacksonville, FL • 904/421-5363 www.hardenassociates.com dpierpont@hardenassociates.com

Holmes Murphy & Associates 🔺 🕨 Cedar Rapids, IA • 319/364-0648 www.holmesmurphy.com jkapsch@holmesmurphy.com MJ Insurance, Inc. Scottsdale, AZ • 602/346-9100

www.mjinsurance.com Pennsylvania Lumbermens Mutual Insurance Co Philadelphia, PA • 800/752-1895 www.plmins.com info@plmins.com Shaw Sabey & Associates, LTD

Vancouver, BC • 604/685-9878

Sirak-Moore Insurance Agency, Inc.

LASER EQUIPMENT

LEGAL SERVICES

www.shawsabey.com

www.sirakmoore.com

www.tthins.com

smolina@tthins.com

Lacey-Harmer Company

www.lacevharmer.com

info@lacevharmer.com

SL-Laser Systems LP

www.sl-laser.com

www.virtek.ca

www.cgspllc.com

ahgwyn@cgspllc.com

www.immigration.net

www.pdhlaw.com

kjp@pdhlaw.com

April 2008

ckuck@immigration.net

Pagel, Davis & Hill, P.C. 🔶

Houston, TX • 713/951-0160

mail@sl-laser.com

dparry@shawsabey.com

Canton, OH • 330/493-3211

dougd@sirakfinancial.com

Taylor, Turner & Hartsfield

Insurance Services, Inc.

Cumming, GA • 770/889-8600

Portland, OR • 800/367-9992

Charlotte NC • 704/561-9990

Virtek Vision International, Inc.

Waterloo, ON • 519/746-7190

Conner Gwyn Schenck PLLC

Greensboro, NC • 336/691-9222

Kuck Casablanca & Odom LLC

Atlanta, GA • 404/816-8611

Cox Lumber Company Hot Springs, AR • 501/624-5666 coxlumber@sbcglobal.net

East Coast Lumber Company, Inc. Climax, NC • 336/685-5812 www.eastcoastonline.com

Empire Wholesale Lumber Company Bath, OH • 330/665-7800 www.empirewholesale.com info@empirewholesale.com

Lumber Technology Corp. Millburn, NJ • 973/467-1766 www.lumbertechnology.com info@lumbertechnology.com

Metropolitan Lumber Company Oak Brook, II • 630/990-2400 www.metrolumberco.com jbrown@metrolumberco.com

North Star Forest Materials Saint Paul, MN • 651/644-9807 www.weekesforest.com northstar@weekesforest.com

Pelican Bay Forest Products Bend, OR • 541/312-9522 ronpelican@bendbroadband.com Seaboard International Forest Products, LLC

Nashua NH • 603/881-3700 www.sifp.com sifpmail@fctg.com

Silvaris Denver, CO • 800/718-0814 www.silvaris.com bsnyder@silvaris.com

Viking Forest Products Minneapolis, MN • 952/941-6512 www.vikingforest.com matt.brekke@fctg.com

LVL MANUFACTURER Finnforest USA

Roseville, MI • 586/296-8770 www.finnforestus.com lbouford@finnforestus.com

MARKETING/MANAGEMENT CONSULTANT

Haverford Capital Advisors Inc Paoli, PA • 610/407-4020 www.haverfordcapital.com krebane@haverfordcapital.com

Qualtim, Inc. 🔶 Madison, WI • 608/271-1176 www.qualtim.com QUALTIM info@qualtim.com

See ad on page 40. Todd Drummond Consulting, LLC. Sunapee, NH • 603/763-8857

www.todd-drummond.com todd@todd-drummond.com

MARKETPLACE SERVICE PROVIDER

A-Plus Construction School, Inc Palm Coast, FL • 888/482-7277 www.aplusconstructionschool.com alan@aplusconstructionschool.com

Custom Building Solutions NW Port Townsend WA • 360/385-3427 www.cbs-nw.com

cbs-nw@cablespeed.com MJB - Eagle Feather Homes, Inc ◆ Corvallis, OR • 877/652-3245

www.eaglefeatherhomes-floorplans.com eagle@eaglefeatherhomes.cor

MATERIAL HANDLING EQUIPMENT MANUFACTURER Hiab. Inc.

Perrysburg, OH • 419/482-6000 www.hiabus.com us.sales@hiab.com

Palfinger North America

Niagara Falls, ON • 905/374-3363 www.palfinger-northamerica.com info@palfingerna.com

OTHER SERVICES

J William Haley Charlotte, NC • 336/214-3954 Neufab Specialty Fabricators Red Wing, MN • 651/388-4347 www.gripperhook.com gripper@neufeldtis.com Specialty Timbers, Inc. Plymouth, FL • 407/410-0069

Timberview Vacaville, CA • 707/448-8068

The Truss Office 🔶 Boynton Beach, FL • 561/734-5208 lawsonjoe@bellsouth.net Williams Robotics, LLC

Hillsborough, NC • 919/620-5744 PAST PRESIDENT (RETIRED)

Don Hershey Peoria, AZ • 623/572-4900 donhershey1@cox.net **Rip Rogers**

Spring, TX • 713/691-6900 Leonard Svlk

Merion Station, PA • 609/261-4300 lsylk@comcast.net Lee Vulgaris

Marion, MA • 508/748-2260 PRE-ENGINEERED

BUILDING PACKAGES

Green-R-Panel Home Building Systems Concord, ON • 514/898-3199 www.greenrpanel.com Id@greenrpanel.com

PROFESSIONAL SERVICES Douthit Consulting Services Van, TX • 903/963-7975

Loeffler Marketing Services

Winston Salem, NC • 336/785-8745 hangerman1@bellsouth.net Paul J. Ford and Company

Orlando, FL • 407/898-9039 www.pjfweb.com

PUBLICATION

The Pine Page Burlington, NC • 800/256-7952 www.laymansquide.net matt@laymansquide.net

R. E. Taylor & Associates Vancouver BC • 604/801-5996 www.woodmarkets.com retaylor@woodmrkts.com

The Softwood Forest Products Buyer Memphis, TN • 901/372-8280 www.softwoodbuver.com editor@millerpublishing.com

Widman Associates, Inc. Vancouver, BC • 604/675-6923 www.widman.com iroth@widman.com

RECRUITING/PLACEMENT SPECIALIST

GR Morris & Associates, Inc. Fort Worth, TX • 817/457-9995 www.ar-morris.com gary@gr-morris.com

HRIC Pueblo, CO • 719/485-4900 www.hric.com hric@fone.net

PrincetonOne Indianapolis, IN • 317/257-5411 www.PrincetonOne.com iack.ritter@princetonone.com

RLS & Associates Tyler, TX • 866/322-9700 www.rlsandassociates.com randy@rlsandassociates.com

RECYCLING PRODUCTS/ CONSULTANT

Vecoplan, LLC High Point, NC • 336/861-6070 www.vecoplanllc.com info@vecoplanllc.com

RECYCLING/WASTE REDUCTION EQUIPMENT

WEIMA America, Inc. Fort Mill, SC • 803/802-7170 www.weimaamerica.com info@weimaamerica.com

 WTCA Insurance Broker Program Expert Partner
 WTCA Insurance Broker Program Partner Structural Building Components Magazine

71

ROUND-END WEB SUPPLIER

Turb-O-Web USA, Inc. Daytona Beach, FL • 888/887-2693 www.turb-o-web.com john@turb-o-web.com

SAW MANUFACTURER McGinnis Saw Service, Inc. Dewey A7 • 928/632-9405

www.mcginnissawservice.com blades3@mindspring.com Vista Machines Inc.

Littlestown, PA • 717/359-9212 www.angleboss.com sales@vistamachines.com

Weinig Group Mooresville, NC • 704/799-0100

www.weinigusa.com sales@weinigusa.com

SHEAR WALL PANEL MANUFACTURER

Hardy Frames Ventura, CA • 805/477-0793 www.hardyframe.com meg.belmontes@mii.com

STEEL SUPPLIER

Dynatruss 🔶 Phoenix, AZ • 602/352-7641 www.dynatruss.com hray@alliedtube.com

MarinoWare Industries Amitwille, NY • 631/691-2200

www.marinoware.com njcamizzi@marinoware.com STRUCTURAL STEEL FRAMING

Nuconsteel Corporation Denton TX • 940/383-0593

www.nuconsteel.com chanson@nuconsteel.com STUDENT

Dike Okpokiri

Pullman, WA • 509/332-3618

AGENCY **Chesapeake Region Safety Council** Keymar, MD • 410/775-0365 Continental Inspection Agency, LLC Lodi, CA • 916/718-5217 drdodgerman@sbcglobal.net James Knight & Associates 🖌 St. George, ON • 519/448-3548 jkwoodeng@sympatico.ca NANA Training Systems Anchorage, AK • 907/565-3300

THIRD PARTY INSPECTION

www.nana-nts.com training@nana.com National Inspection Association, Inc. 🖌

Gillette, WY • 307/685-6331 NIAgillette@vcn.com OSHA Health Consultation

Green Bay, WI • 920/448-5235 iohnsld@mail slh wisc edu

PFS Corporation Cottage Grove, WI • 608/839-1013 www.pfscorporation.com Risk Services -Nevada, Inc. 🔺

Las Vegas, NV • 702/678-6868 www.riskservices.com

Safety Technology Services, Inc Saint Cloud, FL • 407/891-9891 www.sts-fla.com cblack@sts-fla.com Stafford Inspection & Consulting

Services, LLC 🖌 Orlando, FL • 407/380-7914 www.staffordinspection.com

tandt919@bellsouth.net Timber Products Inspection, Inc. 🖌 Convers. GA • 770/922-8000

www.tpinspection.com pedwards@tpinspection.com TRAILER MANUFACTURER

A-NU-PROSPECT St. Marvs. ON • 519/349-2202 www.trusstrailer.com See ad on page 55. Lakeside Trailer Manufacturing, Inc. Crocker, MO • 573/736-2966 www.rollerbed.com ee@rollerbed.com See ad on page 28. TRAILER MANLEACTURING INC Pratt Industries Belleair Bluffs, FL • 727/584-1414 www.prattinc.com PRATT sales@prattinc.com See ad on page 33. Precision Equipment Manufacturing Fargo, ND • 701/237-5161 www.precisionequipmfq.com michael@precisionequipmfg.com Stoll Trailers, Inc. Abbeville, SC • 864/446-2121 www.stolltrailers.com stolltrailer@wctel.net TREATER (WOOD) Viance Charlotte, NC • 704/522-0825 www.treatedwood.com WoodSmart Solutions, Inc Boca Raton, FL • 561/416-1972 www.bluwood.com info@bluwood.com **TRUSS BRACING**

MANUFACTURER

Gerryrigs LLC 🔶 Charlottesville, VA • 434/295-7062 gerryrigs@gmail.com Long View Enterprises Brandon, WI • 920/324-8651

TRUSS EQUIPMENT MANUFACTURER Rand Manufacturing Inc. Raleigh, NC • 757/240-1975

www.randmanufacturing.com awatts@randmanufacturing.com TRUSS PLATE MANUFACTURER

Cherokee Metal Products, Inc. Morristown, TN • 423/581-3446 www.masengills.com waynem@masengills.com





for the most current calendar information.

April

- 16: WTCA-Arizona Chapter Meeting. For more information, contact Chapter President Keith Azlin at 520/882-3709 or keith.azlin@ us-components.com
- 16: WTCA-Northeast Chapter Meeting. For more information, contact Anna at WTCA, 608/310-6719 or astamm@gualtim.com.
- 17: Georgia Component Manufacturers Association (GCMA) Chapter Meeting. Date changed from April 16. For more information, contact Mike Fowler at 770/787-8715 or fowler@trysssystemsinc.com.
- 17: North Florida Component Manufacturers Association (NFCMA) Chapter Meeting. For more information, contact Anna at WTCA, 608/310-6719 or astamm@qualtim.com
- 17: Southern Nevada Component Manufacturers Association (SNCMA) Chapter Meeting. For more information, contact Anna at WTCA, 608/310-6719 or astamm@qualtim.com
- 17: WTCA-Indiana Chapter Meeting. For more information, contact Anna at WTCA, 608/310-6719 or astamm@qualtim.com.
- 17: WTCA-New York Chapter Meeting. For more information, contact

Anna at WTCA, 608/310-6719 or astamm@gualtim.com.

- 17: Truss Manufacturers Association of Texas (TMAT) Chapter Meeting For more information, contact Anna at WTCA, 608/310-6719 or astamm@gualtim.com
- 18: WTCA-New York TTW. Educational presentation for Westchester Fire Marshalls & Inspections Association. For more information contact Melanie at 608/274-4849 or mbirkeland@gualtim.com
- <u>23-24</u>: Wood Research Workshop. ASCE's Committee on Wood Research is holding a 1-1/2 day workshop titled "Wood Engineering Challenges in the New Millennium-Critical Research Needs" in cooperation with USDA Forest Service in Vancouver, Canada. For more information, visit http://content.asce.org/conferences/structures2008/PreCongress.html.
- 29: Mid South Component Manufacturers Association (MSCMA) Chapter Meeting. For more information, contact Dani at WTCA, 608/310-6735 or dbothun@qualtim.com.
- 30: WTCA's Wisconsin Chapter TTW. Educational presentation for the Madison Area Home Builders Association. For more information contact Melanie at 608/274-4849 or mbirkeland@gualtim.com. SBC

CompuTrus, Inc. Lake Elsinore, CA • 951/245-9525 www.computrusinc.com support@computrusinc.com **Eagle Metal Products** Mahank TX • 800/521-3245 eagli www.eaglemetal.com info@eaglemetal.com See ad on page 39. ITW Building Components Group Inc.

Pompano Beach, FL • 954/781-3333 ITW www.alpeng.com info@www2.alpeng.con See ads on pages 42, 43 & 83.

MiTek Industries, Inc. Chesterfield, MO • 314/434-1200 www.mii.com MiTek grenner@mii.com See ads on pages 2-3 & 15. Robbins Engineering, Inc. Tampa, FL • 813/972-1135 www.robbinseng.com info@robbinseng.com

UNIVERSITY University of Wisconsin - Madison Madison, WI • 608/262-3484 www.engr.wisc.edu cramer@engr.wisc.edu

WALL PANEL EQUIPMENT MANUFACTURER/SOFTWARE Viking WPS

Minneapolis, MN • 800/328-2403 www.vikingeng.com VIKING sales@vikingeng.com See ad on page 9.

WALL SUBCOMPONENT MANUFACTURER Easy-Arch

Murrieta, CA • 951/677-2000 www.easy-arch.com info@easy-arch.com

SAVE VOELPS SAVE IT HELPS HILE IT HEUSINESS! YOUR BUSINESS!

On the Fence...

about Participating?

Here's some new information: SCORE certification can reduce your WTCA membership dues to



Learn more at www.sbcindustry.com/score.php

SCORE Achievers

Dakota Craft Truss www.dakotacraft.com Rapid City, SD

Tri-County Truss, Inc. www.tricountytruss.com Burlington, WA

> True House, Inc. www.truehouse.com Jacksonville, FL

Builders FirstSource/ Bama Truss & Components www.bamatruss.com

Shelby, AL Sun State Components of Nevada, Inc.



SCORE Leaders

www.sunstatenv.com North Las Vegas, NV

SCORE Elite

Carter-Lee Building Components (A Pro-Build Company) www.carterlee.com Mooresville, IN

> Shelter Systems Limited www.sheltersystems.com Westminster, MD



For more information about WTCA Chapters and how to become more involved, contact Anna L. Stamm (608/310-6719 or astamm@qualtim.com) or Danielle Bothun (608/310-6735 or dbothun@qualtim.com). Contributions to Chapter Corner, including pictures, are encouraged. Submissions may be edited for grammar, length and clarity.



Chapter Spotlight

The Iowa Chapter's **Carbeck Challenge**

by Anna L. Stamm

Since 2002, the Iowa Chapter has challenged all WTCA Chapters to match its annual contribution to the Carbeck Structural Components Institute and many chapters have done just that, including Arizona, Illinois, Missouri, New York, North Carolina, Northwest, Southern Nevada, South Florida and Texas. The initial contributions started at \$1,000, but in 2006, lowa upped the ante to \$1,500, Northwest countered with \$2,000, and Southern Nevada raised the bar with a \$5,000 contribution.

Even with the downturn this year, lowa is committed to continuing its annual Carbeck contribution and urges all chapters to do the same. For 2008, Iowa has pledged \$2,000.

Now more than ever, Carbeck is gaining recognition in the fire service community for its exceptional educational material. Several requests come in each month via the Carbeck website (www.carbeck.org) for copies of the "The Fire Performance of Wood Trusses" CD. Interest in truss plant tours is gaining momentum too, with several scheduled each month. Some of these tours are combined with actual fire demonstrations, too.

Furthermore, Carbeck's educational material continues to expand. Soon there will be another educational presentation which you may review and forward, based on (and made possible by) the Iowa Chapter's Live Fire Demonstration – Test Burn and Truss Plant Tour, held in conjunction with WTCA and the Fire Service Training Bureau in Ames and Story City, IA last August. There were over 100 attendees including the engineering research group at Harvey Mudd College (in Claremont, CA). The data it obtained from instrumenting the floor assembly demonstrations will used in a new Truss Technology Workshop (TTW) presentation as well as several technical articles. The Iowa Chapter generously sponsored this event, too!

For chapters that have contributed in the past, we don't need to tell you about the value of Carbeck. To chapters that have not yet invested in Carbeck, please discuss an annual contribution at your next chapter meeting. The value of providing accurate information on the performance of our products to fire professionals across the country cannot be overstated. More information leads to better understanding, and it can only help protect and grow the market for structural building components. SBC

Chapter Highlights Colorado Truss Manufacturers Association

The new Colorado Chapter website, www.ctmachapter.com, is live. A standing invitation to join the chapter for a meeting is posted: CTMA meets quarterly on the 2nd Tuesday of March, June, September and December at the Four Points Sheraton in Denver unless otherwise noted Join the chapter and your first dinner is free! A copy of the chapter's membership recruitment brochure is posted on the homepage, too. The industry news ticker from SBC was included also to give visitors a taste of current headlines. Chapter members have been encouraged to review the site and pass along any additional requests.

The Colorado Chapter is pleased to announce that 2008 marks its 10th anniversary! A special logo was designed for review by the members at the chapter's March meeting: CTMA (1998-2008) Ten Years and Growing Strong. This will also be posted on the chapter's website once it is approved.

In 2008, CTMA is looking forward to being the host chapter for BCMC on October 1-3 in Denver. While you're checking out the Mile High Performance of exhibitors, be sure to stop by the WTCA booth to chat with CTMA members. The chapter is looking into sponsoring a coffee break during the show's educational sessions, too. You're also welcome to attend one of this year's guarterly chapter meetings on June 10, September 9 and December 9.

Southern Nevada Component **Manufacturers Association**

The Southern Nevada Chapter's January meeting featured several updates from the chapter's Code Committee. Committee Co-Chair Rich Menge, P.E. reported that there are no new changes to the IBC/IRC 2006 code, and that the Clark County TG12-06 issue remains unresolved as to two wet seals being required for revisions whereas only one wet seal is required on the original submittal. The chapter will continue to seek clarification on TG-12. Committee Co-Chair Bill Bolduc, P.E. informed the group that Clark County's old ICC Evaluation Services reports, Legacy 1994, are outdated but remain on file and are at the discretion of the building official when applicable. Also among the updates: the Structural Engineers Association of Southern Nevada (SEASoN) has been inactive for about a year so it may be disbanded. An update was provided regarding ANSI/TPI 1 consensus development work on Chapter 2, which is being rewritten to clarify design responsibilities of permanent bracing among other key responsibility items; changes in the draft document may be viewed online. The new California building code is basically the same as IBC 2006, but some additional documentation may be required when shipping product into that state. The Nevada Engineering Board remains opposed to electronic seals.

The chapter was also looking forward to its participation in EduCode, a conference held by the Southern Nevada Chapter of the International Code Committee (SNCICC). The event was directed toward building officials in Clark County but permission for Nve County officials to attend was being sought. The chapter was allotted an all-day session on understanding trusses from the ground up and arranged for Jim Vogt, P.E. of WTCA staff to teach the seminar. Members expected that it would help building officials determine what merits their attention on an inspection and what does not.

Truss Manufacturers Association of Texas

The Texas Chapter welcomed international author and educational speaker Brvan Dodge to its winter membership meeting. Recognizing that the most valuable assets a company has are its employees, Bryan delivered a presentation designed to help members enhance their productivity and well-being. The chapter thanked him for an excellent evening.

At the meeting, the 2008 chapter officers were introduced to the membership. Paul Johnson moved to the role of Past President and Gary

 Reduces handling labor & liabilities Design minimizes wear & maintenance Stacks to both sides of conveyor (2, 3, 4, or more stacks) No hydraulics - fully electric Lower operation costs vs. hydraulic Remote control & electronic truss sensing system

Walls took on the job of President. Garry Tebbens moved up to Vice President, Donald McDavid took the Treasurer's position and David Marguez became Secretary. The complete list of Board members is posted on the chapter's website at www.tmatchapter.com.

For the fourth year in a row, TMAT won the #1 Recruiting Chapter category in the WTCA Annual Membership Drive and kept the traveling trophy. Having also won the title in 2002, the chapter's name is engraved five times on the marble monolith. Members have until August 31 to meet their recruitment goals so that TMAT can capture the title for another year and not have to surrender the trophy to another chapter.

The 2008 TMAT meeting dates have been set. The next meeting will be held in conjunction with a golf tournament at River Crossing Golf Club in Spring Branch on April 17. The summer membership meeting will be held on June 19 and the fall golf tournament will be held on September 18.

Wisconsin Truss Manufacturers Association

The Wisconsin Chapter held its first guarterly meeting of 2008 on February 13, with a nice turnout. Chapter President Steve Johnson opened the meeting and welcomed new and existing members. The treasurer's report and the past meeting minutes were approved. Next, the chapter discussed old business items such as a couple of outstanding letters with the State of Wisconsin code council, new code updates, membership list cleanup and the Green Bay fire fighter death and corresponding meetings and training from that incident. New business included upcoming WTMA-sponsored training programs. This is an exciting time for our membership to be involved in the organization promoting our industry as a unified group with great exposure for our members. WTMA will be presenting training in Baraboo for the Wisconsin Association of Home Inspectors on March 13, in Madison for the Madison Area Builders Association on April 30, and for the Arnold & O'Sheridan Consulting Engineers on July 9. WTMA welcomed potential new members Steve Szymanski of Truss Systems and Dennis McCarthy of Best Built Construction Components. The next meeting will be held in Madison on May 8 at WTCA with the goal of having a speaker from the WI Code Council update members on the latest code changes and then tour the new SBC Research Institute testing facility.

April 2008



For reader service, go to www.sbcmag.info/clark.htm. See additional ad on page 49.

Please see our website for further details and past meeting notes at www.wiwtca.com

Wood Truss Council of Michigan

At their January meeting, Michigan Chapter members agreed upon a comprehensive plan for educating the marketplace. WTCM will prepare binders of WTCA publications for building designers. Members will be able to hand-deliver or ship the customized binders to the architects, structural engineers and designers that they contact. The customized binders will contain copies of the JOBSITE PACKAGE, Metal Plate Connected Wood Truss Handbook, the design responsibilities document, and of course a list of WTCM members. A cover letter will explain that assistance is only a phone call away, so building designers will be encouraged to contact chapter members for more information. The chapter agreed to cover the cost of 325 binders; if requests significantly exceed that amount, members may be asked to help subsidize the cost. A survey was distributed to collect member input on contact lists and quantities, so the results will be discussed at the chapter's next meeting on April 10.

The members in attendance also agreed upon a memorial for long-time Chapter President Phil Luneack. A scholarship fund will be established at Alma College in his name and the chapter will contribute to funding it. If you would like more information on the scholarship fund, please contact Anna at WTCA.

Finally, the chapter changed its regular meeting schedule. Moving the dates ahead by one month, chapter meetings will now be held on the second Thursday of January, April, July and October.

Wood Truss Council of the Capital Area

The Capital Area Chapter's February meeting promised an economic outlook for our industry and the guest speaker was Stephen Fuller, Dwight Schar Faculty Chair and University Professor, George Mason University. Dr. Fuller is Director of the Center for Regional Analysis at the George Mason School of Public Policy and his areas of expertise include economic forecasting, regional economies, urban planning and public management. Chapter members were encouraged to bring additional members of their sales and management teams so that they Continued on page 78



Industry News & Data

Visit www.sbcmag.info for additional industry news & announcements!

Consumer Price Index [an index measuring the change in the cost of typical wage-earner purchases of goods and services					Unemple	oyment Rate
	rcentage of the cost o base period - called a				Nov	4.7%
Expenditure Category	Changes fr Dec	om Preceo Jan08	ling Mo. Feb	Compound annual rate 3-mo. ended Feb 08	Dec	5.0%
All Items	.4(r)	.4	.0	3.1	Jan08 Feb	4.9% 4.8%
All Items Less Food & Engery	.2	.3	.0	2.3		4.07 Bureau of Labor Statistics
	Source: Bureau	of Labor Statis	tics		Source: E	BULEAU OF LADOF STATISTICS

Producer Price Index - Customized Industry Data

An initiationary indicator published by the U.S. Bureau of Labor Statistics to evaluate wholesale price levels in the economy.								
Engineered Wood Mem. (exc. truss) Mfg	Annual07	Jan08	Feb08	Truss Mfg.	Annual	Jan08	Feb08	
Eng. Wood Mem.	93.7(P)	89.1(P)	90.4(P)	Truss Mfg.	111.0(P)	108.8(P)	108.4(P)	
Primary Products	111.1(P)	105.6(P)	107.1(P)	Wood Trusses	107.3(P)	104.7(P)	104.1(P)	
Other	111.0(P)	105.3(P)	107.3(P)	Primary Products	107.3(P)	104.7(P)	104.1(P)	
(P) = preliminary Secondary Products 100.4(P) 98.1(P) 100.4(P)								
		S	ource: Bureau o	of Labor Statistics				

Consumer Confidence Index

The Consumer Confidence Index is a measure of consumer optimism toward current economic conditions. The consumer confidence index was arbitrarily set at 100 in 1985 and is adjusted monthly on the basis of a survey of consumers. The index considers consumer opinion on both current conditions (40%) and future expectations (60%)

June	July	Aug	Sept	Oct	Nov	Dec	Jan08 87.3(r)	Feb	% +/-
103.9	112.6	105.6	99.5	95.2	87.3	90.6	87.3(r)	75.0	-14.1%
			Source		morrocoarchee	ontor ora			

Source: www.consumerresearchcenter.org

FEBRUARY 2008 ISM BUSINESS SURVEY AT A GLANCE

	Series Index	Direction Feb vs Jan	Rate of Change Feb vs Jan
РМІ	48.3	Contracting	From Growing
New Orders	49.1	Contracting	Faster
Production	50.7	Growing	Slower
Employment	46.0	Contracting	Faster
Supplier Deliveries	50.1	Slowing	Slower
Inventories	45.4	Contracting	Faster
Customers' Inventories	49.0	Too Low	Faster
Prices	75.5	Increasing	Slower
Backlog of Orders	45.0	Contracting	Slower
Exports	56.0	Growing	Slower
Imports	47.5	Contracting	From Growing

For an in-depth explanation of this summary, go to https://ism.ws/ISMReport.


Unemployment Rate					
Nov	4.7%				
Dec	5.0%				
Jan08	4.9%				
Feb 4.8%					
Course Duranu of Lakar Chatlada					

Producer Price Index								
	General							
% changes in sel	ected stage-of-proce	ssing price indexes						
		Ex. Food						
Month	Total	& Energy						
Nov	2.6(r)	0.2(r)						
Dec	-0.3(r)	0.2						
Jan08	1.0	0.4						
Feb	0.3	0.5						
	D (1.1. 0)							

Source: Bureau of Labor Statistics

U.S. Prime Rate							
Month	2008	2007	2006				
Nov 1	-	7.50%	8.25%				
Dec 1	-	7.50%	8.25%				
Jan 1	7.25%	8.25%	7.25%				
Feb 1	6.00%	8.25%	7.50%				
Mar 1	6.00%	8.25%	7.50%				

Source: Federal Reserve Board



Looking for more information?

It's only a click away! Visit the SBC web site to: Learn more about and request information from *SBC* Advertisers • Read the latest in Industry News • Visit the SBC article archives • Place an online classified ad • and much more!

www.sbcmag.info

Industrial Production Index

The industrial production (IP) index measures the change in output in U.S. manufacturing, mining, and electric and gas utilities. Output refers to the physical quantity of items produced, unlike sales value which combines quantity and price. The index covers the production of goods and power for domestic sales in the United States and for export. It excludes production in the agriculture, construction. transportation, communication, trade, finance, and service industries povernment output, and imports. The IP index is developed by weighting each component according to its relative importance in the base period. The information for weights is obtained from the value added measures of production in the economic censuses of manufacturer and minerals , ndustries, and from value added information for the utility industries in Internal Revenue Service statistics of income data. The weights are updated at five-year intervals to coincide with the economic cens

The current index base year is 1992. (r=revised)

	Nov	Dec	Jan08	Feb
Industrial Production Total Index (% change)	0.4	0.2(r)	0.1	-0.5
Capacity Utilization Total Industry (%)	81.5	81.6(r)	81.5	80.9

Source: Federal Reserve Board

CM News STOCK BUILDING SUPPLY OPENS NEW LOCATION IN VIRGINIA

Stock Building Supply, the industry's second largest pro dealer, recently opened a new location in Yorktown, VA. The 10,500-square-foot facility will serve commercial contractors with hollow metal frames and doors, wood doors and commercial hardware. Staffing will include an architectural hardware consultant and a certified fire door inspector. The Yorktown location, which opened on March 3, will be the 299th U.S. branch for Raleigh, N.C.-based Stock.

"I look forward to introducing Stock Building Supply into the Tidewater area and enhancing our relationships with builders and contractors in this market," Jim Herrmann, general manager for Stock, said in a written release.

Stock's most recent financial figures, released by parent company Wolseley on Jan. 21, showed a loss of \$49.3 million for the five-month period ending on Dec. 31, 2007. Sales for fiscal 2007 were reported at \$4.6 billion. [Source: www. homechannelnews.com, 3/4/08]

PROBUILD ACQUIRES NORTHEAST PANEL & TRUSS AND COLLINS TRUSS SYSTEMS, INC.

Denver-ProBuild Holdings, the nation's largest supplier of building materials to professional contractors, recently announced it has purchased the assets of Northeast Panel & Truss, LLC and Collins Truss Systems, Inc., manufacturers of roof and floor trusses and wall panels. Terms of the sale have not been disclosed.

Kingston, NY-based Northeast Truss is a full service manufacturer of truss and wall panels. Founded in 2000, the company has built a successful distribution network into the Hudson Valley, a market ProBuild currently serves from 10 locations.

"This acquisition allows ProBuild to extend our truss capabilities to national and regional builders in our Hudson Valley markets," explained Buddy Ables, president of ProBuild's East region. "We're committed to maintaining the high standards of service established by the Northeast Truss team." Ables added, "An important part of this opportunity is the retention of the key leadership of Tom Christensen and Robert Namias".

"Our people are looking forward to becoming an important extension of the Hudson Valley ProBuild team, an organization that will provide our employees with long-term growth opportunities," said Ed Collins, owner of Northeast Panel & Truss and Collins Truss Systems.

Northeast Panel & Truss was founded in 2000 by Edward Collins. One year later, daughter Sandra Collins joined in the business. Neither intends to remain with the company after the sale. Throughout Northeast Truss's existence Ed and Sandra Collins excelled in supplying components and engineered wood products to professional builders, remodelers and contractors in the Hudson Valley region. [Source: denver.dbusinessnews.com, 3/5/08]

> Visit www.sbcmag.info for additional industry news!

Housing Market Index 2007-08 (HMI)

The HMI is a weighted, seasonally adjusted statistic derived from ratings for present single family sales, single family sales in the next 6 months and buyers traffic. The first two components are measured on a scale of "good" "fair," and "poor," and the last one is measured on a scale of "high," "average" and "low." A rating of 50 indicates that the number of positive or good responses received from the builders is about the same as the number of negative or poor responses. Ratings higher than 50 indicate more positive or good responses.

Apr	May	June	July	Aug	Sept	Oct	Nov	Dec	Jan08
33	30	28	24	22	20	19	19	18	19
				Source: National Association of Home Builders					



Housing Starts

February housing starts decreased 0.6% to 1.065 million (SAAR). The decrease in total starts was muted by the strength in multi-family housing, which was up 14%, while single family activity fell 6.7% to 0.707 million (SAAR). Permits continue to slide, down 7.8% to 0.978 million (SAAR), the slowest pace in almost two decades.

U.S. Housing Starts Millions - Seasonally Adjusted Annual Rate (SAAR)									
U.S. Totals	Feb	Jan (rev.)	% Change						
Starts	1.065	1.071	-0.6%						
Permits	0.978	1.061	-7.8%						
Single Family									
Starts	0.707	0.758	-6.7%						
Permits	0.639	0.681	-6.2%						
Multi Family									
Starts	0.358	0.313	14.4%						
Permits	0.339	0.380	-10.8%						
Starts and Permits By Region:									
😐 Starts	0.102	0.141	-27.7%						
Permits	0.103	0.129	-20.2%						
Starts	0.159	0.159	0.0%						
Permits	0.142	0.182	-22.0%						
Starts	0.555	0.534	3.9%						
Permits	0.503	0.544	-7.5%						
Starts	0.249	0.237	5.1%						
Permits	0.230	0.206	11.7%						

Analysis & Outlook: Year over year, single family starts are down 40%, while permits are down 42%. Single-family activity is at its lowest point since 1991. Inventories are at 10+ months and growing as foreclosures continue to increase. As the housing correction continues, we hear more about the possibility of a recession, or that one has already started. The key to the U.S. economy is consumer spending because it makes up 65-70% of our GDP. Anything that impacts what is spent on consumption or investment can and will impact the economy. Things like the subprime mess are now spreading to other parts of the financial sector-note the recent Bear Stearns and Carlyle Group implosions. We are seeing a classic "credit crunch," where lenders will not lend unless there is very little risk involved. The Fed lowered the Fed funds rate 75 basis points on March 19, which will help some, but it doesn't address the "credit risk aversion problem" that permeates the market today. As noted by Mark Zandi (Dismal Scientist, 3/11), "until the mortgage markets and financial markets stabilize, the economy will struggle." He also noted that we will need further movement by Congress and the Bush Administration to deal with the worsening foreclosure problem and bring some semblance of "confidence" to the credit markets. I would agree, but I'm not sure how they will do that without a massive transfer of risk/liability from the private sector to the federal government. For housing to return to normal, we need the financial and credit markets to settle down-that will help to ease the foreclosure problem which is needed to bring inventories into a better balance. Better balance will help mitigate the fall in home prices, and that also mitigates the foreclosure problem. In my opinion, the financial/credit markets won't settle down until the federal government (the Bush Administration) takes the lead and addresses the problem in a forthright and decisive manner. I believe they will take more decisive action in the future (the tax rebates won't even pay for the added cost of gasoline according to Dr. Zandi); they are the ones in the best position to do this. SBC

This housing starts report is provided to SBC on a monthly basis by SBC Economic Environment columnist AI Schule Visit www.sbcmag.info for more economic news.



TRI-COUNTY TRUSS-LONGVIEW

OUTSIDE SALES – PORTLAND, OR TERRITORY Exp truss sales professional wanted to develop new business in Portland area. Top candidate: familiar w/ truss design; basic PC skills; reads blueprints & building calculations; able to "cold call"; detail oriented; strong planning & organizational skills; strong problem-solving & negotiation skills; able to handle multiple tasks & tight deadlines in a fast-paced environment. Regular local travel by car (valid DL, reliable vehicle/ appropriate insurance req), mileage paid. Competitive salary & benefits pkg. Email resume to tctlresumes@tricountrytrusslongview. com. No phone calls. EOE.

TRUSS DESIGNER

Experienced Truss Designer for Tallahassee area. Great Benefits, Great Pay, Vacation, Holidays. Please send Resume to Teresa.Dreher@ Hopelumber.com.

YOUR AD HERE

Email mcaldwell@sbcmag.info for pricing.

Chapter Corner

Continued from page 75

could gather an accurate regional economic outlook to use as a backdrop for business planning. Indeed, the attendees commended Dr. Fuller on his excellent presentation and an afternoon well spent.

Also on the agenda, the members reviewed the chapter's plans for providing educational presentations and copies of BCSI for the Maryland Building Officials Association (MBOA) and the Virginia Building and Code Officials Association (VBCOA). Seminars were being scheduled and several chapter members had committed to delivering the presentations. With assistance from WTCA staff, the chapter was also researching the best ways to become included in the information dissemination processes of MBOA and VBCOA so that we can continually forward important educational and technical information from our industry to the building officials in their jurisdictions. More information and details on the educational presentations would be determined by the chapter's next meeting on April 9.

WTCA-Arizona

The Arizona Chapter was pleased to sponsor two educational events for the Structural Engineers Association of Arizona (SEAoA) in January. Held in Tucson and Phoenix, the lunch and dinner meetings, respectively, drew many engineers from across the state. Featuring Kirk Grundahl, PE. of WTCA staff, the focus of the presentations was "Current Issues with Structural Building Components (SBC)" and they included: ICC code development, ANSI/TPI 1 Chapter 2 Design Responsibilities, Structural Building Components Research Institute (SBCRI) testing facility and system testing, and an open discussion of SBC-related applications, design and/or code issues.

At the brief chapter meeting following the second presentation, the members quickly addressed any outstanding chapter business. The chapter board will investigate the options for doing a mailing to building designers, to offer educational information, publications and an SBC subscription. It was also agreed that the chapter elections would be moved to the next meeting on April 16.

WTCA-Indiana

The Indiana Chapter kicked off the new year with a great chapter meeting in January. Held at Timberland Components in Brazil, IL, which focuses on custom-built wall panels and roof trusses, the members were treated to a tour of the facility after the meeting. Topping the agenda at the meeting was the chapter's action plans involving the WTCA JOBSITE PACKAGE. In December, a sample JOBSITE PACKAGE was mailed to all component manufacturers in Indiana and the chapter continued to work with WTCA to create an informational sheet for framers. The objective of this flyer is to more effectively communicate the value of the JOBSITE PACKAGE and encourage framers to review the contents and follow its recommendations. Once all comments have been received from the chapter meeting, a final draft will be prepared; the flyer will be made available to all WTCA members.

The Indiana Chapter is also making name for itself when it comes to marketplace education. Members discussed the groups that the chapter is pursuing to offer presentations and/or truss plant tours, and they were encouraged to suggest additional groups that they would like to contact. The chapter's education committee is planning a large event for building officials and the fire service in Indianapolis on July 17 to coincide with the chapter's summer quarterly meeting. Details for this event will be discussed at the next chapter's next meeting on April 17.

WTCA Ohio Chapter Association

This winter, the Ohio Chapter continued providing educational information to the marketplace by fulfilling requests from building inspectors and fire officials from several jurisdictions across the state for copies of BCSI and the Carbeck CD. The chapter also sponsored a presentation and booth at the Northwest Ohio Building Officials Association 18th Annual Joint Conference on February 10-12 in Toledo. Though turnout was lower than usual at the conference, feedback on the seminar, "Introduction to the Structural Building Components Industry: A Metal Plate Connected Wood Truss Inspection Checklist," taught by Stan Koehlinger, P.E., remained strong. In addition to the general information on structural building components, the building officials appreciated learning more about bracing. Many good questions were asked at the seminar and the attendees were reminded that the chapter is available to deliver additional presentations for contractors and building inspectors when needed. The chapter expects to return to the conference again next year when it is held in Cleveland.

For more information, about WTCA Chapters, contact Anna L. Stamm (608/310-6719 or astamm@qualtim.com) or Danielle Bothun (608/310-6735 or dbothun@qualtim.com). Contributions to Chapter Corner, including pictures, are encouraged. Submissions may be edited for grammar, length and clarity. **SBC**







 Automated, upgradeable machinery at an entrylevel price

sensible

When you invest in machinery you require a return on your investment. Weinmann automated production solutions from Stiles Machinery deliver on that return with the promise of a sensible investment. In today's market, automated solutions are providing panel and truss manufacturers the ability to remain competitive with the flexibility to grow as their business requires. Stiles and Weinmann offer the proven machinery design and implementation experience you expect from the leaders – a partnership that will quickly impact your bottom line and return on investment. Learn more about how to employ the promise of sensible automation.

For more information, contact Michael Miller, Director of Building Automation, at 616.698.7500 or mmiller@stilesmachinery.com.



- Total Production Solutions™ Advanced Equipment Intelligent Integration Experienced Consulting
- Unrivaled Services
- www.stilesmachinery.com



WBS 120-High Speed Linear Sawing Machine

- Engineered for the complete range of cutting and marking required by today's truss and panel manufacturer.
- Ability to handle material in excess of 40'





Advertiser Index

Sold Program Advertiser 🛿 Silver Program Advertiser 🛭 🕸 Bronze Program Advertiser

For more information on SBC advertisers, visit the "Our Advertisers" section of www.sbcmag.info.

A-NU-PROSPECT S Page: 55 Joe Wilhelm • 800/615-5122 (519/349-2202) • 519/349-2342 fax Email: joewilhelm@guadro.net • Website: www.trusstrailer.com

Building Component Manufacturers Conference (BCMC) S Page: 19 Peggy Pichette • 608/310-6723 • 608/274-3329 fax Email: ppichette@qualtim.com • Website: www.bcmcshow.com

Clark Industries, Inc. Pages: 49, 75 Sales • 800/743-9727 • 417/235-8262 fax Email: sales@clark-ind.com • Website: www.clark-ind.com

Commercial Machinery Fabricators, Inc.
Page: 47 Edward G. Joseph • 800/662-2857 • 517/323-8939 fax Email: ed@cmfstealth.com • Website: www.cmfstealth.com

Eagle Metal Products S Page: 39 Baird Quisenberry • 800/521-3245 • 972/888-9966 fax Email: info@eaglemetal.com • Website: www.eaglemetal.com

Finnforest USA Page: 23 Jim Gilleran or Jack Palacio • 800/622-5850 • 586/296-8773 fax Website: www.finnforestus.com

HOLTEC Corporation S Page: 4 Sam Rashid • 800/346-5832 • 813/752-8042 fax Email: info@holtecusa.com • Website: www.holtecusa.com

Hundegger USA L.C. S Page: 31 Steve Shrader or Kip Apostol • 435/654-3028 • 435/654-3047 fax Email: info@hundeggerusa.com • Website: www.hundeggerusa.com

ITW Building Components Group -Alpine Engineered Products Pages: 42-43 800/735-8055 • 954/979-9680 fax Email: marketing@alpeng.com • Website: www.alpeng.com

ITW Building Components Group -Intelligent Building Systems 😵 Page: 83 Ken Kirsch • 662/342-3434 • 662/342-3435 fax Email: kenkirsch@intelbuildsys.com • Website: www.intelbuildsys.com

ITW Building Components Group -Truswal Systems 😵 Page: 42 Ken Kuehn • 800/521-9790 • 817/652-3079 fax Email: KenKuehn@truswal.com • Website: www.truswal.com

JR Herring Enterprises ⁽³⁾ Page: 13 John Herring • 561/784-7979 • 561/784-7959 fax Email: jherring@jrherringenterprises.com • Website: www.phoenixenergy.net

Klaisler Manufacturing Corp. S Page: 23 Sean Hubbard • 877/357-3898 • 317/357-3921 fax Email: info@klaisler.com • Website: www.klaisler.com

The Koskovich Company 😒 Page: 41 Jim Baker • 507-286-9209 • 507-285-1730 fax Email: JimB@omnisaw.com • Website: www.KoskovichCompany.com

Lakeside Trailer Manufacturing, Inc. Page: 28 Lee Kinsman • 573/736-2966 • 573/736-5515 fax Email: lee@rollerbed.com • Website: www.rollerbed.com

MiTek Industries, Inc. Pages: 2-3, 15 Michael Klein • 800/325-8075 • 314/434-5343 fax Email: mklein@mii.com • Website: www.mii.com

Monet DeSauw Inc. S Page: back cover 877/642-4900 • Email: desauw@socket.net • Website: www.desauw.com

MSR Lumber Producers Council S Page: 17 Kathy James, Business Manager • 888/848-5339 • 888/212-5110 fax Email: msrlpc@msrlumber.org • Website: www.msrlumber.org

Nuconsteel Pages: 24-25 940/383-0593 • 940/383-7930 fax Email: chanson@nuconsteel.com • Website: www.nuconsteel.com

Open Joist 2000 Inc. (Distribution) Page: 29 Mike Beauchamp • 800/263-7265 • 514/990-0078 fax Email: mike@openjoist2000.com • Website: www.openjoist2000.com

PANELS PLUS 😵 Page: 50 Roger Paul • Toll Free 866/726-7587 (PANPLUS) • 507/373-7110 fax Email: sales@panplus.com • Website: www.panplus.com

Pennsylvania Lumbermens Mutual Insurance Co. Page: 51

Jerry Healy • 800/752-1895 • 215/625-9097 fax Email: jhealy@plmins.com • Website: www.plmins.com

Pratt Industries, Inc. S Page: 33 Pratap Lingam • 727/584-1414 • 727/584-2323 fax Email: pratap@prattinc.com • Website: www.prattinc.com

Princeton Delivery Systems Inc. Page: 11 Butch Hunter, Marketing Manager • 800/331-5851 • 614/834-5075 fax Email: b.hunter@piggy-back.com • Website: www.piggy-back.com

Qualtim, Inc. S Page: 40 Peggy Pichette • 608/310-6723 • 608/271-7006 fax Email: ppichette@qualtim.com • Website: www.qualtim.com

Simpson Strong-Tie Company, Inc. 😵 Page: 81 Mike Bugbee • 925/560-9060 • 925/833-1496 fax Email: mbugbee@strongtie.com • Website: www.strongtie.com

SL-Laser Systems LP ② Page: 52 John Ridgway • 704/561-9990 • 704/561-9994 fax Email: jridgway@sl-laser.com • Website: www.sl-laser.com

Southern Pine Council S Page: 53 Catherine M. Kaake, P.E. • 504/443-4464 • 504/443-6612 fax Email: info@southernpine.com • Website: www.southernpine.com

Stiles/Homag Canada/Weinmann 😵 Page: 79 Michael Miller • 616/698-7500 ext. 232 • 616/698-9411 fax Email: mmiller@stilesmachinery.com • Website: www.stilesmachinery.com

Viking Inc 😒 Page: 9 Mark Stevens • 763-586-1212 • 763/571-7379 fax Email: marks@vikingeng.com • Website: www.vikingeng.com

Wasserman & Associates, Inc.
Page: 29 Rod Wasserman • 402/438-2161 • 800/382-0329 • 402/438-2524 fax Email: rodwass@aol.com • Website: www.wasserman-associates.com

Wood Truss Systems, Inc. **O** Page: 33 Jay Halteman • 888/288-9874 • 765/288-9991 fax Email: sales@woodtrusssystems.com • Website: www.woodtrusssystems.com

WTCA - Representing the Structural Building Components Industry Pages: 35, 73 608/274-4849 • 608/274-3329 fax Email: wtca@sbcindustry.com · Website: www.sbcindustry.com





There was much to be discovered at Simpson Strong-Tie's BCMC booth this year with several new and expanded products for the Component Industry. Visitors to the booth saw first hand how these products offer new possibilities for building faster, safer or more cost effectively.

"The BCMC Show is a highlight for us every year," said Tawn Simons, National Manager for the Engineered Wood Industry at Simpson Strong-Tie. "It's the perfect opportunity to showcase our new products and applications for the coming year, giving attendees a sneak preview of what's ahead. In addition we also enjoy networking with our valued customers and industry leaders at the Show and this year was no different. Even with the slowed building economy, the quality of attendees made the Show a big success. We already look forward to next year's BCMC in Denver!"

A few of the products Simpson Strong-Tie showcased at BCMC were:

Quik Drive[®] Systems for Girder Attachments Live demonstrations allowed BCMC attendees to experience how fast, easy and safe it is to use Quik Drive Auto-Feed Systems for attaching 2-ply and 3-ply girders. The holding power of Quik Drive screws—a stronger, safer alternative to collated nails-can improve the strength and quality of the girder.

THJU Hip/Jack Hanger

Simpson-Strong-Tie's new U-shaped hip/jack hanger offers the most flexibility and ease of installation without sacrificing performance. Available in two standard sizes and in a range of intermediate widths, THJU series hangers can accommodate hip skews up to 65 degrees and various single- and two-ply hip/jack combinations.



Simpson Strong-Tie Showcases New Possibilities at BCMC

Steel Strong-Wall® Shearwalls

Simpson's booth reached new heights this year thanks in part to its new Steel Strong-Wall shearwalls for two-story stacked and balloon framing applications.

If you missed BCMC or would like more information about Simpson Strong-Tie products, visit www.strongtie.com.

Thank You!

Simpson would like to thank Stark Truss, Contract Building Components and Contract Framing for helping make the Simpson Strong-Tie booth, and the show, so successful!



For reader service, go to www.sbcmag.info/simpson.htm





Snow Removal

This winter has dumped record-breaking amounts of snow in some parts of the U.S., with loads threatening the structural integrity of some buildings. Clearing the snow off the roof is a necessary measure to ensure the structure doesn't become damaged under the enormous snow load. WTCA member Jason Groft of R&R Components in York, PA snapped this shot of a seemingly brave man precariously clearing the snow from a roof at a jobsite. We think the cold might have gotten to his head!



Saw Blade Storage

Another member, Bill Arnott of McGinnis Saw Service in Dewey, AZ, went to a customer's component shop to pick up these saw blades to be serviced. It appears that someone tossed the blades onto a pallet and then lumber was piled on top (to keep the blades well protected of course!). McGinnis said, "This is not how you store your spare blades for a change over." SBC



Great companies focus on growth. They see possibilities. They create success.

Great companies find business partners that understand their needs. Intelligent Building Systems offers structural framing software and equipment that intuitively produce wall panels. You can depend on IBS to increase your profitability by offering options that complement your existing product line.

Call for your free copy of the Wall Panel Equipment Guide, including details on our new Single Tool Nailing Bridge.



Intelligent Building Systems 866-204-8046 www.intelbuildsys.com

Call us.

Build Something More. Build Something Great.

Together, let's build something more.

Let's build something great.

"The Safest, Easiest, Fastest & Most Precise Way to Cut Floor Webs!"





"We purchased our FWA 500 to handle a significant increase in our floor truss line and this saw has been just what we needed. It has

fantastic work load capacity and Monet always produces well-built, low-maintenance saws."

FWA-500

-Wayne Beebe Oregon Truss & Dominion Truss Companies

www.Desauw.com

MONET DESAUW INC. 3100 DOGWOOD DRIVE * FULTON, MO 65251 * (877) 642-4900

The only computerized, fivebladed saw on the market with a complete manual backup system

esav



"A great product backed up with unbelievable service." -Al Cannon

Acadiana Building Components, LLC